

Courses in Physics

## Thermodynamics & Statistical Physics

for Material Science & Quantum Gases

Ph.W. Courteille Universidade de São Paulo Instituto de Física de São Carlos 26/05/2025 .

•

# Part I Thermodynamics

### Preface

Thermodynamics is the physical theory originally developed to describe the connection between temperature, energy, and heat. Nowadays, it is however better defined by the efforts to identify features in the behavior of large systems, i.e. systems composed of a large number of particles, that can be formulated as rules and laws. The emergence of such rules in completely disordered systems can often be astonishing, and will only be put on firm grounds by the theory of statistical physics presented in part II of the script.

In chapter 1 we set the basis for a phenomenological approach to thermodynamics, emphasizing the central role of the concept of equilibrium. In Chp. 2 we apply these notions to physical, albeit often idealized, fluid and solid systems.

The script was developed for the course *Physical Chemistry and Thermodynamics* o Solids (SFI5769) offered by the Institute of Physics of São Carlos (IFSC) of the University of São Paulo (USP).

The course is intended for masters and PhD students in physics. The script is a preliminary version continually being subject to corrections and modifications. Error notifications and suggestions for improvement are always welcome. The script incorporates exercises the solutions of which can be obtained from the author.

Information and announcements regarding the course will be published on the website:

http://www.ifsc.usp.br/ strontium/ - > Teaching - > Semester

The student's assessment will be based on written tests and a seminar on a special topic chosen by the student. In the seminar the student will present the chosen topic in 15 minutes. He will also deliver a 4-page scientific paper in digital form. Possible topics are:

- The Bose-Einstein condensation,
- Ultracold Fermi-gases,
- Dicke phase transitions,
- The Ising model,
- Heat engines,
- Non-equilibrium thermodynamics,
- Brownian motion,
- The Debye model,
- The electron gas model.

The following literature is recommended for preparation and further reading:

Ph.W. Courteille, script on Classical Mechanics: Dynamics of Point Masses and Rigid Bodies, Vibrations and Waves, Gravity (2025)

Ph.W. Courteille, script on *Electrodynamics: Electricity, Magnetism, and Radiation* (2025)

- Ph.W. Courteille, script on Thermodynamics & Statistical Physics: applied to Gases and Solids (2025)
- Ph.W. Courteille, script on Quantum Mechanics applied to Atoms and Light (2025)
- Ph.W. Courteille, script on Optical Spectroscopy: A practical course (2020)
- R.T. DeHoff, *Thermodynamics in Material Science*, Boca Raton: CRC/Taylor Francis (1985)
- H.B. Callen, Thermodynamics, New York: Wiley (2006)
- C. Kittel, Introduction to Solid State Physics, ed. Hoboken, New York: Wiley (2005)
- A.R. West, Basic Solid State Chemistry, Chichester: Wiley (2006)
- D. Mc Quarry, Statistical Thermodynamics, New York: Harper & Row (1973)

Philippe W. Courteille, São Carlos, March 2025

### Content

Ι	Th	nermo	odynamics	<b>5</b>
1	Fou	ndatio	ons and mathematical formalism	1
	1.1	Phene	omenological thermodynamics at equilibrium	1
		1.1.1	Temperature	3
		1.1.2	Kinetic theory and microscopic interpretation of temperature .	5
		1.1.3	Heat and work	8
		1.1.4	Exercises	13
	1.2	Canor	nical formulation of thermodynamics	18
		1.2.1	Tackling thermodynamic systems	19
		1.2.2	The laws of thermodynamics	22
		1.2.3	Thermodynamic potentials	26
		1.2.4	Strategy for deriving thermodynamic relations	31
		1.2.5	Ideal gases	34
		1.2.6	Cyclic processes	40
		1.2.7	Real gases, liquids and solids	43
		1.2.8	Exercises	47
	1.3	Thern	nodynamic equilibrium	57
		1.3.1	Conditions for equilibrium	58
		1.3.2	Entropy maximization in two-phase systems, chemical potential	60
		1.3.3	Exercises	61
	1.4	Thern	nodynamic ensembles	61
		1.4.1	Coupling of thermodynamic ensembles to reservoirs	62
		1.4.2	Thermodynamic potentials associated to specific ensembles	64
		1.4.3	Exercises	64
	1.5	Furthe	er reading	65
<b>2</b>	The	ermody	ynamics applied to fluids and solids	67
-	2.1		heterogeneous systems	67
	2.1	2.1.1	Unary phase diagrams in <i>PT</i> -space	67
		2.1.1 2.1.2	The Clausius-Clapeyron equation, latent heat	71
		2.1.2 2.1.3	Vacuum technology	75
		2.1.4	Exercises	78
	2.2		component, homogeneous, non-reacting systems	80
	2.2	2.2.1	The Gibbs-Duhem equation	80
		2.2.2	Partial molal properties	81
		2.2.2 2.2.3	Chemical potential in solutions	86
		2.2.3 2.2.4	Models of real solutions	90
		2.2.4 2.2.5	Osmotic pressure	91
		2.2.0 2.2.6	Exercises	93
	2.3		component, heterogeneous, non-reacting systems	94
	2.0	TAT (1101-	component, neurogeneous, non reacting systems	01

### CONTENT

		2.3.1	Equilibrium conditions	94
		2.3.2	Structure of phase diagrams	96
		2.3.3	Exercises	
	2.4	Contin	nuous, non-uniform systems exposed to external forces	97
		2.4.1	Thermodynamic densities	
		2.4.2	Equilibrium conditions	
		2.4.3	Exercises	103
	2.5	React	ing systems	103
		2.5.1	Univariant chemical reactions in the gas phase	104
		2.5.2	Multi-variant chemical reactions in the gas phase	106
		2.5.3	Exercises	109
	2.6	Classi	fication of thermodynamic phase transitions	109
		2.6.1	Solid-liquid-vapor.	
		2.6.2	Bose-Einstein condensation	
	2.7	Mater	ials	11(
		2.7.1	Electrons in solids	11(
		2.7.2	Plasmas	112
		2.7.3	Exercises	114
	2.8	Furth	er reading	114
3			es to 'Thermodynamics'	115
	3.1		tables	
		3.1.1	Material data	
		$3.1.1 \\ 3.1.2$	Vacuum technology	
		0		
тт	St	3.1.2	Vacuum technology	115
11	St	3.1.2		
11 4		3.1.2	Vacuum technology	115
		3.1.2 tatist	Vacuum technology	118 119 123
	Stat	3.1.2 tatist	Vacuum technology	118 119 123
	Stat	3.1.2 tatist	Vacuum technology	118 119 123 123 123
	Stat	3.1.2 tatist tistical Micro 4.1.1	Vacuum technology	118 119 123 123 123 123 123
	Stat	3.1.2 tatisti tistical Micro 4.1.1 4.1.2	Vacuum technology	<b>119</b> <b>119</b> <b>123</b> <b>123</b> <b>125</b> <b>125</b> <b>125</b> <b>125</b> <b>125</b> <b>125</b> <b>125</b> <b>125</b> <b>125</b> <b>125</b> <b>125</b> <b>125</b> <b>126</b>
	Stat	3.1.2 tatist: tistical Micro 4.1.1 4.1.2 4.1.3	Vacuum technology	118 119 123 123 123 123 125 125 125 125 125 125
	Stat	3.1.2 tatist tistical Micro 4.1.1 4.1.2 4.1.3 4.1.4	Vacuum technology	<b>119</b> <b>119</b> <b>123</b> <b>125</b> <b>125</b> <b>125</b> <b>125</b> <b>127</b> <b>127</b> <b>128</b> <b>128</b> <b>128</b> <b>128</b> <b>129</b> <b>129</b> <b>129</b> <b>129</b> <b>129</b> <b>129</b> <b>129</b> <b>129</b> <b>129</b> <b>129</b> <b>129</b> <b>129</b> <b>129</b> <b>129</b> <b>129</b> <b>129</b> <b>129</b> <b>129</b> <b>129</b> <b>129</b> <b>129</b> <b>129</b> <b>129</b> <b>129</b> <b>129</b> <b>129</b> <b>129</b> <b>129</b> <b>129</b> <b>129</b> <b>129</b> <b>129</b> <b>129</b> <b>129</b> <b>129</b> <b>129</b> <b>129</b> <b>129</b> <b>129</b> <b>129</b> <b>129</b> <b>129</b> <b>129</b> <b>129</b> <b>129</b> <b>129</b> <b>129</b> <b>129</b> <b>129</b> <b>129</b> <b>129</b> <b>129</b> <b>129</b> <b>129</b> <b>129</b> <b>129</b> <b>129</b> <b>129</b> <b>129</b> <b>129</b> <b>129</b> <b>129</b> <b>129</b> <b>129</b> <b>129</b> <b>129</b> <b>129</b> <b>129</b> <b>129</b> <b>129</b> <b>129</b> <b>129</b> <b>129</b> <b>129</b> <b>129</b> <b>129</b> <b>129</b> <b>129</b> <b>129</b> <b>129</b> <b>129</b> <b>129</b> <b>129</b> <b>129</b> <b>129</b> <b>129</b> <b>129</b> <b>129</b> <b>129</b> <b>129</b> <b>129</b> <b>129</b> <b>129</b> <b>129</b> <b>129</b> <b>129</b> <b>129</b> <b>129</b> <b>129</b> <b>129</b> <b>129</b> <b>129</b> <b>129</b> <b>129</b> <b>129</b> <b>129</b> <b>129</b> <b>129</b> <b>129</b> <b>129</b> <b>129</b> <b>129</b> <b>129</b> <b>129</b> <b>129</b> <b>129</b> <b>129</b> <b>129</b> <b>129</b> <b>129</b> <b>129</b> <b>129</b> <b>129</b> <b>129</b> <b>129</b> <b>129</b> <b>129</b> <b>129</b> <b>129</b> <b>129</b> <b>129</b> <b>129</b> <b>129</b> <b>129</b> <b>129</b> <b>129</b> <b>129</b> <b>129</b> <b>129</b> <b>129</b> <b>129</b> <b>129</b> <b>129</b> <b>129</b> <b>129</b> <b>129</b> <b>129</b> <b>129</b> <b>129</b> <b>129</b> <b>129</b> <b>129</b> <b>129</b> <b>129</b> <b>129</b> <b>129</b> <b>129</b> <b>129</b> <b>129</b> <b>129</b> <b>129</b> <b>129</b> <b>129</b> <b>129</b> <b>129</b> <b>129</b> <b>129</b> <b>129</b> <b>129</b> <b>129</b> <b>129</b> <b>129</b> <b>129</b> <b>129</b> <b>129</b> <b>129</b> <b>129</b> <b>129</b> <b>129</b> <b>129</b> <b>129</b> <b>129</b> <b>129</b> <b>129</b> <b>129</b> <b>129</b> <b>129</b> <b>129</b> <b>129</b> <b>129</b> <b>129</b> <b>129</b> <b>129</b> <b>129</b> <b>129</b> <b>129</b> <b>129</b> <b>129</b> <b>129</b> <b>129</b> <b>129</b> <b>129</b> <b>129</b> <b>129</b> <b>129</b> <b>129</b> <b>129</b> <b>129</b> <b>129</b> <b>129</b> <b>129</b> <b>129</b> <b>129</b> <b>129</b> <b>129</b> <b>129</b> <b>129</b> <b>129</b> <b>129</b> <b>129</b> <b>129</b> <b>129</b> <b>129</b> <b>129</b> <b>129</b> <b>129</b> <b>129</b> <b>129</b> <b>129</b> <b>129</b> <b>129</b> <b>129</b> <b>129</b> <b>129</b> <b>129</b> <b>129</b> <b>129</b> <b>129</b> <b>129</b> <b>129</b> <b>129</b> <b>129</b> <b>129</b> <b>129</b> <b>129</b> <b>129</b> <b>129</b> <b>129</b> <b>129</b> <b>129</b> <b>129</b> <b>129</b> <b>129</b> <b>129</b> <b>129</b> <b>129</b> <b>129</b> <b>129</b> <b>129</b> <b>129</b> <b>129</b> <b>129</b> <b>129</b> <b>129</b> <b>129</b> <b>129</b> <b>129</b> <b>129</b> <b>129</b> <b>129</b> <b>129</b> <b>129</b> <b>129</b> <b>129</b> <b>129</b> <b>129</b> <b>129</b> <b>129</b> <b>129</b> <b>129</b> <b>129</b> <b>129</b> <b>129</b> <b>129</b> <b>129</b> <b>129</b> <b>129</b> <b>129</b> <b>129</b> <b>129</b> <b>129</b> <b>129</b> <b>129</b> <b>129</b> <b>129</b> <b>129</b> <b>129</b> <b>129</b> <b>129</b> <b>129</b> <b>129</b> <b>129</b> <b>129</b> <b>129</b> <b>129</b> <b>129</b> <b>129</b> <b>129</b> <b>129</b> <b>129</b> <b>129</b> <b>129</b> <b>129</b> <b>129</b> <b>129</b> <b>129</b> <b>129</b> <b>119119</b> <b>119119</b> <b>119</b> <b>119119</b> <b>119119</b> <b>119</b> <b>119</b>
	Stat	3.1.2 tatist tistical Micro 4.1.1 4.1.2 4.1.3 4.1.4 4.1.5	Vacuum technology	<b>119</b> <b>123</b> <b>123</b> <b>123</b> <b>123</b> <b>125</b> <b>125</b> <b>127</b> <b>127</b> <b>128</b> <b>128</b> <b>128</b> <b>128</b> <b>128</b> <b>129</b> <b>129</b> <b>129</b> <b>129</b> <b>129</b> <b>129</b> <b>129</b> <b>129</b> <b>129</b> <b>129</b> <b>129</b> <b>129</b> <b>129</b> <b>129</b> <b>129</b> <b>129</b> <b>129</b> <b>129</b> <b>129</b> <b>129</b> <b>129</b> <b>129</b> <b>129</b> <b>129</b> <b>129</b> <b>129</b> <b>129</b> <b>129</b> <b>129</b> <b>129</b> <b>129</b> <b>129</b> <b>129</b> <b>129</b> <b>129</b> <b>129</b> <b>129</b> <b>129</b> <b>129</b> <b>129</b> <b>129</b> <b>129</b> <b>129</b> <b>129</b> <b>129</b> <b>129</b> <b>129</b> <b>129</b> <b>129</b> <b>129</b> <b>129</b> <b>129</b> <b>129</b> <b>129</b> <b>129</b> <b>129</b> <b>129</b> <b>129</b> <b>129</b> <b>129</b> <b>129</b> <b>129</b> <b>129</b> <b>129</b> <b>129</b> <b>129</b> <b>129</b> <b>129</b> <b>129</b> <b>129</b> <b>129</b> <b>129</b> <b>129</b> <b>129</b> <b>129</b> <b>129</b> <b>129</b> <b>129</b> <b>129</b> <b>129</b> <b>129</b> <b>129</b> <b>129</b> <b>129</b> <b>129</b> <b>129</b> <b>129</b> <b>129</b> <b>129</b> <b>129</b> <b>129</b> <b>129</b> <b>129</b> <b>129</b> <b>129</b> <b>129</b> <b>129</b> <b>129</b> <b>129</b> <b>129</b> <b>129</b> <b>129</b> <b>129</b> <b>129</b> <b>129</b> <b>129</b> <b>129</b> <b>129</b> <b>129</b> <b>129</b> <b>129</b> <b>129</b> <b>129</b> <b>129</b> <b>129</b> <b>129</b> <b>129</b> <b>129</b> <b>129</b> <b>129</b> <b>129</b> <b>129</b> <b>129</b> <b>129</b> <b>129</b> <b>129</b> <b>129</b> <b>129</b> <b>129</b> <b>129</b> <b>129</b> <b>129</b> <b>129</b> <b>129</b> <b>129</b> <b>129</b> <b>129</b> <b>129</b> <b>129</b> <b>129</b> <b>129</b> <b>129</b> <b>129</b> <b>129</b> <b>129</b> <b>129</b> <b>129</b> <b>129</b> <b>129</b> <b>129</b> <b>129</b> <b>129</b> <b>129</b> <b>129</b> <b>129</b> <b>129</b> <b>129</b> <b>129</b> <b>129</b> <b>129</b> <b>129</b> <b>129</b> <b>129</b> <b>129</b> <b>129</b> <b>129</b> <b>129</b> <b>129</b> <b>129</b> <b>129</b> <b>129</b> <b>129</b> <b>129</b> <b>129</b> <b>129</b> <b>129</b> <b>129</b> <b>129</b> <b>129</b> <b>129</b> <b>129</b> <b>129</b> <b>129</b> <b>129</b> <b>129</b> <b>129</b> <b>129</b> <b>129</b> <b>129</b> <b>129</b> <b>129</b> <b>129</b> <b>129</b> <b>129</b> <b>129</b> <b>129</b> <b>129</b> <b>129</b> <b>129</b> <b>129</b> <b>129</b> <b>129</b> <b>129</b> <b>129</b> <b>129</b> <b>129</b> <b>129</b> <b>129</b> <b>129</b> <b>129</b> <b>129</b> <b>129</b> <b>129</b> <b>129</b> <b>129</b> <b>129</b> <b>129</b> <b>129</b> <b>129</b> <b>129</b> <b>129</b> <b>129</b> <b>129</b> <b>129</b> <b>129</b> <b>129</b> <b>129</b> <b>129</b> <b>129</b> <b>129</b> <b>129</b> <b>129</b> <b>129</b> <b>129</b> <b>129</b> <b>129</b> <b>129</b> <b>129</b> <b>129</b> <b>129</b> <b>129</b> <b>129</b> <b>129</b> <b>129</b> <b>129</b> <b>129</b> <b>129</b> <b>129</b> <b>129</b> <b>129</b> <b>129</b> <b>129</b> <b>129</b> <b>129</b> <b>129</b> <b>129</b> <b>129</b> <b>129</b> <b>129</b> <b>129</b> <b>129</b> <b>129</b> <b>129</b> <b>129</b> <b>129</b> <b>129</b> <b>129</b> <b>129</b> <b>129</b> <b>129</b> <b>129</b> <b>129</b> <b>129</b> <b>129</b> <b>129</b> <b>129</b> <b>129</b> <b>129</b> <b>129</b> <b>129</b> <b>129</b> <b>129</b> <b>129</b> <b>129</b> <b>129</b> <b>129</b> <b>129</b> <b>129</b> <b>129</b> <b>129</b> <b>129</b> <b>129</b> <b>129</b> <b>129</b> <b>129</b> <b>129</b> <b>129</b> <b>129</b> <b>129</b> <b>129</b> <b>129</b> <b>129</b> <b>129</b> <b>129</b> <b>129</b> <b>129</b> <b>129</b> <b>129</b> <b>129</b> <b>129</b> <b>129</b> <b>129</b> <b>129</b> <b>129</b> <b>129</b> <b>129</b> <b>1119</b> <b>119119</b> <b>119</b> <b>119</b> <b>119</b> <b>119</b> <b>119</b> <b>119</b> <b>119</b> <b>119</b>
	Stat	3.1.2 tatist Micro 4.1.1 4.1.2 4.1.3 4.1.4 4.1.5 4.1.6 4.1.7	Vacuum technology	<b>119</b> <b>129</b> <b>129</b> <b>129</b> <b>129</b> <b>129</b> <b>129</b> <b>129</b> <b>129</b> <b>129</b> <b>129</b> <b>129</b> <b>129</b> <b>129</b> <b>129</b> <b>129</b> <b>129</b> <b>129</b> <b>129</b> <b>129</b> <b>129</b> <b>129</b> <b>129</b> <b>129</b> <b>129</b> <b>129</b> <b>129</b> <b>129</b> <b>129</b> <b>129</b> <b>129</b> <b>129</b> <b>129</b> <b>129</b> <b>129</b> <b>129</b> <b>129</b> <b>129</b> <b>129</b> <b>129</b> <b>129</b> <b>129</b> <b>129</b> <b>129</b> <b>129</b> <b>129</b> <b>129</b> <b>129</b> <b>129</b> <b>129</b> <b>129</b> <b>129</b> <b>129</b> <b>129</b> <b>129</b> <b>129</b> <b>129</b> <b>129</b> <b>129</b> <b>129</b> <b>129</b> <b>129</b> <b>129</b> <b>129</b> <b>129</b> <b>129</b> <b>129</b> <b>129</b> <b>129</b> <b>129</b> <b>129</b> <b>129</b> <b>129</b> <b>129</b> <b>129</b> <b>129</b> <b>129</b> <b>129</b> <b>129</b> <b>129</b> <b>129</b> <b>129</b> <b>129</b> <b>129</b> <b>129</b> <b>129</b> <b>129</b> <b>129</b> <b>129</b> <b>129</b> <b>129</b> <b>129</b> <b>129</b> <b>129</b> <b>129</b> <b>129</b> <b>129</b> <b>129</b> <b>129</b> <b>129</b> <b>129</b> <b>129</b> <b>129</b> <b>129</b> <b>129</b> <b>129</b> <b>129</b> <b>129</b> <b>129</b> <b>129</b> <b>129</b> <b>129</b> <b>129</b> <b>129</b> <b>129</b> <b>129</b> <b>129</b> <b>129</b> <b>129</b> <b>129</b> <b>129</b> <b>129</b> <b>129</b> <b>129</b> <b>129</b> <b>129</b> <b>129</b> <b>129</b> <b>129</b> <b>129</b> <b>129</b> <b>129</b> <b>129</b> <b>129</b> <b>129</b> <b>129</b> <b>129</b> <b>129</b> <b>129</b> <b>129</b> <b>129</b> <b>129</b> <b>129</b> <b>129</b> <b>129</b> <b>129</b> <b>129</b> <b>129</b> <b>129</b> <b>129</b> <b>129</b> <b>129</b> <b>129</b> <b>129</b> <b>129</b> <b>129</b> <b>129</b> <b>129</b> <b>129</b> <b>129</b> <b>129</b> <b>129</b> <b>129</b> <b>129</b> <b>129</b> <b>129</b> <b>129</b> <b>129</b> <b>129</b> <b>129</b> <b>129</b> <b>129</b> <b>129</b> <b>129</b> <b>129</b> <b>129</b> <b>129</b> <b>129</b> <b>129</b> <b>129</b> <b>129</b> <b>129</b> <b>129</b> <b>129</b> <b>129</b> <b>129</b> <b>129</b> <b>129</b> <b>129</b> <b>129</b> <b>129</b> <b>129</b> <b>129</b> <b>129</b> <b>129</b> <b>129</b> <b>129</b> <b>129</b> <b>129</b> <b>129</b> <b>129</b> <b>129</b> <b>129</b> <b>129</b> <b>129</b> <b>129</b> <b>129</b> <b>129</b> <b>129</b> <b>129</b> <b>129</b> <b>129</b> <b>129</b> <b>129</b> <b>129</b> <b>129</b> <b>129</b> <b>129</b> <b>129</b> <b>129</b> <b>129</b> <b>129</b> <b>129</b> <b>129</b> <b>129</b> <b>129</b> <b>129</b> <b>129</b> <b>129</b> <b>129</b> <b>129</b> <b>129</b> <b>129</b> <b>129</b> <b>129</b> <b>129</b> <b>129</b> <b>129</b> <b>129</b> <b>129</b> <b>129</b> <b>129</b> <b>129</b> <b>129</b> <b>129</b> <b>129</b> <b>129</b> <b>129</b> <b>129</b> <b>129</b> <b>129</b> <b>129</b> <b>129</b> <b>129</b> <b>129</b> <b>129</b> <b>129</b> <b>129</b> <b>129</b> <b>129</b> <b>129</b> <b>129</b> <b>129</b> <b>129</b> <b>129</b> <b>129</b> <b>129</b> <b>129</b> <b>129</b> <b>129</b> <b>129</b> <b>129</b> <b>129</b> <b>129</b> <b>129</b> <b>129</b> <b>129</b> <b>129</b> <b>129</b> <b>129</b> <b>129</b> <b>129</b> <b>129</b> <b>129</b> <b>129</b> <b>129</b> <b>129</b> <b>129</b> <b>129</b> <b>129</b> <b>129</b> <b>129</b> <b>129</b> <b>129</b> <b>129</b> <b>129</b> <b>129</b> <b>129</b> <b>129</b> <b>129</b> <b>129</b> <b>129</b> <b>129</b> <b>129</b> <b>129</b> <b>129</b> <b>129</b> <b>129</b> <b>129</b> <b>129</b> <b>129</b> <b>129</b> <b>129</b> <b>129</b> <b>129</b> <b>129</b> <b>129</b> <b>129</b> <b>129</b> <b>129</b> <b>129</b> <b>129</b> <b>129</b> <b>129</b> <b>129</b> <b>129</b> <b>129</b> <b>129</b> <b>129</b> <b>129</b> <b>111111</b> <b>11111111111111</b>
	Stat 4.1	3.1.2 tatist Micro 4.1.1 4.1.2 4.1.3 4.1.4 4.1.5 4.1.6 4.1.7	Vacuum technology	<b>119</b> <b>129</b> <b>129</b> <b>129</b> <b>129</b> <b>129</b> <b>129</b> <b>129</b> <b>129</b> <b>129</b> <b>129</b> <b>129</b> <b>129</b> <b>129</b> <b>129</b> <b>129</b> <b>129</b> <b>129</b> <b>129</b> <b>129</b> <b>129</b> <b>129</b> <b>129</b> <b>129</b> <b>129</b> <b>129</b> <b>129</b> <b>129</b> <b>129</b> <b>129</b> <b>129</b> <b>129</b> <b>129</b> <b>129</b> <b>129</b> <b>129</b> <b>129</b> <b>129</b> <b>129</b> <b>129</b> <b>129</b> <b>129</b> <b>129</b> <b>129</b> <b>129</b> <b>129</b> <b>129</b> <b>129</b> <b>129</b> <b>129</b> <b>129</b> <b>129</b> <b>129</b> <b>129</b> <b>129</b> <b>129</b> <b>129</b> <b>129</b> <b>129</b> <b>129</b> <b>129</b> <b>129</b> <b>129</b> <b>129</b> <b>129</b> <b>129</b> <b>129</b> <b>129</b> <b>129</b> <b>129</b> <b>129</b> <b>129</b> <b>129</b> <b>129</b> <b>129</b> <b>129</b> <b>129</b> <b>129</b> <b>129</b> <b>129</b> <b>129</b> <b>129</b> <b>129</b> <b>129</b> <b>129</b> <b>129</b> <b>129</b> <b>129</b> <b>129</b> <b>129</b> <b>129</b> <b>129</b> <b>129</b> <b>129</b> <b>129</b> <b>129</b> <b>129</b> <b>129</b> <b>129</b> <b>129</b> <b>131</b> <b>131</b> <b>132</b> <b>135</b> <b>135</b> <b>135</b> <b>135</b> <b>135</b> <b>135</b> <b>135</b> <b>135</b> <b>135</b> <b>135</b> <b>135</b> <b>135</b> <b>135</b> <b>135</b> <b>135</b> <b>135</b> <b>135</b> <b>135</b> <b>135</b> <b>135</b> <b>135</b> <b>135</b> <b>135</b> <b>135</b> <b>135</b> <b>135</b> <b>135</b> <b>135</b> <b>135</b> <b>135</b> <b>135</b> <b>135</b> <b>135</b> <b>135</b> <b>135</b> <b>135</b> <b>135</b> <b>135</b> <b>135</b> <b>135</b> <b>135</b> <b>135</b> <b>135</b> <b>135</b> <b>135</b> <b>135</b> <b>135</b> <b>135</b> <b>135</b> <b>135</b> <b>135</b> <b>135</b> <b>135</b> <b>135</b> <b>135</b> <b>135</b> <b>135</b> <b>135</b> <b>135</b> <b>135</b> <b>135</b> <b>135</b> <b>135</b> <b>135</b> <b>135</b> <b>135</b> <b>135</b> <b>135</b> <b>135</b> <b>135</b> <b>135</b> <b>135</b> <b>135</b> <b>135</b> <b>135</b> <b>135</b> <b>135</b> <b>135</b> <b>135</b> <b>135</b> <b>135</b> <b>135</b> <b>135</b> <b>135</b> <b>135</b> <b>135</b> <b>135</b> <b>135</b> <b>135</b> <b>135</b> <b>135</b> <b>135</b> <b>135</b> <b>135</b> <b>135</b> <b>135</b> <b>135</b> <b>135</b> <b>135</b> <b>135</b> <b>135</b> <b>135</b> <b>135</b> <b>135</b> <b>135</b> <b>135</b> <b>135</b> <b>135</b> <b>135</b> <b>135</b> <b>135</b> <b>135</b> <b>135</b> <b>135</b> <b>135</b> <b>135</b> <b>135</b> <b>135</b> <b>135</b> <b>135</b> <b>135</b> <b>135</b> <b>135</b> <b>135</b> <b>135</b> <b>135</b> <b>135</b> <b>135</b> <b>135</b> <b>135</b> <b>135</b> <b>135</b> <b>135</b> <b>135</b> <b>135</b> <b>135</b> <b>135</b> <b>135</b> <b>135</b> <b>135</b> <b>135</b> <b>135</b> <b>135</b> <b>135</b> <b>135</b> <b>135</b> <b>135</b> <b>135</b> <b>135</b> <b>135</b> <b>135</b> <b>135</b> <b>135</b> <b>135</b> <b>135</b> <b>135</b> <b>135</b> <b>135</b> <b>135</b> <b>135</b> <b>135</b> <b>135</b> <b>135</b> <b>135</b> <b>135</b> <b>135</b> <b>135</b> <b>135</b> <b>135</b> <b>135</b> <b>135</b> <b>135</b> <b>135</b> <b>135</b> <b>135</b> <b>135</b> <b>135</b> <b>135</b> <b>135</b> <b>135</b> <b>135</b> <b>135</b> <b>135</b> <b>135</b> <b>135</b> <b>135</b> <b>135</b> <b>135</b> <b>135</b> <b>1</b>
	Stat 4.1	3.1.2 tatist Micro 4.1.1 4.1.2 4.1.3 4.1.4 4.1.5 4.1.6 4.1.7 Quant	Vacuum technology	<b>119</b> <b>119</b> <b>123</b> <b>125</b> <b>125</b> <b>125</b> <b>125</b> <b>125</b> <b>126</b> <b>127</b> <b>127</b> <b>128</b> <b>129</b> <b>129</b> <b>129</b> <b>129</b> <b>129</b> <b>129</b> <b>129</b> <b>129</b> <b>129</b> <b>129</b> <b>129</b> <b>129</b> <b>129</b> <b>129</b> <b>129</b> <b>129</b> <b>129</b> <b>129</b> <b>129</b> <b>129</b> <b>129</b> <b>129</b> <b>129</b> <b>129</b> <b>129</b> <b>129</b> <b>129</b> <b>129</b> <b>129</b> <b>129</b> <b>129</b> <b>129</b> <b>129</b> <b>129</b> <b>129</b> <b>129</b> <b>129</b> <b>129</b> <b>129</b> <b>129</b> <b>129</b> <b>129</b> <b>129</b> <b>129</b> <b>129</b> <b>129</b> <b>129</b> <b>129</b> <b>129</b> <b>129</b> <b>129</b> <b>129</b> <b>129</b> <b>129</b> <b>129</b> <b>129</b> <b>129</b> <b>129</b> <b>129</b> <b>129</b> <b>129</b> <b>129</b> <b>129</b> <b>129</b> <b>129</b> <b>129</b> <b>129</b> <b>129</b> <b>129</b> <b>129</b> <b>129</b> <b>129</b> <b>129</b> <b>129</b> <b>129</b> <b>129</b> <b>129</b> <b>129</b> <b>129</b> <b>129</b> <b>129</b> <b>129</b> <b>129</b> <b>129</b> <b>129</b> <b>131</b> <b>131</b> <b>135</b> <b>139</b> <b>139</b> <b>139</b> <b>139</b> <b>139</b> <b>139</b> <b>139</b> <b>139</b> <b>139</b> <b>139</b> <b>139</b> <b>139</b> <b>139</b> <b>139</b> <b>139</b> <b>139</b> <b>139</b> <b>139</b> <b>139</b> <b>139</b> <b>139</b> <b>139</b> <b>139</b> <b>139</b> <b>139</b> <b>139</b> <b>139</b> <b>139</b> <b>139</b> <b>139</b> <b>139</b> <b>139</b> <b>139</b> <b>139</b> <b>139</b> <b>139</b> <b>139</b> <b>139</b> <b>139</b> <b>139</b> <b>139</b> <b>139</b> <b>139</b> <b>139</b> <b>139</b> <b>139</b> <b>139</b> <b>139</b> <b>139</b> <b>139</b> <b>139</b> <b>139</b> <b>139</b> <b>139</b> <b>139</b> <b>139</b> <b>139</b> <b>139</b> <b>139</b> <b>139</b> <b>139</b> <b>139</b> <b>139</b> <b>139</b> <b>139</b> <b>139</b> <b>139</b> <b>139</b> <b>139</b> <b>139</b> <b>139</b> <b>139</b> <b>139</b> <b>139</b> <b>139</b> <b>139</b> <b>139</b> <b>139</b> <b>139</b> <b>139</b> <b>139</b> <b>139</b> <b>139</b> <b>139</b> <b>139</b> <b>139</b> <b>139</b> <b>139</b> <b>139</b> <b>139</b> <b>139</b> <b>139</b> <b>139</b> <b>139</b> <b>139</b> <b>139</b> <b>139</b> <b>139</b> <b>139</b> <b>139</b> <b>139</b> <b>139</b> <b>139</b> <b>139</b> <b>139</b> <b>139</b> <b>139</b> <b>139</b> <b>139</b> <b>139</b> <b>139</b> <b>139</b> <b>139</b> <b>139</b> <b>139</b> <b>139</b> <b>139</b> <b>139</b> <b>139</b> <b>139</b> <b>139</b> <b>139</b> <b>139</b> <b>139</b> <b>139</b> <b>139</b> <b>139</b> <b>139</b> <b>139</b> <b>139</b> <b>139</b> <b>139</b> <b>139</b> <b>139</b> <b>139</b> <b>139</b> <b>139</b> <b>139</b> <b>139</b> <b>139</b> <b>139</b> <b>139</b> <b>139</b> <b>139</b> <b>139</b> <b>139</b> <b>139</b> <b>139</b> <b>139</b> <b>139</b> <b>139</b> <b>139</b> <b>139</b> <b>139</b> <b>139</b> <b>139</b> <b>139</b> <b>139</b> <b>139</b> <b>139</b> <b>139</b> <b>139</b> <b>139</b> <b>139</b> <b>139</b> <b>139</b> <b>139</b> <b>139</b> <b>139</b> <b>139</b> <b>139</b> <b>139</b> <b>139</b> <b>139</b> <b>139</b> <b>139</b> <b>139</b> <b>139</b> <b>139</b> <b>139</b> <b>139</b> <b>139</b> <b>139</b> <b>139</b> <b>139</b> <b>139</b> <b>139</b> <b>139</b> <b>139</b> <b>139</b> <b>139</b> <b>139</b> <b>1</b>
	Stat 4.1	3.1.2 tatist Micro 4.1.1 4.1.2 4.1.3 4.1.4 4.1.5 4.1.6 4.1.7 Quant 4.2.1	Vacuum technology	$\begin{array}{c} 118 \\ 118 \\ 128 \\ 128 \\ 128 \\ 128 \\ 128 \\ 128 \\ 128 \\ 128 \\ 128 \\ 128 \\ 128 \\ 128 \\ 128 \\ 128 \\ 128 \\ 131 \\$
	Stat 4.1	3.1.2 tatist tistical Micro 4.1.1 4.1.2 4.1.3 4.1.4 4.1.5 4.1.6 4.1.7 Quant 4.2.1 4.2.2	Vacuum technology	$\begin{array}{c} 118 \\ 118 \\ 128 \\ 128 \\ 128 \\ 128 \\ 128 \\ 128 \\ 128 \\ 128 \\ 128 \\ 128 \\ 128 \\ 128 \\ 128 \\ 128 \\ 128 \\ 131 \\$
	Stat 4.1	3.1.2 tatist Micro 4.1.1 4.1.2 4.1.3 4.1.4 4.1.5 4.1.6 4.1.7 Quant 4.2.1 4.2.2 4.2.3	Vacuum technology	$\begin{array}{c} 118 \\ 118 \\ 128 \\ 128 \\ 128 \\ 128 \\ 128 \\ 128 \\ 128 \\ 128 \\ 128 \\ 128 \\ 128 \\ 128 \\ 128 \\ 128 \\ 128 \\ 128 \\ 128 \\ 128 \\ 131 \\$
	Stat 4.1	3.1.2 tatist Micro 4.1.1 4.1.2 4.1.3 4.1.4 4.1.5 4.1.6 4.1.7 Quant 4.2.1 4.2.2 4.2.3 4.2.4	Vacuum technology	$\begin{array}{c} 118 \\ 118 \\ 128 \\$
	Stat 4.1	3.1.2 tatist Micro 4.1.1 4.1.2 4.1.3 4.1.4 4.1.5 4.1.6 4.1.7 Quant 4.2.1 4.2.2 4.2.3 4.2.4 4.2.5 4.2.6	Vacuum technology	$\begin{array}{c} 118 \\ 119 \\ 128 \\$
	<b>Stat</b> 4.1	3.1.2 tatist Micro 4.1.1 4.1.2 4.1.3 4.1.4 4.1.5 4.1.6 4.1.7 Quant 4.2.1 4.2.2 4.2.3 4.2.4 4.2.5 4.2.6	Vacuum technology	$\begin{array}{c} 119 \\ 123 \\ 123 \\ 123 \\ 123 \\ 123 \\ 123 \\ 123 \\ 124 \\ 124 \\ 124 \\ 125 \\$
	<b>Stat</b> 4.1	3.1.2 tatist distical Micro 4.1.1 4.1.2 4.1.3 4.1.4 4.1.5 4.1.6 4.1.7 Quant 4.2.1 4.2.2 4.2.3 4.2.4 4.2.5 4.2.6 Conde	Vacuum technology	$\begin{array}{c} 118\\ 118\\ 128\\ 128\\ 128\\ 128\\ 128\\ 128\\$
	<b>Stat</b> 4.1	3.1.2 tatist tistical Micro 4.1.1 4.1.2 4.1.3 4.1.4 4.1.5 4.1.6 4.1.7 Quant 4.2.1 4.2.2 4.2.3 4.2.4 4.2.5 4.2.6 Conde 4.3.1	Vacuum technology	$\begin{array}{c} 119 \\ 123 \\ 123 \\ 123 \\ 123 \\ 123 \\ 123 \\ 123 \\ 124 \\$

### CONTENT

		4.3.4	Exercises	7
	4.4	Quant	um degeneracy of an ideal Fermi gas 169	9
		4.4.1	Chemical potential and Fermi radius for a harmonic trap 169	9
		4.4.2	Energy	0
		4.4.3	Entropy and heat capacity	1
		4.4.4	Density and momentum distribution for a Fermi gas 175	2
		4.4.5	Density and momentum distribution for anharmonic potentials 17	7
		4.4.6	Signatures for quantum degeneracy of a Fermi gas 175	9
		4.4.7	Fermi gas in reduced dimensions	1
		4.4.8	Exercises	3
	4.5	Furthe	er reading	3
		4.5.1	on quantum statistics	3
		4.5.2	on ideal quantum gases	3
<b>5</b>	App	oendic	es to 'Statistical Physics' 18	5
5	<b>Ap</b> 5.1		es to 'Statistical Physics' 185 ities and formulas in statistical physics	~
5			•	5
5		Quant	ities and formulas in statistical physics	5 5
5		Quant 5.1.1 5.1.2	ities and formulas in statistical physics	5 5 5
5	5.1	Quant 5.1.1 5.1.2	ities and formulas in statistical physics	5 5 5 5 6
5	5.1	Quant 5.1.1 5.1.2 Specia	ities and formulas in statistical physics       18         Statistical formulas       18         Polylogarithm       18         Il topic:       Microcanonical ensembles       18	55567
5	5.1	Quant 5.1.1 5.1.2 Specia 5.2.1	ities and formulas in statistical physics       18         Statistical formulas       18         Polylogarithm       18         I topic:       Microcanonical ensembles       18         Density of states       18	5 5 5 5 6 7 8
5	5.1	Quant 5.1.1 5.1.2 Specia 5.2.1 5.2.2	ities and formulas in statistical physics       18         Statistical formulas       18         Polylogarithm       18         Il topic:       Microcanonical ensembles       18         Density of states       18         Entropy       18	5556782
5	5.1	Quant 5.1.1 5.1.2 Specia 5.2.1 5.2.2 5.2.3	ities and formulas in statistical physics       188         Statistical formulas       188         Polylogarithm       188         I topic: Microcanonical ensembles       188         Density of states       188         Entropy       188         Calculating with the microcanonical ensemble       199	55567824

### Chapter 1

# Foundations and mathematical formalism

Thermodynamics is a central branch of modern science, and its general laws govern the physical and chemical processes which occur in our world. An important early application of thermodynamics dealt with steam engines, in which heat is converted to mechanical energy. Phenomenological thermodynamics was developed in the nineteenth and in the beginning of the twentieth century by Watt, Carnot, Clausius, Joule, von Helmholtz, Lord Kelvin, Nernst, Boltzmann, and Gibbs, culminating in the discovery of the Laws of Thermodynamics. These laws set general limits for the conversion of one form of energy, for example heat or chemical energy, to another one, for example mechanical work.

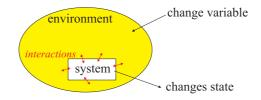


Figure 1.1: Reaction of a system to a sudden change in its environment.

The generic question addressed by thermodynamics is, how a given system responds to environmental changes. Indeed, the sudden modification of an environment will force the system to seek a new state of equilibrium, as illustrated in Fig. 1.1. On the other hand, thermodynamics is limited to describing equilibrium. It does not tell us step by step, *how* the new equilibrium is reached, only *what* the final state will be. Nevertheless, this is sufficient to establish complete *phase diagrams*, which are maps of equilibrium states. Fig. 1.2 shows as an example the phase diagram of water.

### 1.1 Phenomenological thermodynamics at equilibrium

To begin with, we consider each system as a structureless glop endowed with properties to be identified and defined, such as temperature, pressure, composition, heat capacity, expansion coefficient, compressibility, entropy, and various measures of the system's energy. The minimum set of properties on which information is necessary to compute the state of the system depends on its complexity. For example, a unary system, i.e. an ensemble of identical particles belonging to the same species, is completely characterized by its heat capacity, expansion coefficient, and compressibility, while additional information is required for systems exhibiting several phases or made up of several chemical components, or even subject to chemical reactions [12].

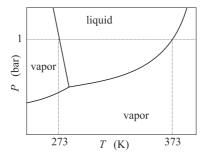


Figure 1.2: Phase diagram of water.

Fundamental concepts of thermodynamics, such as temperature, pressure, or heat have been unraveled before the discovery, that any type of matter consist of smallest components, atoms and molecules. The fact that heat flows from hot to cold bodies brought into contact is an everyday experience. Joseph Michel and Jacques Etienne Montgolfier demonstrated that hot air is lighter than cold air. And James Watt invented the steam engine before Amedeo Avogadro and John Dalton reintroduced the notion of the atom, which had initially been postulated by Democritus 500 A.C.. With the knowledge of the composition of any matter we could in principle give up the phenomenologically derived laws that represent the framework of thermodynamics. To characterize a system with N particles, we just need to specify the position and velocity of each particle as well as the forces acting between them or exerted by external fields. However, in the case of a macroscopic system, the number of particles is extremely large and this task becomes very difficult.

An alternative approach to the problem is to work with averaged values, which represent the behavior of a system as a whole. Let's embark on this approach by defining some macroscopic quantities that determine the state of the system. Let us consider a gas made up of N molecules in a container of volume V. Microscopically, the movement of each particle is rectilinear and uniform, until it collides with another molecule or with the walls of the container. This type of movement is called *Brownian motion*. The average distance that the particle travels between two successive collisions is called the *mean free path*.

The collisions of the particles with the walls of the container result in momentum transfers and, consequently, in an average force exerted onto the walls. Integrated over a surface, this force generates a pressure that the gas exerts on the walls, and despite its microscopic origin, the pressure represents a macroscopic quantity that describes an average property of the global system. Apart from pressure, other macroscopic quantities that are important for the description of a system are its volume, internal energy and temperature, the two latter ones being associated with the translational, vibrational and rotational movement of the particles. All these macroscopic quantities can be measured experimentally, and the objective of thermodynamics is to establish relationships between them, in order to predict the behavior of some quantities when other quantities are changed.

When the macroscopic properties of a system do not change over time, we call it in *thermodynamic equilibrium*. In this case, the system of interest must be kept in contact with a second system, called a *reservoir* or *heat bath*, which determines the parameters of the equilibrium. The set of macroscopic quantities associated with a system in equilibrium is called a *macroscopic state*. It should be noted that the *microscopic state* of the system determines the macroscopic state, but the inverse does not hold, because from average values it is impossible to find  $\mathbf{r}$  and  $\mathbf{p}$  for all particles in the system.

Macroscopic quantities are somehow interconnected. To see this, we may consider a piston containing a gas, as schematized in Fig. 1.3(a), and heat it. As a consequence, the system temperature will increase. If we keep the position of the piston fixed, the pressure will increase, as well. If, on the other hand, we leave the piston moveable with friction, the volume will increase. Thus, both the increase in pressure and volume are consequences of an increasing temperature, from which we conclude that these quantities are, in some way, related.

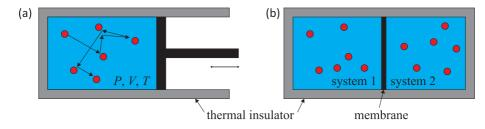


Figure 1.3: (a) Cylinder with a piston containing a gas. (b) Interaction between two systems through a wall.

If we have two systems in thermal contact, it is important to know in which way they interact. An interaction is often made through walls, as shown in Fig. 1.3(b). If the wall is at a fixed position and the temperature of one of the systems is varied, either (i) the temperature of the other system does not change, which is the case of a perfectly *insulating wall* (also called adiabatic wall) or (ii) the temperature of the other system follows the changes of the first and, which is the case of a *diathermal wall*. In case (ii), the temperatures of the two systems evolve, until they reach a common value. When the temperatures of the two systems are equal, the systems are considered to be at thermal equilibrium.

#### 1.1.1 Temperature

Temperature is, in general, measured by observing some quantity which is sensitive to its variation. Defining a temperature scale on this quantity in a particular system, we construct a *thermometer*. An example is the *mercury thermometer*, where a certain volume of liquid mercury is placed in a capillary glass tube and the thermal expansion of mercury is observed as a function of temperature. The length L of the mercury column (usually calibrated in degrees Celsius) varies approximately linearly with temperature T, that is, T = aL+b, where a and b are two constants that depend on chosen reference temperatures. Conventionally, the melting temperatures of ice (triple point) at 0 °C and the boiling temperature of water at 100 °C are used, so that,

$$a = \frac{100}{L_{\rm v} - L_{\rm g}}$$
 and  $b = -\frac{100L_{\rm g}}{L_{\rm v} - L_{\rm g}}$ . (1.1)

The gas thermometer illustrated in Fig. 1.4 is another possible realization, in which the volume of a gas is used as thermometric quantity.

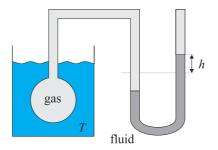


Figure 1.4: (a) Gas thermometer.

The aforementioned *Celsius* temperature scale is widely used in everyday life. In scientific applications, the *Kelvin* (or absolute) scale is mostly employed. We will see later, that it is based on microscopic properties of matter. The zero on this scale corresponds to the temperature at which all energy (except zero point fluctuations) is removed from the system. The scale is related to the Celsius scale through the expression:  $T_{\rm K} = \frac{1 \, {\rm K}}{1 \, {\rm o} {\rm C}} T_{\rm C} + 273.15 \, {\rm K}$ . Another scale only used the USA is the *Fahrenheit* scale, which is related to the Celsius scale through the expression:  $T_{\rm F} = \frac{9 \, {}^{\circ} {\rm F}}{5 \, {}^{\circ} {\rm C}} T_{\rm C} + 32 \, {}^{\circ} {\rm F}$ .

#### 1.1.1.1 Ideal and real gases

The equation of state of a system is a mathematical relationship between the various macroscopic quantities that define the state of the system. In general, knowing the state equation allows to compute all thermodynamic properties of the system.

For gases with very low pressures, interactions between molecules in the system can be neglected. In this case, the gas is called *ideal* and the relationship between the macroscopic quantities that define its thermodynamic state is given by,

$$PV = Nk_{\rm B}T \quad . \tag{1.2}$$

where T is the absolute temperature (in K), N is the number of molecules contained in the volume V, and  $k_{\rm B}$  is the Boltzmann constant. This is the most famous equation of state, and it is based on experimental observations of *Boyle*, *Mariotte*, and *Gay-Lussac*. Eq. (1.3) can also be written in terms of the number of moles, which is a quantity defined by  $n = N/N_{\rm A}$ , where  $N_{\rm A}$  is Avogadro's number. In this case,

$$PV = nR_{\rm g}T , \qquad (1.3)$$

where  $R_{\rm g} = N_{\rm A}k_{\rm B} = 8.314 \,\text{J/mol K} = 0.082 \,\text{atm l/mol K}$  is called *universal gas constant*.

The gas thermometer and the barometric formula are examples of the numerous applications of the ideal gas law. In Excs. 1.1.4.1 and 1.1.4.2 we will study gas thermometers and in Excs. 1.1.4.3 to 1.1.4.6 applications of the barometric formula. Real gas models will be studied in Sec. 1.2.7.

# 1.1.2 Kinetic theory and microscopic interpretation of temperature

We will now develop a microscopic theory of temperature following a line of thought proposed by Maxwell. Let us consider a cubic box with volume V and surface A, and let us suppose that

- (i) the gas is made up of a large number N of particles that collide elastically with each other and with the walls of the container;
- (ii) there are no attractive forces between the particles (ideal gas approximation);
- (iii) the movement is completely random, with no direction or position privileged.

We also disregard external forces. Since the movement is completely random, the average velocities are the same in the x, y, and z directions,  $\bar{v}_x = \bar{v}_y = \bar{v}_z$ , so that we may restrict our considerations to the x-direction.

Looking at a small portion of the gas in the vicinity of the wall (see Fig. 1.5), we can imagine that a large number of particles will collide with this wall. We divide the particles into *i* classes of velocities  $v_{xi}$ , each one filled with  $N_i$  particles. Because collisions with the wall are elastic, the momentum transferred when a single particle encounters the wall of the box is,

$$\Delta p_{xi} = 2mv_{xi} . \tag{1.4}$$

Since half of the particles move to the left, the number of collisions in the time interval  $\Delta t$  is given by,

$$# = \frac{1}{2} \frac{N_i}{V} A v_{xi} \Delta t . \qquad (1.5)$$

The total change of momentum is,

$$\Delta I = \Delta p_{xi} \# = \frac{N_i m v_{xi}^2 A \Delta t}{V} , \qquad (1.6)$$

and the pressure is,

$$P_i = \frac{\Delta I}{A\Delta t} = \frac{N_i m v_{xi}^2}{V} . \tag{1.7}$$

Hence, as the movement is isotropic,

$$P = \sum_{i} P_{i} = \frac{m}{V} \sum_{i} N_{i} v_{xi}^{2} \equiv \frac{m}{V} \overline{v_{x}^{2}} = \frac{N}{3V} m \overline{v^{2}} = \frac{2}{3} N \bar{E}_{kin} .$$
(1.8)

See Excs. 1.1.4.7 to 1.1.4.8.

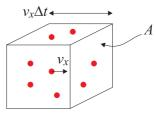


Figure 1.5: Box with N molecules colliding with the wall of a container.

Using the ideal gas state equation (1.3), Eq. (1.8) yields,

$$\frac{3}{2}k_{\rm B}T = \frac{mv^2}{2} \,, \tag{1.9}$$

from which we conclude that temperature is associated with translational energy of ideal gas molecules. This expression is also known as the theorem of energy *equipartition*. Generally speaking, we assign to each degree of freedom of a system the term  $\frac{1}{2}k_{\rm B}T$ . In the example above, we have 3 degrees of freedom, which correspond to translations in the x, y and z directions. If energy can be stored in vibrations or rotations of a molecule, we also have to assign a term  $\frac{1}{2}k_{\rm B}T$  to each of these degrees of freedom.

**Example 1** (Johnson noise): As an example demonstrating the usefulness of the energy equipartition theorem, let us consider a resistor R subject to a certain temperature T. If we associate  $\frac{1}{2}k_{\rm B}T$  with the average power  $\bar{P}_{\rm J}$  dissipated by the resistor within a time  $\Delta t$  we have,

$$\bar{P}_{\rm J}\Delta t = \frac{\bar{U}_{\rm J}^2}{R}\Delta t = \frac{1}{2}k_{\rm B}T \Longrightarrow \bar{U}_{\rm J} = \sqrt{\frac{k_{\rm B}TR}{2\Delta t}} , \qquad (1.10)$$

that is, a small voltage  $\bar{U}_{\rm J}$  appears at the resistor terminals, which is known as *Johnson noise*. For a 1  $\Omega$  resistor at ambient temperature we find  $\bar{U}_{\rm J} \approx 4.0 \,\mathrm{nV}$  averaged over 1 second. This voltage is small, but must be taken into account in high precision measurements.

#### 1.1.2.1 Thermal expansion

When we heat a solid, it generally changes size. This is due to the fact that the potential energy between its constituents, atoms or molecules idealized as being connected by springs, has non-harmonic terms, as shown in Fig. 1.6(a). As we increase temperature, we give more energy to the system and the atoms of the solid vibrate with great amplitude, producing on average a greater separation between the constituents of the system.

The variation in the length of a solid along a direction i = x, y, z follows the law,

$$\Delta L_i = \alpha L_i \Delta T , \qquad (1.11)$$

where  $\alpha$  is called the linear expansion coefficient and characteristic for each material, as shown in Tab. 1.1, although it generally also depends on temperature. Consequently,

$$L_i = L_{i0}(1 + \alpha \Delta T) . \tag{1.12}$$

The surface expansion of a body is then, with  $A = L_1L_2 = L_{10}L_{20} + 2\alpha L_{10}L_{20}\Delta T + L_{10}L_{20}\alpha^2\Delta T^2$  and assuming  $\alpha$  to be very small,

$$\Delta A \simeq A_0 2\alpha \Delta T \ . \tag{1.13}$$

Similarly, volumetric expansion is described by,

$$\Delta V \simeq V_0 3\alpha \Delta T \ . \tag{1.14}$$

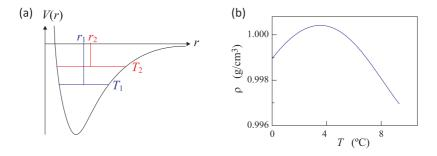


Figure 1.6: (a) Interaction energy between two atoms. (b) temperature-dependence of the density of water.

Table 1.1: Expansion coefficient, compressibility, and heat capacity coefficients  $(C_P(T) = a + bT + c/T^2)$  for selected materials at 298 K.

material	$\alpha \times 10^6$	$\kappa \times 10^7$	a	$b \times 10^3$	$c \times 10^{-5}$
	$(K^{-1})$	$(bar^{-1})$	(J/K)	$(J/K^2)$	(J K)
aluminum	23.5	12	20.7	12.3	-
silver	-	-	21.3	8.5	1.5
graphite	-	340	-	-	-
diamond	-	-	9.12	13.2	-
steel	11	-	-	-	-
invar	0.7	-	-	-	-
silica glas	22.2	42	15.6	11.4	-
tungsten	-	2.9	24.0	3.2	-
pyrex	32	-	-	-	-

Liquids and gases also undergo volume variations with temperature. In this case, it is quite common to work with the fluid density instead of volume:

$$\rho = \frac{m}{V} \implies \Delta \rho = -\frac{m}{V^2} \Delta V = -\frac{m}{V^2} \gamma V \Delta T ,$$
(1.15)

where  $\gamma$  is the volumetric expansion coefficient. Therefore,  $\Delta \rho = -\gamma \rho_0 \Delta T$ . In general,  $\gamma$  is positive, and the density of the fluid decreases with temperature. An exception

to this rule is the case of water, as shown in Fig. 1.6(b), which below  $4 \,^{\circ}C$  it has  $\gamma < 0$  and thus, between  $4 \,^{\circ}C$  and  $0 \,^{\circ}C$  the density increases with the temperature. This explains why during winter lakes freeze starting from the surface. Do the Excs. 1.1.4.9 to 1.1.4.12.

#### 1.1.3 Heat and work

When we place two bodies with different temperatures in thermal contact, there is a transfer of energy from one body to the other so that the two temperatures evolve towards a common value. The energy transferred is called *heat*. We cannot say that a body at a given temperature contains a certain amount of heat. Heat is the *change in energy* between one state and another. In this sense, heat is very similar to mechanical work, and we will denote this fact by assigning to both the symbol  $\delta$ , that is  $\delta Q$  for heat changes and  $\delta W$  for work executed.

Analogously to mechanical inertia, a body has a certain heat inertia called *heat capacity*, which is the capacity of a body to retain thermal energy. The formal definition of heat capacity is,

$$C \equiv \frac{\delta Q}{dT} \,. \tag{1.16}$$

The unit of heat is the Joule J, but it is also very common to use the calorie, which is the amount of heat required to raise the temperature of 1 g of water from  $14.5 \,^{\circ}$ C to  $15.5 \,^{\circ}$ C. The mechanical equivalent of a calorie is  $1 \, \text{cal} = 4.184 \, \text{J}$ . The unit of heat capacity is therefore  $\text{J/}^{\circ}$ C. Do the Excs. 1.1.4.13 to 1.1.4.14.

Instead of heat capacity, it is common to use the *specific heat* defined as,

$$c \equiv \frac{C}{m} , \qquad (1.17)$$

where m is the mass of the system. Hence,

$$\delta Q = mc \ dT \ , \tag{1.18}$$

meaning that when a certain amount of heat is given to the system, this one increases its temperature. This expression, however, is not always valid. For example, upon phase transitions from solid to liquid or from liquid to gas, the temperature does not change when heat is supplied to the system. For a certain mass m of material, the heat supplied for the phase transition to occur is,

$$\delta Q = mL , \qquad (1.19)$$

where L is called the *latent heat* of fusion or evaporation.

When several bodies are placed in thermal contact, heat flows between them in such a way that,

$$\sum_{i=1}^{N} \delta Q_i = 0 . (1.20)$$

This is due to energy conservation, and this property is important for the determination of the specific heat of any of the bodies. When heat stops flowing, the bodies are all in thermal equilibrium and, in this case, the 0<sup>th</sup> law of thermodynamics applies: If a body A is in thermal equilibrium simultaneously with bodies B and C, then B is in equilibrium with C.

#### 1.1.3.1 Heat transport

Heat can be transported in three different ways: through conduction, radiation or convection. In the case of *conduction*, although a material medium conducting the heat is needed, no mass is transported. In a solid, molecules in the hot part of the solid vibrate with large amplitudes and transmit this vibration via collision to neighboring molecules. In metals, conduction electrons also participate in the heat transport mechanism.

In the case of *convection*, heat is transported via displacement of masses. When part of a fluid is heated, density and/or pressure variations cause matter to move and carry heat from one volume to another. One already mentioned example is a freezing lake, where cold and therefore less dense water moves to the surface. When the fluid is forced to move due to the action of some external agent, for example a fan, we speak of forced convection.

The third way of transporting heat is through *radiation*. In this case, the presence of a material medium is not required to transmit energy. This transport is caused by (mostly infrared) electromagnetic radiation, which is emitted from any hot body.

In the following we will concentrate on heat transport through conduction. Let us consider a bar of cross section A and length L, whose ends are in thermal contact with two bodies maintained at constant temperatures  $T_1$  and  $T_2 < T_1$ , as shown in Fig. 1.7. For given position x along the bar, the amount of heat per unit of time (thermal current) crossing the surface A at that position depends on the following factors:

- (i) Type of bar material. There are materials that conduct heat better than others, e.g. copper conducts heat better than steel. A measure is provided by the thermal conductivity K.
- (ii) The cross section A. The larger it is, the greater the thermal current, as more atoms are participating in the conduction process.
- (iii) The temperature gradient. The thermal current depends on the difference in temperature between adjacent layers of atoms (left and right of the plane at position x).

Based on the above considerations, we can write the following expression for the thermal current H:

$$H = \frac{\delta Q}{dt} = -KA\frac{dT}{dx} . \tag{1.21}$$

If the bar is thermally insulated, as is the case in Fig. 1.7, the current is conserved, that is, all the heat entering one end of the bar will come out at the other, as there are no losses. In this situation, H is independent of x and, consequently,  $\frac{dT}{dx}$  is constant. Hence,

$$\frac{dT}{dx} = \frac{T_2 - T_1}{L} , \qquad (1.22)$$

and consequently,

$$H = KA \frac{T_2 - T_1}{L} . (1.23)$$

In this case, the temperature distribution is a straight line, as shown in Fig. 1.7(b). On the other hand, if the lateral surface of the bar is not insulated, there will be heat

losses by convection and the thermal current decreases as x increases. In this case,  $\frac{dT}{dx}$  also decreases and, as a consequence, we have a temperature distribution like the one illustrated by the dotted line in Fig. 1.7(b).

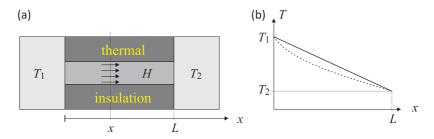


Figure 1.7: (a) Heat conduction through a laterally insulated bar. (b) Temperature distribution along an insulated bar (a) and not isolated (b) laterally.

We will now analyze two examples where the equation of conductivity (1.23) applies.

**Example 2** (*Thermal conduction along rods*): In the first example, we will consider two bars having the same cross-section, but made of different materials and thus having different conductivities, as shown in Fig. 1.8(a). The bars are thermally insulated on their (upper and lower) sides. We want to determine the temperature at the junction between the two bars. As the bars are insulated, the thermal current is constant and, therefore:

$$H = K_1 A \frac{T_1 - T}{L_1} = K_2 A \frac{T - T_2}{L_2} , \qquad (1.24)$$

yielding,

$$T = \frac{K_2 L_1 T_2 + K_1 L_2 T_1}{K_2 L_1 + K_1 L_2} . \tag{1.25}$$

Substituting this in the expression for H we get,

$$H = \frac{K_1 K_2 A}{K_2 L_1 + K_1 L_2} (T_1 - T_2) .$$
 (1.26)

In the particular case in which  $K_1 = K_2$  we recover the result (1.23) derived for a single isolated bar. The temperature distribution along the bars depends on the ratio between  $K_1$  and  $K_2$ . If  $K_1 > K_2$ , we have the temperature distribution shown in Fig. 1.8(b).

**Example 3** (*Thermal conduction in a hollow cylinder*): As a second example, let us consider a hollow cylinder with outer radius b and inner radius a. The inner part of the cylinder is kept at a temperature  $T_1$ , while the external temperature is maintained at  $T_2$  ( $T_2 < T_1$ ). The length of the cylinder is L and the conductivity is K. The orientation of the thermal current is obviously radial. The area is given by  $A = 2\pi rL$  and, therefore:

$$H = -KA\frac{dT}{dr} = -K2\pi rL\frac{dT}{dr} . \qquad (1.27)$$

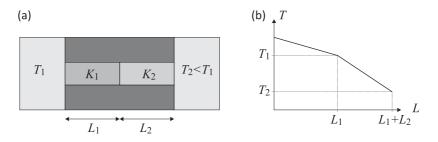


Figure 1.8: (a) Bars of different materials placed in series. (b) Temperature distribution along two bars of different materials placed in series.

As H is constant, since there are no losses, we can integrate this equality between  $a \le r \le b$  assuming  $T_1 \ge T \ge T_2$ . We find the result,

$$H = \frac{2\pi LK}{\ln(b/a)} (T_1 - T_2) .$$
 (1.28)

Let us now briefly cover the other two types of heat transmission mentioned in the beginning. In the case of convection, we are typically interested in the following type of problem: given a body at a temperature T surrounded by atmospheric air colder by an amount  $\Delta T$ , how much heat does it lose per unit of time? The thermal current from the body to the air is described by a similar formula as thermal conduction,

$$H = hA\Delta T , \qquad (1.29)$$

where A is the area through which heat is being lost and h is a number that depends on  $\Delta T$  (in general  $h \propto \Delta T^{1/4}$ ), the geometry of the body and its orientation in space (since convection is due to the fact that hot air rises). Therefore, a lying plate has a different h as compared to a standing plate.

Heat transport by radiation is proportional to  $T^4$ , where T is the absolute temperature (in Kelvin):

$$R = e\sigma T^4 . (1.30)$$

Here, R is the thermal current emitted per unit area, e is the emissivity of the body  $(0 \le e \le 1)$ , and  $\sigma$  is the Stefan-Boltzmann constant. Do the Exc. 1.1.4.15 to 1.1.4.18.

#### 1.1.3.2 Work

Heat can be injected into a system in various ways, e.g. via thermal contact with a reservoir, via electrical dissipation or discharge, or by carrying out mechanical work. The amount of energy (translational, rotational and vibrational) contained in a system is called *internal energy*. The law of energy conservation demands that the heat  $\delta Q$  supplied to a system is used to change its internal energy E and/or to perform mechanical work  $\delta W$ . This principle is known as the 1<sup>st</sup> law of thermodynamics and can be expressed mathematically as:

$$dE = \delta Q + \delta W \quad . \tag{1.31}$$

Let us consider an ideal gas contained in a cylinder with a piston, as shown in Fig. 1.3(a). By moving the piston, it is possible to compress or expand the gas, and in this process there will be pressure and/or temperature variation, since these variables are linked by the ideal gas equation (1.3).

Now, we imagine that the pressure P of the gas is greater than the atmospheric pressure. In this situation, the gas will try to push the piston out of the cylinder. If the piston slowly moves by a distance dx, the work done by the gas will be,

$$\delta W = Fdx = PAdx = PdV , \qquad (1.32)$$

where A is the cross area of the piston and dV = Adx is the variation of volume during expansion. Thus, if the gas expands from a volume  $V_1$  to a volume  $V_2$ , the total work done is,

$$W = \int_{V_1}^{V_2} P dV \ . \tag{1.33}$$

If we follow the evolution of pressure with volume on a PV diagram, as in Fig. 1.9(a), the work done by the gas will be the area under the curve. This area obviously depends on how the gas is taken from point 1 to point 2: the area under the path (i) is different from that under the path (ii). This means that work can be done along a closed path, as shown in Fig. 1.9(b): The system initially undergoes an isochoric transformation (constant volume), followed by a isobaric one (constant pressure), then again an isochoric, and finally an isobaric transformation. The area under the curve (i) corresponds to the work  $P_1(V_2 - V_1)$ , and the area under the curve (ii) to the work  $P_2(V_1 - V_2)$ . Although the processes are different, they produce the same variation in the internal energy of the gas  $\Delta E = E_2 - E_1$ , as this only depends on the initial and final states of the system. For a closed loop the total change in internal energy is zero,  $\Delta E = 0$ , and therefore, by the 1st law of thermodynamics, the transferred heat must compensate the executed work,

$$\delta W = -\delta Q \ . \tag{1.34}$$

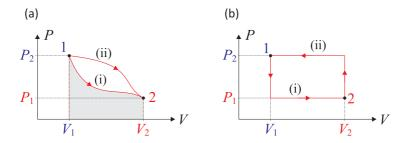


Figure 1.9: (a) PV diagram of a gas showing work carried out in two different processes leading from an initial state (1) to a final state (2). (b) Work performed in a complete gas cycle.

The internal energy of an ideal gas, as we discussed previously, essentially comes from the kinetic energy of its constituents,

$$E = \frac{3}{2}Nk_{\rm B}T$$
(1.35)

that is, for processes maintaining the temperature constant,  $\Delta E = 0$ . This relationship was experimentally verified by *Joule*, who found that when a gas adiabatically expands (without heat exchange nor work executed) its temperature stays constant.

After the warm-up provided by the previous sections, let us now start setting up the framework of phenomenological thermodynamics in the following sections.

#### 1.1.4 Exercises

#### 1.1.4.1 Ex: Gas thermometer

A gas thermometer filled with an ideal gas and working at a constant volume is calibrated on the one hand in dry ice (carbon dioxide in its solid state at a temperature of -80.0 °C) and on the other hand in boiling alcohol (78.0 °C). At these respective temperatures, the pressure in the gas thermometer is 0.900 bar or 1.635 bar. At absolute zero, the gas in the thermometer is still gaseous, but the pressure has dropped to 0.000 bar.

a. At what °C is the absolute zero?

b. What is the pressure at the freezing point of water and what is it at the boiling point?

#### 1.1.4.2 Ex: Gas thermometer

A gas thermometer 'a is connected to a second gas thermometer 'b, which is kept in a water bath at a constant temperature. The connecting capillary has a cross-sectional area A and is filled with mercury ( $\rho = 13.5 \text{ g/cm}^3$ ). At the same temperature  $T_0$  in the two thermometers, the mercury level in both capillaries is the same. Now the gas in thermometer 'a' is heated by  $\Delta T$ . This increases the pressure  $P_a$  and thus the volume  $V_a \to V_a + \Delta V$ . The mercury column is displaced accordingly.

a. What is the relationship between the volume increase  $\Delta V$  and the temperature increase  $\Delta T$  in this setup?

b. To simplify, assume that the volumes  $V_a = V_b = V_0$  and thus the particle numbers  $N_a = N_b = N_0$  are the same. How much has the temperature of the gas in thermometer 'a' increased if the following conditions exist in the coupled thermometer:  $N_0 = 10^{22}$ , h = 5 mm,  $T_0 = 300 \text{ K}$ ,  $V_0 = 1000 \text{ cm}^3$ ,  $A = 1 \text{ cm}^2$ ?

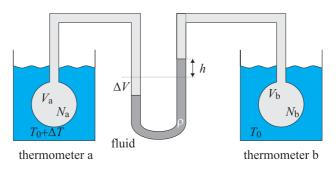


Figure 1.10: Gas thermometer.

#### 1.1.4.3 Ex: Barometric formula

The air pressure P at a height h is equal to the weight mg of the air column, which at this height rests on an (imaginary) horizontal base divided by the base area A of the column [m = m(h): mass of the air column, neglect the curvature of the Earth and the height dependence of the temperature]. Therefore, we have for the change dP of the pressure upon a small change of height dh, with the local density  $\rho = \rho(h)$ :

$$dP = \frac{g \, dm}{A} = \frac{g\rho \, dV}{A} = -g\rho \, dh \;. \tag{1.36}$$

Here dV = -A dh is the change in volume of the air column (located above the base). The air should be treated approximately as a substance with a uniform molar mass  $\tilde{M}$ .

a. Show with the help of the ideal gas equation that Eq. (1.36) can be cast into the form dP = -kP dh under the given conditions with the constant k. Which is the expression for k?

b. What is the integral relationship P = P(h)? At what height h is the air pressure at T = 273 K and  $\tilde{M} = 29$  g/mol only half the size of P(0)?

c. What is the air pressure on the Mont Blanc (4794 m) and the Mount Everest (8848 m) at T = 273 K as compared to P(0) at sea level? How big is the pressure difference  $\Delta P$  compared to normal zero on the Tübingen market place (h = 341 m)?

#### 1.1.4.4 Ex: Barometric formula

The barometric height formula is usually derived assuming constant temperature. Now suppose that the temperature depends on the height h above the surface of the Earth according to the relationship  $T = T_0/(1 + \alpha h)$ .

a. Show that the pressure p then must satisfy the following differential equation,

$$\frac{dP}{dh} = -\frac{mg}{k_{\rm B}T_0}(1+\alpha h)P \; .$$

b. Find the solution to this differential equation. What is the sign of the constant  $\alpha$ ? Is the pressure at a fixed height larger or smaller than the value resulting from the height formula at a fixed temperature?

#### 1.1.4.5 Ex: Depth gauge

You want to build a depth gauge for diving operations and take advantage of the compressibility of air. To do this, you take a glass cylinder with a movable flask (volume V = Ax, footprint A) and a millimeter scale located in the flask. To what water depth h can the device deliver the targeted measuring accuracy of  $\pm 1 \text{ m}$ , if the piston position x can be read with an accuracy of  $\pm 1 \text{ mm}$  and  $x(P_0) = 0.2 \text{ m}$  at the water surface?

#### 1.1.4.6 Ex: Scuba diving

A diver is at a water depth of  $h_0$  and breathes air from a compressed air bottle. When exhaling, he creates (spherical) air bubbles with the volume  $V_0$ . Assume that the surface water temperature is  $T_1$  and decreases evenly to a depth of  $h_0$  by an amount of temperature  $\alpha$  per meter.

a. Assume a constant water density  $\rho$  and calculate the pressure P depending on the water depth at an atmospheric pressure  $P_1$ .



Figure 1.11: Jacques Mayol

b. Calculate the volume of the bubbles as a function of water depth. How big is the volume just below the water surface? Why is it important for the diver to exhale continuously as he ascends?

Numerical values: Water depth  $h_0 = 40 \text{ m}$ ,  $V_0 = 1 \text{ cm}^3$ ,  $T_1 = 20 \text{ °C}$ ,  $\alpha = 0.2 \text{ °C/m}$ ,  $\rho = 1 \text{ kg/L}$ , and  $P_1 = 1013 \text{ hPa}$ .

#### 1.1.4.7 Ex: Particle collisions with a container

How many particle collisions Z does a wall surface  $A = 1 \text{ dm}^2$  experience in  $\Delta t = 1 \text{ s}$  at T = 298 K and P = 1 bar through the particles of an ideal gas, if  $\langle |v_x| \rangle$ , the mean value of the particle velocity in the x direction, has the value 330 m/s?

**Hint:** Imagine a cuboid box in an xyz coordinate system and assume the wall surface of interest as one of the cuboid surfaces perpendicular to the x-axis. The width of the box is  $\Delta x$ , so its volume is  $V = A \cdot \Delta x$ . There is a simple relationship for the mean number  $\langle \nu_x \rangle$  of impacts that a single particle does exert on the wall within a time  $\Delta t$  depending on  $\Delta x$ ,  $\Delta t$  and  $\langle |v_x| \rangle$ . To get Z you have to consider that the gas contains N particles.

#### 1.1.4.8 Ex: Kinetic pressure

A closed box with end face A and side length L is divided into two equal halves by a movable plate (see figure). Both halves contain one mole of helium under a pressure of  $P_0$ . The movable plate is now shifted to the right by the distance x. The shift takes place at constant temperature T = 20 °C.

a. Give the volume of the right or left sub-box as a function of x. Give the pressure in the right or left sub-box as a function of x.

b. Calculate the work W that needs to be done to move the plate from x = 0 to x = L/4. Specify W in Joules.

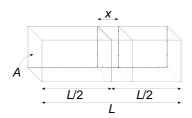


Figure 1.12: Ideal gas in a box.

#### 1.1.4.9 Ex: Bi-metal

Two bars of different materials, with lengths, Young's modules and thermal expansion coefficients given respectively by  $L_1$ ,  $L_2$ ,  $Y_1$ ,  $Y_2$ ,  $\alpha_1$ , and  $\alpha_2$ , are pinched between two walls, as shown in Fig. 1.13. Calculate the distance traveled by the junction point of the bars when the system is heated by an amount  $\Delta T$ . What is the tension on the bars?

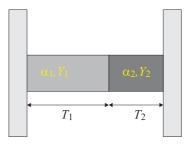


Figure 1.13:

#### 1.1.4.10 Ex: Bi-metal

In the sketched construction two thin metal strips with different linear expansion coefficients (aluminum and copper)  $\alpha_{Al} = 24 \cdot 10^{-6} \,\mathrm{K}^{-1}$  and  $\alpha_{Cu} = 17 \cdot 10^{-6} \,\mathrm{K}^{-1}$  are connected to each other by  $L = 10 \,\mathrm{cm}$  bars so that they have a fixed distance  $d = 1 \,\mathrm{mm}$ . When the temperature increases, the two strips expand so that they form circular segments with different radii, as shown in the figure. An angle of the circle segment of  $\phi = 1^{\circ}$  is measured. How big is the temperature increase?

#### 1.1.4.11 Ex: Linear expansion

The length of a 10 cm long spacer made of quartz glass with linear expansion coefficient  $\alpha_1 = -1 \text{ cm/m}/^{\circ}\text{C}$  is to be kept constant by using a spacer made of Invar steel with a linear expansion coefficient  $\alpha_1 = 10 \text{ cm/m}/^{\circ}\text{C}$ . How long must the spacer be?

#### 1.1.4.12 Ex: Thermal expansion

Consider a solid body with momentum of inertia I. Show that due to a small temperature variation  $\Delta T$ , this momentum varies by  $\Delta I = 2\alpha\Delta T$ , where  $\alpha$  is the linear

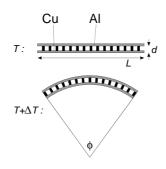


Figure 1.14: Bimetal.

expansion coefficient. With this result, calculate how much the period of a physical pendulum varies when subject to a temperature variation  $\Delta T$ .

#### 1.1.4.13 Ex: Heat capacity and energy of air

a. How many air molecules are in one kilogram of air, knowing that air has the relative molecular mass  $m_{\rm air} \approx 29u$ .

b. Supposing air is essential composed of oxygen and nitrogen, what is are the relative abundances of both elements.

c. Estimate the molar and specific heat capacities of air.

d. Calculate the kinetic energy as well as the average molecular velocity in 1 kg of air at T = 300 K.

#### 1.1.4.14 Ex: Calorimetry

a. A calorimeter initially contains a volume of  $V_1 = 100 \,\mathrm{mL}$  of water in thermal equilibrium with the calorimeter at temperature  $T_1 = 15 \,^{\circ}\mathrm{C}$ . Now we add a volume  $V_2 = 100 \,\mathrm{mL}$  of water at temperature  $T_2 = 40 \,^{\circ}\mathrm{C}$ . After reaching thermal equilibrium again, the temperature becomes  $T_{\rm f} = 25 \,^{\circ}\mathrm{C}$ . What is the heat capacity of the calorimeter?

b. Starting from the final condition of the previous item, we add to the calorimeter a metallic body with mass  $m_3 = 80$  g and temperature  $T_3 = 90$  °C. After reaching thermal equilibrium again, the temperature becomes  $T_{\rm ff} = 35$  °C. What is the specific heat of the body?

#### 1.1.4.15 Ex: Thermal conduction

Show that the thermal current in a substance of conductivity K located between the surfaces of two concentric spheres is given by:

$$\frac{dQ}{dt} = H = (T_1 - T_2) \frac{4\pi k r_1 r_2}{r_2 - r_1} ,$$

where  $r_1$  and  $r_2$  are respectively the radii of the inner and outer surfaces and  $T_1 > T_2$ .

#### 1.1.4.16 Ex: Thermal conduction

A bar with thermal expansion coefficient  $\alpha$  and Young's modulus  $Y\left(\frac{F}{A} = Y\frac{\Delta L}{L}\right)$  is stuck between two walls, as shown in Fig. 1.15. Calculate the stress in the bar when the temperature is increased by  $\Delta T$ .



Figure 1.15:

#### 1.1.4.17 Ex: Thermal conduction

Find the temperature gradient and thermal current in a bar of conductivity K, length L and irregular cross section, as shown in Fig. 1.16.

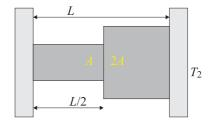


Figure 1.16:

#### 1.1.4.18 Ex: Tramway

A tram with mass  $m_{\rm B} = 12500 \,\text{kg}$  brakes from a speed  $v = 57.6 \,\text{km/h}$  to standstill. What is the temperature of the eight cast iron brake blocks when the mass of each block is 9.0 kg and 60% of the kinetic energy flows into the heating of the blocks?

### **1.2** Canonical formulation of thermodynamics

Thermodynamics is different from other physical theories, such as classical mechanics, electrodynamics or quantum mechanics, in the sense that it describes phenomena emerging from the presence of large numbers of identical (microscopic) subsystems, which are absent in the individual subsystems, in particular the tendency of large (macroscopic) systems to evolve towards certain equilibrium states. This claim makes thermodynamics pervasive and applicable to all kind of systems that can appear to be completely different. Its task is to provide a way of organizing information on the behavior of systems, generating phase diagrams and data bases on their physical and chemical properties.

Following textbook didactics we approach the area of thermodynamics in two main steps. The first step, outlined in the present chapter 1, is known as *phenomenological thermodynamics*. It ignores the microscopic composition as far as possible. We will, however, see that certain features of the microscopic subsystems can have crucial impact on the macroscopic behavior. This step attempts to structure the macroscopic observations by identifying characteristic physical quantities and formulating laws governing their dynamics.

In the second step, exposed in the subsequent chapter 4, is called *statistical thermo-dynamics*. It aims at explaining the laws found in phenomenological thermodynamics by deriving them from features of the microscopic subsystems. In particular, some subsystems are small (or cold) enough to behave according to the rules of quantum mechanics, and this can have an important impact on the macroscopic behavior. This is studied in the field of quantum statistics exposed in Sec. 4.2.

The methods introduced in the first two chapters will be illustrated with simple examples (mainly ideal gases and solids). In Chp. 2 we apply them to complex real systems, e.g. multi-component, heterogeneous, or chemically interacting systems.

#### 1.2.1 Tackling thermodynamic systems

The subject of thermodynamics are many-body *systems* the properties of which are characterized by physical quantities, called *thermodynamic variables*, and their *relationships*. We will now attempt to structure the fundamental concepts of the field following the textbook of DeHoff [12].

#### 1.2.1.1 Classification of thermodynamic systems

Before starting to tackle a new unknown system, trying to characterize all of its properties, it is always a good idea to classify them in order to identify those properties which are essential for the information we want to extract from the system. This prevents a waste of efforts into gathering irrelevant data and provides a guideline for the system's characterization. In general a system can be

- 1. unary or multicomponent (e.g. a gas of pure argon or atmospheric air),
- homogeneous or heterogeneous (e.g. a single phase or two coexisting phases like water and vapor),
- 3. *closed* or *open* (e.g. isolated from environment or exchanging energy or particles),
- 4. *non-reacting* or *reacting* (e.g. the molecules of a two-component system may react to form a third component),
- 5. otherwise *simple* or *complex*.

At first we will exemplify the introduced concepts mostly restricting to unary, homogeneous, closed, non-reacting, otherwise simple systems. In later sections, we will turn our attention to complex systems.

#### **1.2.1.2** State functions and process variables

Thermodynamic variables fall into two distinct classes, *process variables* and *state functions*.

The state of stationary thermodynamic systems may be expressed by *state functions* (or state variables), whose values only depend upon the current state of the system. The most common ones are temperature, pressure, entropy, volume, particle number, chemical potential, and internal energy,

$$T, S, P, V, N, \mu$$
 (1.37)

The pressure and volume may be replaced by other mechanical variables. Their equilibrium dynamics is confined to trajectories obeying so-called *state equations*, that is, functional relationships such as,

$$f(T, S, P, ...) = 0 , (1.38)$$

or their illustration in phase diagrams, such as the one shown in Fig. 1.2. Such state equations are obviously extremely useful, as they allow to abstract from the physical process which led to a particular state of a system, and which might be very complicated. In fact, their discovery represents one of the major achievements of thermodynamics.

In contrast to state functions, the values of *process variables* depend upon the path followed by the process. Consequently, they only have a meaning for changing systems, i.e. for systems traversing a sequence of different states. The process variables fall into two categories, *mechanical work* and *exchanged heat*,

$$\delta Q, \delta W$$
 . (1.39)

The concept of *work* is developed in classical mechanics as the path integral over a force acting on a body along a given path,  $W = \int_{\mathcal{S}} \mathbf{F}(\mathbf{s}) \cdot d\mathbf{s}$ , and it can be brought into the context of thermodynamics considering, e.g. a piston working against the pressure of a confined gas, as illustrated in Fig. 1.3. Work depends on changes  $d\mathbf{s}$  and thus cannot be associated with stationary systems. Any of the forces known in physics, inertial forces in accelerated or rotating systems, electromagnetic forces, or molecular forces, can work.

Work is associated with a displacement of macroscopic matter, e.g. the movement of a piston. Systems may, however, exchange energy without net displacement of masses via the exchange of heat. By itself the notion of a 'quantity of heat' in a system is meaningless. Only the amount of heat exchanged with another system in a given process can be quantified.

#### 1.2.1.3 Extensive and intensive properties

State functions can further be classified into extensive and intensive variables of the system. To understand the difference, we imagine the system under consideration subdivided into smaller, identical and not interconnected subsystems. Now, an *intensive variable* describes a *global property*, i.e. a property that does not depend on the system size or the amount of material in the system, for example, temperature

or the hardness of an object. No matter how small a diamond is cut, it maintains its intrinsic hardness. Intensive variables are those which can be represented as a *field*, such as the local temperature variation  $T(\mathbf{r})$  across the system or the pressure variation in the barometric formula. Nevertheless, intensive properties can also be derived from extensive ones via the concept of *densities*, e.g. the local particle density  $n(\mathbf{r}) \equiv dN/dV$ . In general, the ratio of two extensive properties is scale-invariant and hence an intensive property.

Examples of intensive parameters are: the chemical potential, concentration, density (or specific gravity), ductility, elasticity, electrical resistivity, hardness, magnetic field, magnetization, malleability, melting point and boiling point, molar absorptivity, pressure, specific energy.

By contrast, an *extensive variable* adds up when independent, non-interacting subsystems are combined. The property is proportional to the amount of material in the system. For example, both the mass and the volume of a diamond are directly proportional to the amount that is left after cutting it from the raw mineral. Mass and volume are extensive properties. An extensive variable characterizes the system as a whole, e.g. the volume of a recipient, the number of enclosed particles, the internal energy or the entropy.

In uniform systems the value of intensive variables does not change, so that the system is characterized by a unique value. This is useful for the description of systems in equilibrium. However, it does not mean that intensive quantities turn into extensive ones. Intensive properties cannot exclusively depend on extensive ones. For example, in the ideal gas equation extensive and intensive quantities are interrelated in such a way that the two intensive quantities  $P = P(\mathbf{r})$  and  $T = T(\mathbf{r})$  are proportional to each other. Extensive properties can be expressed as integrals of intensive ones over the extend of the system, e.g.  $N = \int_V n(\mathbf{r}) d^3r$ .

Examples of extensive parameters are: energy, entropy, Gibbs energy, length, mass, particle number, momentum, number of moles, volume, magnetic moment, electrical charge, weight.

#### 1.2.1.4 Classification of thermodynamic relationships

The thermodynamic variables characterizing a system, the state function as well as the process variables, are interrelated by mathematical expressions, and the apparatus of thermodynamics allows to generate connections between new sets of variables, thus leading to an unmanageable number of expressions. It is thus helpful to introduce a classification of thermodynamic relationships into

- 1. *thermodynamic laws* forming the physical basis for all other relations;
- 2. *definitions* of new quantities expressed in terms of previously formulated variables with the motivation of simplifying the description of specific classes of systems;
- 3. *coefficient relations* between differential forms emerging from the description of changes in state function;
- 4. *Maxwell relations* relating second derivatives to one another and reflecting the fact that the order of differential operators can be switched; and finally

#### 22 CHAPTER 1. FOUNDATIONS AND MATHEMATICAL FORMALISM

5. *equilibrium conditions*, which are sets of equations describing the relationships between state functions to be satisfied in a system at equilibrium and used for establishing maps and phase diagrams.

The concept of equilibrium is central to thermodynamics. It describes a situation in which a system coupled to an environment *does not change its state autonomously*. The situation is expressed by a set of equations called equilibrium conditions, relating internal properties of the system.

Example 4 (Thermodynamic relationships): Examples for definitions are,

$$H \equiv E + PV$$
 or  $C_P \equiv \left(\frac{\partial E}{\partial T}\right)_{N,P}$ 

An example for a coefficient relation emanating from the real gas equation  $T = T(P, V) = \frac{1}{Nk_{\rm B}}(P + P^*)(V - V^*)$  is,

$$dT = AdP + BdV = \left(\frac{\partial T}{\partial P}\right)_V dP + \left(\frac{\partial T}{\partial V}\right)_P dV = \frac{V - V^*}{Nk_{\rm B}}dP + \frac{P + P^*}{Nk_{\rm B}}dV \;.$$

An example for a Maxwell relation using the above example is,

$$\left(\frac{\partial A}{\partial V}\right)_P = \left(\frac{\partial}{\partial V} \left(\frac{\partial T}{\partial P}\right)_V\right)_P = \left(\frac{\partial}{\partial P} \left(\frac{\partial T}{\partial V}\right)_P\right)_V = \left(\frac{\partial B}{\partial P}\right)_V$$

Finally, an example for an equilibrium condition considering a mixture of two gases 1 and 2, is the request that their temperatures be equal,  $T_1 = T_2$ .

#### 1.2.2 The laws of thermodynamics

The laws of thermodynamics are highly condensed expressions forming the basis of empirical thermodynamics. Although not deduced from fundamental principles, they are universal, general, and pervasive. Before discussing them in detail, let us enunciate them altogether:

0. The zeroth law affirms that two systems each one in thermal equilibrium with a third are in equilibrium themselves,

$$T_1 = T_2 \land T_2 = T_3 \implies T_1 = T_3$$
. (1.40)

1. The first law states that the total energy is always conserved,

$$dE = \delta Q + \delta W . \tag{1.41}$$

2. The second law states that the entropy of any closed system goes always increasing,

$$dS \ge 0 \ . \tag{1.42}$$

3. The third law states that for  $T \to 0$ , the entropy difference between systems connected by a reversible process vanishes,

$$\lim_{T \to 0} S = 0 \ . \tag{1.43}$$

This last law has its origins in quantum mechanics.

#### 1.2.2.1 The 0th law of thermodynamics

The zeroth law is a necessary assumption for the existence of a temperature scale for all substances in nature and provides an absolute measure of their tendencies to exchange heat, as already discussed in Sec. 1.1.3.

#### 1.2.2.2 The 1st law of thermodynamics

According to the first law of thermodynamics, there is a property of the universe, called energy, which cannot change no matter what process occurs. The energy can, however, change its appearance (e.g. between kinetic, potential of internal energy), or be exchanged between subsystems or between a system and its environment across the system's boundaries. Hence, defining a thermodynamic state function called *internal energy* E of the system, the first laws states that this quantity can only increase by working on the system or by transferring heat to it. Put in this way, the statement also fixed the sign convention, see Fig. 1.17.

It its mathematical formulation the differential d represents a change in a state function, while the prefix  $\delta$  just denotes an infinitesimal quantity of work or heat, but cannot be considered a differential: There is no mathematical state function W or Qof which dW or dQ could be a differential.

Despite its fundamental importance, in its form (1.41) the first law is not ready for use in practical applications, because it does not tell us how to evaluate  $\delta W$  or  $\delta Q$ .

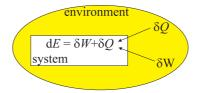


Figure 1.17: Any change of a system's internal energy is due to either work done on it or heat transferred through its borders.

#### 1.2.2.3 The 2nd law of thermodynamics

Many processes in nature are irreversible. Although no fundamental law of physics prevents heat to flow from cold to hot places or mixed gases to spontaneously separate into the components, this is never observed. Time seems to flow in one direction. The second law of thermodynamics distills this aspect of experience and states it succinctly and quantitatively, albeit abstractly, introducing a state function called *entropy.* When summed up for a system and its surroundings, the entropy always increases  $^{1}$ .

While the second law postulates that any closed system always produces (or maintains) entropy  $\Delta S_{\text{prod}}$ , this does not preclude entropy reduction for this system, provided the entropy can be removed from the system via transfer  $\Delta S_{\text{trans}}$  through its boundaries faster than being produced. The net entropy balance of the system is then,

$$\Delta S_{\text{syst}} = \Delta S_{\text{prod}} + \Delta S_{\text{trans}} \le 0 . \qquad (1.44)$$

Indeed, many practical applications are based on entropy reduction in subsystems, e.g. lasers. Since entropy transfer between a system and its environment does not change the overall entropy balance, the total entropy production of the universe, consisting of the system plus its environment, must remain positive  $^2$ .

The concept of irreversibility is intrinsically connected to the notion of spontaneous breaking of time reversal symmetry, which plays a fundamental role e.g. in quantum optics of open systems. Let us consider an atomic two-level system interacting with a light mode. While coherent processes, such as absorption and stimulated emission of a photon, maintain irreversibility, spontaneous emission into the reservoir of electromagnetic vacuum modes cannot be undone. The size of the phase space potentially occupied by the spontaneously emitted photon is simply too large to yield any reasonable probability for spontaneous reabsorption.

Processes linking systems with a relatively small number of degrees of freedom to much larger systems are called *dissipative*, and the rate of entropy production is a quantitative measure for this dissipation. It not only depends on the strength of the dissipation, but also on how far away the system is from equilibrium: the closer to equilibrium, the smaller dissipation. A quantitative treatment of the correlation between dissipation and distance from equilibrium is, however, very complicated.

For processes sufficiently slow never to move away very far from equilibrium the entropy production is correspondingly small. It completely vanishes, when the system is infinitesimally close to equilibrium, for example, exerting work in incremental steps or adding heat in incremental portions always allowing the system to equilibrate before applying the next change. Systems undergoing such processes can change their entropy only via exchange with other systems, and as no entropy is produced they are reversible. Obviously, the concept of reversibility represents an idealization, since any real process is afflicted with dissipation.

In contrast, systems undergoing quick drastic changes instantaneously deviate from equilibrium and transiently occupy states, in which entropy is produced, before they return to equilibrium. Such processes are irreversible.

For reversible processes the *process variables* are readily calculated, since each intermediate state (red dashed line in Fig. 1.18) is described by just a few state functions, e.g. temperature or pressure. In contrast, this is very complicated for irreversible processes carrying the system to a state whose state functions depend on the trajectory on which the state was reached.

On the other hand, *changes of state functions* are easy to calculate also for irreversible processes, since these only depend on the initial and final states. Thus,

<sup>&</sup>lt;sup>1</sup>Note that the sign of entropy increase is fixed by convention.

<sup>&</sup>lt;sup>2</sup>We may formulate a continuity-type equation for entropy density and entropy flow.




Figure 1.18: Illustration of (blue) an irreversible process forced through an inhomogeneous parameter landscape and (red) a reversible sequence of infinitesimal irreversible processes following a given path. As long as the infinitesimal processes do not recede much from equilibrium (dashed red line), entropy production can be neglected.

changes in state functions for a given complex irreversible process may be calculated by substituting the process by a reversible one. E.g. in Fig. 1.18 instead of following solid red lines, we substitute them by dashed red lines connecting the same initial and final states. This procedure illustrates the fundamental role of state functions and reversible processes in thermodynamics.

Let us now analyze entropy transfer for reversible processes. Let  $\delta Q_{\rm rev}$  be the heat absorbed in an infinitesimal step and T the temperature of the system. Now, although  $\delta Q_{\rm rev}$  is a process variable,  $\delta Q_{\rm rev}/T$  is the differential of a state function, that is, the state function for an infinitesimal process. To prove this, it is sufficient to show that for a general cyclic process, such as the Carnot cycle, the path integral

$$\oint \frac{\delta Q_{\rm rev}}{T} = 0 \tag{1.45}$$

vanishes. The state function  $\delta Q_{\rm rev}/T$  is defined to be the *entropy*,

$$\delta Q_{\rm rev} = T dS$$
 (1.46)

The expression allows us to evaluate the heat absorbed during a reversible process by integrating a combination of two state functions,  $Q_{rev} = \oint T dS$ . Note, that  $Q_{rev}$  still depends on the path and thus remains a process variable.

Since entropy is a state function, the entropy change for a process can not depend on whether the process is reversible or not. That is,

$$\Delta S_{\rm rev} = \oint \frac{\delta Q_{\rm rev}}{T} = \Delta S_{\rm irr} \ . \tag{1.47}$$

However, an irreversible process will also produce entropy,

$$\Delta S_{\rm rev} = \Delta S_{\rm irr, trans} + \Delta S_{\rm irr, prod} , \qquad (1.48)$$

with  $\Delta S_{\rm irr,prod} > 0$ . Associating the irreversible entropy change not due to entropy production with irreversible heat transfer, we find,

$$\Delta S_{\rm irr,trans} = \oint \frac{\delta Q_{\rm irr}}{T} < \oint \frac{\delta Q_{\rm rev}}{T} = \Delta S_{\rm rev} , \qquad (1.49)$$

which means that the maximum heat transport is observed for reversible processes. Or in other words, heat transfer becomes irreversible in the presence of losses causing entropy production.

An analogous treatment can also be done for work. We express reversible work by a combination of state functions,

$$\delta W_{\rm rev} = -PdV \quad . \tag{1.50}$$

Combining the first and second law of thermodynamics Eqs. (1.41), (1.46), and (1.50), we find for reversible processes,

$$dE = TdS - PdV (1.51)$$

#### 1.2.2.4 The 3rd law of thermodynamics

Experiments have shown that temperature, as defined in Sec. 1.1.1, does not go below a certain value, consequently identified as *absolute zero temperature*. Experiments have also shown that all substances in any thermodynamic state have the same entropy at T = 0. This finding motivates the choice of setting the entropy at absolute zero temperature to zero,

$$S(T \to 0) \to 0 \quad . \tag{1.52}$$

**Example 5** (*Entropy change in chemical reactions*): Experimentally, the process of heating from T = 0 a mixture of two atomic species to a temperature where they react to form molecules and then cooling the molecules down back to T = 0 is found not to produce entropy, although the initial substances are different from the final ones. This fact can be exploited for the determination of the entropy balance in chemical reactions. For example, given that the absolute entropy at 298 K for the substances Al, O<sub>2</sub>, and Al<sub>2</sub>O<sub>3</sub> are, respectively,

$$S_{\rm A1} = 28.3 \,{\rm J/mol} \,{\rm K}$$
,  $S_{\rm O_2} = 205.03 \,{\rm J/mol} \,{\rm K}$ ,  $S_{\rm A1_2O_3} = 51.1 \,{\rm J/mol} \,{\rm K}$ ,

together with the stoichiometrically balanced reaction,  $2Al + \frac{3}{2}O_2 = Al_2O_3$ , yields the entropy change,

$$\Delta S = S_{\text{Al}_2\text{O}_3} - (2S_{\text{Al}} + \frac{3}{2}S_{\text{O}_2}) = -313.19 \text{ J/mol K}$$

# **1.2.3** Thermodynamic potentials

With the statements outlined in Secs. 1.2.1 and 1.2.2 we have laid the foundations of a conceptual world of thermodynamics. Now, we need to show how to use it in practice.

So far we defined the *process variables* 

$$Q, W \tag{1.53}$$

and the state functions

$$P, V, T, S, E \tag{1.54}$$

appearing in the laws of thermodynamics. In very simple systems, being in equilibrium with themselves and with the environment, the state is completely fixed by *two* state variables. This means that, if two of the five enumerated state functions are known, all others can be expresses as their functions, for example, V = V(T, P) or E = E(S, V)for an ideal gas consisting of exactly N particles.

Furthermore, we already got in contact with *material variables*, such as thermal expansion, compressibility, heat capacity at constant pressure or at constant volume,

$$\alpha, \kappa, C_P, C_V . \tag{1.55}$$

These material properties may also depend on temperature or pressure. For a given substance the state equations can be computed from those properties.

The general procedure to tackle a problem is the following:

- 1. Identify the properties of the system about which information is available. These are the independent variables, for example, T and P.
- 2. Identify the properties of the system about which information is requested. This property is a dependent variable, which means that it is a function of the independent variables, for example, V = V(T, P).
- 3. Such functions will necessarily contain material properties, which will have to be looked up from data bases.

The crucial step in this procedure is evidently the second one, which consists in finding the appropriate state function.

Another class of thermodynamic relationships, falling under the category of definitions, is the introduction of state functions with the dimension of energy known as *thermodynamic potentials*. Apart from internal energy, the potentials used in canonical ensembles are the enthalpy, the Helmholtz free energy, and the Gibbs free energy,

$$E, H, F, G$$
. (1.56)

Which one of the defined potentials is used as a state function in a particular problem is, in principle, arbitrary. However, some processes are easier to describe in terms of particular potentials. Before we define them below, let us present a useful mathematical framework facilitating the conversion between state functions called *Legendre transform*.

# 1.2.3.1 Legendre transform in thermodynamics

Assume that for a system characterized by three state variables (X, Y, Z) we know the state function W = W(X, Y, Z), so that for given system parameters (A, B, C), we know how the system will evolve upon a set of variations (dX, dY, dZ),

$$dW = \left(\frac{\partial W}{\partial X}\right)_{Y,Z} dX + \left(\frac{\partial W}{\partial Y}\right)_{X,Z} dY + \left(\frac{\partial W}{\partial Z}\right)_{X,Y} dZ$$
  
$$\equiv AdX + BdY + CdZ$$
 (1.57)

The partial derivatives A, B, C are evaluated assuming that the derived quantities do not depend on other variables. Since the order of the derivatives can be inverted, we know,

$$\begin{pmatrix} \frac{\partial A}{\partial Y} \end{pmatrix}_{X,Z} = \left( \frac{\partial}{\partial Y} \left( \frac{\partial W}{\partial X} \right)_{Y,Z} \right)_{X,Z} = \left( \frac{\partial}{\partial X} \left( \frac{\partial W}{\partial Y} \right)_{X,Z} \right)_{Y,Z} = \left( \frac{\partial B}{\partial X} \right)_{Y,Z} \quad (1.58)$$
$$\begin{pmatrix} \frac{\partial A}{\partial Z} \end{pmatrix}_{X,Y} = \left( \frac{\partial}{\partial Z} \left( \frac{\partial W}{\partial X} \right)_{Y,Z} \right)_{X,Y} = \left( \frac{\partial}{\partial X} \left( \frac{\partial W}{\partial Z} \right)_{X,Y} \right)_{Y,Z} = \left( \frac{\partial C}{\partial X} \right)_{Y,Z} \quad ,$$

and analogously for all other second derivatives. Applied to thermodynamic systems these expression are called *Maxwell relations*.

Now, we want to predict how the system will evolve when a different set of variations is applied, for instance (dA, dY, dZ). To solve the problem we first define a new state function V = V(A, Y, Z) via,

$$V \equiv W - AX$$
 (1.59)

This substitution is called *Legendre transform*. The new differential is,

$$dV = dW - AdX - XdA = -XdA + BdY + CdZ$$
(1.60)  
=  $\left(\frac{\partial V}{\partial A}\right)_{Y,Z} dA + \left(\frac{\partial V}{\partial Y}\right)_{A,Z} dY + \left(\frac{\partial V}{\partial Z}\right)_{A,Y} dZ ,$ 

and each of these three partial derivatives has a physical meaning. The thermodynamic potentials introduced in the next section will exemplify the procedure. Do the Exc. 1.2.8.1.

Useful mathematical identities when working with partial derivatives are,

$$\left(\frac{\partial X}{\partial Z}\right)_{Y}\left(\frac{\partial Z}{\partial X}\right)_{Y} = 1 \quad , \quad \left(\frac{\partial Z}{\partial X}\right)_{Y}\left(\frac{\partial X}{\partial Y}\right)_{Z}\left(\frac{\partial Y}{\partial Z}\right)_{X} = -1 \; . \tag{1.61}$$

#### 1.2.3.2 Internal energy

Let us return to simple systems described by only two independent state variables, for example, a unary gas with a fixed amount of atoms.

The first thermodynamic potential is the *internal energy*,

$$\boxed{E}, \qquad (1.62)$$

for which we already formulated the combined first and second law of thermodynamics (1.51),

$$dE = TdS - PdV . (1.63)$$

Without heat production, dS = 0, and work done, dV = 0, the internal energy of a systems remains unchanged, dE = 0.

#### 1.2.3.3 Enthalpy

The energy function called *enthalpy* is defined as,

$$H \equiv E + PV \quad . \tag{1.64}$$

With the expression (1.63) the differential enthalpy becomes,

$$dH = dE + PdV + VdP = TdS + VdP . (1.65)$$

It has the same level of generality as the combined first and second laws.

Historically, the enthalpy was introduced to simplify the description of heat engines taken through cycles at atmospheric pressure, dP = 0. For isobaric processes in simple systems,  $dH_P = TdS_P = \delta Q_{\text{rev},P}$ , the enthalpy provides a direct measure of the reversible heat exchange of the engine with the environment.

# 1.2.3.4 Helmholtz free energy

The energy function called *Helmholtz free energy* is defined as,

$$F \equiv E - TS \quad . \tag{1.66}$$

With the expression (1.63) the differential enthalpy becomes,

$$dF = dE - TdS - SdT = -SdT - PdV . (1.67)$$

It has the same level of generality as the combined first and second laws.

This function was devised to simplify the description of processes occurring at a fixed (if necessary stabilized) temperature, dT = 0. For isothermal processes in simple systems,  $dF_T = -PdV_T = \delta W_{rev,T}$ , the Helmholtz free energy reports the total reversible work done on the system.

#### 1.2.3.5 Gibbs free energy

The energy function called *Gibbs free energy* is defined as,

$$G \equiv E + PV - TS \quad . \tag{1.68}$$

With the expression (1.63) the differential enthalpy becomes,

$$dG = dE + PdV + VdP - TdS - SdT = -SdT + VdP .$$

$$(1.69)$$

It has the same level of generality as the combined first and second laws.

This function was introduced to simplify the description of processes occurring at both temperature, dT = 0, and constant pressure, dP = 0. For isobaric and isothermal processes in simple systems,  $dG_{T,P} = 0$ . But in systems undergoing phase transformations or chemical reactions, the Gibbs free energy yields the total work other than mechanical work,  $dG_{T,P} = \delta W_{T,P}^{\text{non-mech.}}$ .

#### **1.2.3.6** Summary of thermodynamic potentials for canonical ensembles

The following list summarizes the *thermodynamic potentials* for *canonical ensembles*, which are the total energy E, the free enthalpy H, the Helmholtz free energy F, and the Gibbs free energy G,

		$\delta Q_{\rm rev} = T dS$	
		$\delta W_{\rm rev} = -PdV$	
$E = Q_{\rm rev} + W_{\rm rev}$	$\implies$	dE = TdS - PdV	(1, 70)
H = E + PV	$\implies$	dH = TdS + VdP	(1.70)
F = E - TS	$\implies$	dF = -SdT - PdV	
G = E + PV - TS	$\implies$	dG = -SdT + VdP	

# 1.2.3.7 Material properties

30

Database variables are defined as conditional derivatives of the state functions or thermodynamic potentials. Mechanical properties such as the *compressibility*  $\kappa$ , the *thermal expansion coefficient*  $\alpha$ , and the *stress coefficient*  $\beta$  are prominent examples. In the case of a single substance system, they are defined by,

$$\kappa = -\frac{1}{V} \left( \frac{\partial V}{\partial P} \right)_T \quad , \quad \alpha = \frac{1}{V} \left( \frac{\partial V}{\partial T} \right)_P \quad , \quad \beta = \frac{1}{P} \left( \frac{\partial P}{\partial T} \right)_V \right]. \tag{1.71}$$

Table 1.1 lists the coefficient for several materials.

**Example 6** (*Links between material properties*): Maxwell's relations applied to the thermal expansion coefficient and the compressibility defined in (1.71) immediately tell us,

$$\left(\frac{\partial \alpha}{\partial P}\right)_T = \left(\frac{\partial \kappa}{\partial T}\right)_P \,, \tag{1.72}$$

for any system.

Furthermore, using the rules (1.61) we calculate,

$$1 = -\left(\frac{\partial V}{\partial P}\right)_T \left(\frac{\partial P}{\partial T}\right)_V \left(\frac{\partial T}{\partial V}\right)_P = -\frac{\left(\frac{\partial V}{\partial P}\right)_T \left(\frac{\partial P}{\partial T}\right)_V}{\left(\frac{\partial V}{\partial T}\right)_P} = \frac{\kappa V \ \beta P}{\alpha V} \ .$$

Hence,

$$\alpha = \kappa \beta P \ . \tag{1.73}$$

That is, the stress coefficient is not an independent quantity, but depends on thermal expansion coefficient and the compressibility.

Thermal properties are grasped by the concept of *heat capacity*. This quantity is measured via the temperature rise of a substance due to reversible absorption of a defined quantity of heat. Since heat is a process variable, the heat capacity measurement will depend on the circumstances, i.e. whether the pressure is kept constant during the measurement or the volume. The heat capacity will be for the respective cases,

$$C_P \equiv \left(\frac{\delta Q_{\rm rev}}{dT}\right)_P$$
 or  $C_V \equiv \left(\frac{\delta Q_{\rm rev}}{dT}\right)_V$  (1.74)

Using the relationships listed in (1.70), we find immediately,

$$C_P = T\left(\frac{\partial S}{\partial T}\right)_P = \left(\frac{\partial H}{\partial T}\right)_P \quad \text{or} \quad C_V = T\left(\frac{\partial S}{\partial T}\right)_V = \left(\frac{\partial E}{\partial T}\right)_V .$$
 (1.75)

For a system held at constant pressure, absorption of heat will lead to both, an increase in temperature but also an expansion of volume, which corresponds to work. For a system held at constant volume, absorption of heat will only increase temperature, hence,  $C_P > C_V$ .

Empirically, the heat capacities are found to depend on temperature. A frequently used interpolation expression giving good results at temperatures above room temperature is,

$$C_P(T) = a + bT + c/T^2 + dT^2 , \qquad (1.76)$$

where the coefficients are listed in Tab. 1.1 for several materials.

# 1.2.3.8 Coefficient and Maxwell relations

The differential forms listed in (1.70) immediately allow to express state functions via partial derivatives of thermodynamic potentials in the following coefficient relations,

$$T = \left(\frac{\partial E}{\partial S}\right)_{V} = \left(\frac{\partial H}{\partial S}\right)_{P} \quad , \quad -S = \left(\frac{\partial F}{\partial T}\right)_{V} = \left(\frac{\partial G}{\partial T}\right)_{P} \quad (1.77)$$
$$-P = \left(\frac{\partial E}{\partial V}\right)_{S} = \left(\frac{\partial F}{\partial V}\right)_{T} \quad , \quad V = \left(\frac{\partial H}{\partial P}\right)_{S} = \left(\frac{\partial G}{\partial P}\right)_{T} .$$

Furthermore, taking the second derivatives of the expressions for the temperature and the pressure, we find,

$$-\left(\frac{\partial P}{\partial S}\right)_{V} = \left(\frac{\partial T}{\partial V}\right)_{S} , \qquad (1.78)$$

and similarly for the other potentials.

# **1.2.4** Strategy for deriving thermodynamic relations

The conceptual framework of terms and definitions erected in the previous sections allows us to derive general equations expressing any state variable as a function of two (for simple systems) other state variables. For complex systems, more free state variables may be necessary. Below we will provide a recipe for a rigorous general procedure.

As a preparation for the employment of the procedure we will express all state variables as functions of temperature T and pressure P, which are the most commonly

used free variables. Once equations for volume V = V(T, P) and entropy S = S(T, P) are found, expressions for the four energy variables as functions of (T, P) readily follow. At the end, we will show how to convert functions of (T, P) into functions of any other pair of variables.

# **1.2.4.1** State variables as functions of T and P

The differential form of the function V = V(T, P) is,

$$dV = AdT + BdP = \left(\frac{\partial V}{\partial T}\right)_P dT + \left(\frac{\partial V}{\partial P}\right)_T dP = \alpha V dT - \kappa V dP , \qquad (1.79)$$

where we used the definitions of the material coefficients (1.71). Analogously, the differential form of the function S = S(T, P) is,

$$dS = A'dT + B'dP = \left(\frac{\partial S}{\partial T}\right)_P dT + \left(\frac{\partial S}{\partial P}\right)_T dP = \frac{C_P}{T}dT - \alpha VdP .$$
(1.80)

For the first coefficient we used the definitions of the heat capacities (1.75). The second coefficient follows from the Maxwell relation applied to the Gibbs free energy differential, dG = -SdT + VdP, yielding,

$$-\left(\frac{\partial S}{\partial P}\right)_T = \left(\frac{\partial V}{\partial T}\right)_P \ . \tag{1.81}$$

Inserting the expressions (1.79) and (1.80) into the differential forms (1.70) and separating the coefficients of the differential dT ad dP, we immediately get,

$V = V(T, P) \implies dV = \alpha V dT - \kappa V dP$	
$S = S(T, P) \implies dS = \frac{C_P}{T} dT - \alpha V dP$	
$E = E(T, P) \implies dE = (C_P - \alpha PV)dT + (\kappa P - \alpha T)VdF$	(1.82)
$H = H(T, P) \implies dH = C_P dT + (1 - \alpha T) V dP$	(1.82)
$F = F(T, P) \implies dF = -(S + \alpha PV)dT + \kappa PVdP$	
$G = G(T, P) \implies dG = -SdT + VdP$	

# 1.2.4.2 Recipe for change of variables

With the results (1.82) we may now devise the following recipe for changing the independent variables,

- 1. Identify the new free and dependent state variables: W = W(X, Y).
- 2. Write the differential form: dW = AdX + BdY.
- 3. Use the Eqs. (1.82) to express dX and dY in terms of the variables dT and dP:

$$dX = \left(\frac{\partial X}{\partial T}\right)_P dT + \left(\frac{\partial X}{\partial P}\right)_T dP \quad , \quad dY = \left(\frac{\partial Y}{\partial T}\right)_P dT + \left(\frac{\partial Y}{\partial P}\right)_T dP \quad , \quad (1.83)$$

where the derivatives are the coefficients of dT and dP in the expressions for dX and dY in (1.82).

4. Insert the expressions for dX and dY into the differential form dW and collect terms:

$$dW = \left[A\left(\frac{\partial X}{\partial T}\right)_P + B\left(\frac{\partial Y}{\partial T}\right)_P\right]dT + \left[A\left(\frac{\partial X}{\partial P}\right)_T + B\left(\frac{\partial Y}{\partial P}\right)_T\right]dP \quad (1.84)$$

5. Obtain W = W(T, P) from (1.82),

$$dW = \left(\frac{\partial W}{\partial T}\right)_P dT + \left(\frac{\partial W}{\partial P}\right)_T dP .$$
 (1.85)

6. By comparison of the coefficients of the equations (1.84) and (1.85),

$$\left(\frac{\partial W}{\partial T}\right)_P = A \left(\frac{\partial X}{\partial T}\right)_P + B \left(\frac{\partial Y}{\partial T}\right)_P \quad , \quad \left(\frac{\partial W}{\partial P}\right)_T = A \left(\frac{\partial X}{\partial P}\right)_T + B \left(\frac{\partial Y}{\partial P}\right)_T \quad . \tag{1.86}$$

7. Solve the set of equations (1.86) by A and B,

$$A = \frac{\left(\frac{\partial W}{\partial P}\right)_T \left(\frac{\partial Y}{\partial T}\right)_P - \left(\frac{\partial W}{\partial T}\right)_P \left(\frac{\partial Y}{\partial P}\right)_T}{\left(\frac{\partial X}{\partial P}\right)_T \left(\frac{\partial Y}{\partial T}\right)_P - \left(\frac{\partial X}{\partial T}\right)_P \left(\frac{\partial Y}{\partial P}\right)_T}, \quad B = \frac{\left(\frac{\partial W}{\partial T}\right)_P \left(\frac{\partial X}{\partial P}\right)_T - \left(\frac{\partial W}{\partial P}\right)_T \left(\frac{\partial X}{\partial T}\right)_P}{\left(\frac{\partial X}{\partial P}\right)_T \left(\frac{\partial Y}{\partial T}\right)_P - \left(\frac{\partial X}{\partial T}\right)_P \left(\frac{\partial Y}{\partial P}\right)_T}, \quad (1.87)$$

**Example 7** (*Relating entropy to temperature and volume*): As an example of the procedure developed in the previous sections, we will now express entropy as a function of temperature and volume.

- 1. The wanted expression is: S = S(T, V).
- 2. Its differential form is: dS = AdT + BdV.
- 3. Substituting dV from (1.82)(i):  $dS = AdT + B(\alpha V dT \kappa V dP)$ .
- 4. Collecting terms:  $dS = (A + B\alpha V)dT B\kappa V dP$ .
- 5. Obtain S = S(T, P) from (1.82)(ii):  $dS = (C_P/T)dT \alpha V dP$ .
- 6. Compare coefficients:  $A + B\alpha V = C_P/T$  and  $-B\kappa V = -\alpha V$ .
- 7. Solve by A and B:  $A = (C_P/T) (\alpha^2 V/\kappa)$  and  $B = \frac{\alpha}{\kappa}$ .

The expression is thus,

$$dS = \left(\frac{C_P}{T} - \frac{\alpha^2 V}{\kappa}\right) dT + \frac{\alpha}{\kappa} dV . \qquad (1.88)$$

**Example 8** (*Relating entropy to pressure and volume*): As second example of the procedure developed in the previous sections, we will now express entropy as a function of pressure and volume.

1. The wanted expression is: S = S(P, V).

- 2. Its differential form is: dS = AdP + BdV.
- 3. Substituting dV from (1.82)(i):  $dS = AdP + B(\alpha V dT \kappa V dP)$ .
- 4. Collecting terms:  $dS = B\alpha V dT + (A B\kappa V) dP$ .
- 5. Obtain S = S(T, P) from (1.82)(ii):  $dS = (C_P/T)dT \alpha V dP$ .
- 6. Compare coefficients:  $B\alpha V = C_P/T$  and  $A B\kappa V = -\alpha V$ .
- 7. Solve by A and B:  $A = \frac{\kappa C_P}{\alpha T} \alpha V$  and  $B = \frac{C_P}{\alpha VT}$ .

The expression is thus,

$$dS = \left(\frac{\kappa C_P}{\alpha T} - \alpha V\right) dP + \frac{C_P}{\alpha T V} dV .$$
(1.89)

# 1.2.5 Ideal gases

34

One of the most common systems to apply thermodynamic concepts are ideal gases, for which we know that they obey the state equation,

$$PV = Nk_{\rm B}T , \qquad (1.90)$$

where we consider for now a fixed number of particles N = const. The thermal expansion coefficient and the compressibility are readily calculated from their definitions (1.71),

$$\begin{aligned} \alpha_{\rm id} &= \frac{1}{V} \left( \frac{\partial V}{\partial T} \right)_P = \frac{1}{V} \left( \frac{\partial N k_{\rm B} T / P}{\partial T} \right)_P = \frac{1}{T} \end{aligned} \tag{1.91} \\ \kappa_{\rm id} &= -\frac{1}{V} \left( \frac{\partial V}{\partial P} \right)_T = -\frac{1}{V} \left( \frac{\partial N k_{\rm B} T / P}{\partial P} \right)_T = \frac{1}{P} \\ \beta_{\rm id} &= \frac{1}{P} \left( \frac{\partial P}{\partial T} \right)_V = \frac{1}{P} \left( \frac{\partial N k_{\rm B} T / V}{\partial T} \right)_V = \frac{1}{T} . \end{aligned}$$

The relationship between the heat capacities at constant volume and pressure (1.74) is directly obtained from (1.88),

$$C_V = T \left(\frac{\partial S}{\partial T}\right)_V = C_P - \frac{\alpha_{\rm id}^2 T V}{\kappa_{\rm id}} = C_P - N k_{\rm B} .$$
(1.92)

Hence, for an ideal gas, the heat capacities do not depend on T not P, but only on the number of atoms N and their configuration in each gas molecule. With Eq. (1.35),

$$C_V = \frac{3}{2}Nk_{\rm B}$$
 (1.93)

We will see later, that for a molecular gas with f degrees of freedom (accessible at the ambient temperature), the results must be generalized to,

$$C_V = \frac{f}{2}Nk_{\rm B} . \tag{1.94}$$

The differential form for the internal energy E = E(T, P) is according to Eq.,(1.82)(iii),

$$dE = (C_P - \alpha_{\rm id}PV)dT + (\kappa_{\rm id}P - \alpha_{\rm id}T)VdP = (C_P - Nk_{\rm B})dT = C_V dT . \quad (1.95)$$

Thus, E only depends on T, and since E is a state function, this holds for any process, whether reversible or irreversible. For the other thermodynamic potentials we get, exploiting the relationships (1.70),

$$E = C_V T , F = (C_V - S)T H = C_P T , G = (C_P - S)T$$
(1.96)

Do the Excs. 1.2.8.2 to 1.2.8.12.

#### 1.2.5.1 Adiabatic reversible processes

In thermodynamics *adiabatic processes* are called those in which no heat is exchanged between the system and its environment,

$$\delta Q_{\text{adiab}} = 0 \ . \tag{1.97}$$

If additionally a process is reversible,

$$\delta Q_{\text{adiab,rev}} = T dS = 0 , \qquad (1.98)$$

it is *isentropic process*, that is, entropy is neither produced nor transferred.

Let us compute the change in temperature of a reversibly and adiabatically compressed ideal gas. As usual, we start identifying the relevant state variables, T = T(S, V). From (1.70)(iii), using the definition of the heat cavity at constant volume  $C_V$ , we find,

$$dT = \frac{TdS - PdV}{C_V} , \qquad (1.99)$$

and since dS = 0,

$$dT_S = -\frac{P}{C_V}dV_S = -\frac{Nk_{\rm B}T}{C_V V}dV_S . \qquad (1.100)$$

Integrating this equation,

$$\int_{T_1}^{T_2} \frac{dT}{T} = \ln \frac{T_2}{T_1} = -\frac{Nk_{\rm B}}{C_V} \ln \frac{V_2}{V_1} = -\frac{Nk_{\rm B}}{C_V} \int_{V_1}^{V_2} \frac{dV}{V} , \qquad (1.101)$$

we finally find,

$$\frac{T_2}{T_1} = \left(\frac{V_1}{V_2}\right)^{Nk_{\rm B}/C_V} = \left(\frac{P_2}{P_1}\right)^{Nk_{\rm B}/C_P} \quad \text{or} \quad \frac{P_2}{P_1} = \left(\frac{V_1}{V_2}\right)^{C_P/C_V} .$$
(1.102)

The ratio

$$\gamma \equiv \frac{C_P}{C_V} , \qquad (1.103)$$

is called the *adiabaticity coefficient*. For the ideal gas studied in the previous section we have,  $\gamma = \frac{5}{3}$ , and for a molecular gas with f degrees of freedom  $\gamma = 1 + \frac{2}{f}$ .

With the adiabaticity coefficient the state functions for adiabatic reversible processes can be written,

$$PV^{\gamma} = const$$
 and  $TV^{\gamma-1} = const$ , (1.104)

where the second relation follows from the ideal gas equations (1.90). Such a process is shown in the *PV*-diagram of Fig. 1.21.

Since the specific heat can be obtained from the heat capacity simply by dividing by the mass,  $c \equiv C/m$ , the ratio of the specific heat at constant pressure and to the specific heat at constant volume is also equal to the constant  $\gamma$ , that is,  $\gamma = c_P/c_V$ . Do the Excs. 1.2.8.13 to 1.2.8.22.

#### 1.2.5.2 Isothermal, isobaric, and isochoric processes

We consider an ideal gas confined in a rigid, thermally insulated box, so that all processes occurring with the box are adiabatic, since no heat is exchanged with the surroundings,  $\delta Q_{\text{ext}} = 0$ . Now, we divide the box into two volumes separated by a rigid wall but connected by a valve, which may be opened or closed, as shown in Fig. 1.19. Initially, the entire gas is in volume  $V_1$ , and when the valve is opened it expands into the volume  $V_2$ . Since, the walls of the box do not move, no work is done on the surroundings,  $\delta W_{\text{ext}} = 0$ .

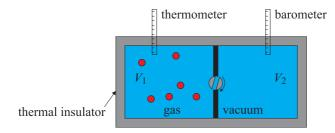


Figure 1.19: Free expansion of a gas.

Since no entropy can flow out of the system, any change in entropy must come from local production arising from irreversible processes. The expansion of the gas is a complicated process occurring far from equilibrium. Nevertheless, since entropy is a state function, the gain in entropy is same as for a fictive reversible process leading to the same final state. Since the initial state of the gas is known  $(V_1, T_i)$  as well as the final volume,  $V_f = V_1 + V_2$ , the final temperature  $T_f$  is determined. Now, since the internal energy does not change during expansion,  $dE = \delta Q + \delta W = 0$ , and since for an ideal gas the internal energy is proportional to temperature, the temperature doesn't change,

$$PV = Nk_{\rm B}T = const$$
 (1.105)

Such a process is called *isothermal* and is shown in the *PV*-diagram of Fig. 1.21.

On an isotherm of an ideal gas, we have  $PdV + VdP = Nk_{\rm B}T = 0$  and therefore  $\delta W = -PdV = VdP$ . Nonetheless,

$$P = \frac{Nk_{\rm B}T}{V} \quad \Rightarrow \quad dP = -\frac{Nk_{\rm B}T}{V^2}dV \quad \Rightarrow \quad \delta W = Nk_{\rm B}T\frac{dV}{V} , \qquad (1.106)$$

and so, the work done when the gas goes from  $V_1$  to  $V_2$  is,

$$\Delta W_{1-2} = \int_{V_1}^{V_2} N k_{\rm B} T \frac{dV}{V} = N k_{\rm B} T \ln \frac{V_2}{V_1} . \qquad (1.107)$$

Similar considerations can be made for *isobaric* and *isochoric processes*. The results are summarized in Tab. 1.2.

# 1.2.5.3 Entropy of ideal gases

As an example, let us consider entropy changes in PV space. Via Legendre transform we derive from the relationships (1.82) obtained for S = S(T, P),

$$S = S(P, V) \quad \text{with} \quad dS = \left(\frac{\kappa C_P}{\alpha T} - \alpha V\right) dP + \frac{C_P}{\alpha T V} dV \quad (1.108)$$
$$\xrightarrow{\text{ideal}} C_V \frac{dP}{P} + C_P \frac{dV}{V} ,$$

where the last step holds for ideal gases. We can integrate this expression either holding pressure or volume constant,

$$\Delta S_P = \int_{V_{\rm i}}^{V_{\rm f}} C_P \frac{dV}{V} = C_P \ln \frac{V_{\rm f}}{V_{\rm i}} \quad \text{or} \quad \Delta S_V = \int_{P_{\rm i}}^{P_{\rm f}} C_V \frac{dP}{P} = C_V \ln \frac{P_{\rm f}}{P_{\rm i}} \,. \tag{1.109}$$

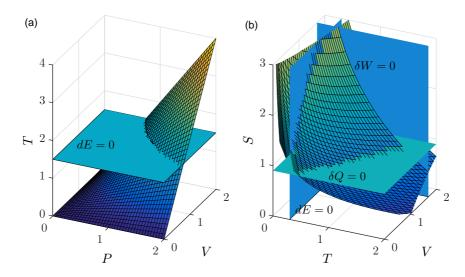


Figure 1.20: (code) (a) Qualitative behavior of the ideal gas law in TPV space. (b) The meshed surface shows the qualitative behavior of the Sackur-Tetrode formula in TSV space with planes corresponding to  $\delta Q = 0$ ,  $\delta W = 0$ , and  $\delta Q + \delta W = 0$ .

Since, entropy is a state function, it is possible to calculate the entropy at any point  $S_2 = S(P_2, V_2)$  from the entropy change along an arbitrary path starting from

any other point  $S_1 = S(P_1, V_1)$ , e.g.,

$$S(P_2, V_2) = S(P_2, V_1) + C_P \ln \frac{V_2}{V_1}$$

$$= S(P_1, V_1) + C_P \ln \frac{V_2}{V_1} + C_V \ln \frac{P_2}{P_1} = S(P_1, V_2) + C_V \ln \frac{P_2}{P_1} .$$
(1.110)

We conclude,

$$\Delta S_{1\to 2} = C_P \ln \frac{V_2}{V_1} + C_V \ln \frac{P_2}{P_1} = C_V \ln \frac{P_2 V_2^{\gamma}}{P_1 V_1^{\gamma}} = C_V \ln \frac{T_2 V_2^{\gamma-1}}{T_1 V_1^{\gamma-1}} \,, \qquad (1.111)$$

using the definition (1.103) of the adiabaticity coefficient. Assuming a mono-atomic gas, for which  $\gamma = \frac{5}{3}$ , we obtain,

$$\Delta S_{1\to 2} = N k_{\rm B} \ln \frac{V_2 T_2^{3/2}}{V_1 T_1^{3/2}} , \qquad (1.112)$$

which is known as the *Sackur-Tetrode formula* plotted in Fig. 1.20(b).

#### 1.2.5.4 Entropy, heat and work balance during reversible processes

The heat absorbed and work done during reversible processes can be computed via integration of TdS or -PdV along the path of the process. The integration is simplified if one of the state functions is kept constant during the process. We will now study particularly simple cases, where one of the three variables T, S, P, V is held constant. 12 combinations are possible: (i) isothermal process entropy change, (ii) isothermal pressure change, (iii) isothermal volume change, (iv) isentropic process temperature change, (v) isentropic pressure change, (vi) isentropic volume change, (ix) isobaric process temperature change, (vii) isochoric process temperature change, (x) isochoric process temperature change, (xi) isochoric entropy change, and (xii) isochoric pressure change. If one of the six variables  $T, S, P, V\mu, N$  is held constant, there are 30 possible combinations.

Table 1.2 summarize the entropy, heat, and work balances for all 12 processes, which will be derived in Exc. 1.2.8.23. Marked in red are those processes not requiring Legendre transforms for calculating entropy, heat, and work changes. The arrows indicate results obtained for ideal gases.

process	$\Delta S_{1 \to 2} = \int_{S_1}^{S_2} dS =$	$\Delta Q_{1 \to 2} = \int_{S_1}^{S_2} T dS =$	$\Delta W_{1\to 2} = -\int_{V_1}^{V_2} P dV =$
	$\int dS_T \to S_2 - S_1$	$\int TdS_T \to T(S_2 - S_1)$	$-\int \frac{\kappa}{lpha} P dS_T  o -\Delta Q_{1  o 2}$
isotherm	$-\int \alpha V dP_T \to -Nk_{\rm B} \ln \frac{P_2}{P_1}$	$-\int \alpha V dP_T \to -Nk_{\rm B}T \ln \frac{P_2}{P_1}$	$\int \kappa PV dP_T \to -\Delta Q_{1\to 2}$
	$\int rac{lpha}{\kappa} dV_T  o Nk_{ m B} \ln rac{V_2}{V_1}$	$\int \frac{\alpha}{\kappa} dV_T \to N k_{\rm B} T \ln \frac{V_2}{V_1}$	$-\int P dV_T  ightarrow -\Delta Q_{1 ightarrow 2}$
	0	0	$\int (\frac{\kappa C_P}{\alpha T} - \alpha V) P dT_S \to C_V (T_2 - T_1)$
isentropic	0	0	$\int (\frac{\alpha^2 TV}{C_P} - \kappa) PV dP_S \rightarrow \frac{P_2 V_2 - P_1 V_1}{\gamma - 1}$
	0	0	$-\int PdV_S  ightarrow rac{P_2 V_2 - P_1 V_1}{\gamma - 1}$
	$\int \frac{C_P}{T} dT_P \to C_P \ln \frac{T_2}{T_1}$	$\int C_P dT_P \to C_P (T_2 - T_1)$	$-\int \alpha PV dT_P \to -Nk_{\rm B}(T_2 - T_1)$
isobar	$\int dS_P \to S_2 - S_1$	$\int T dS_P \to C_P T_1(e^{\Delta S_P/C_P} - 1)$	$-\int \frac{\alpha TV}{C_P} dS_P \to -\frac{Nk_{\rm B}}{C_P} \int T dS_P$
	$\int \frac{C_P}{\alpha T V} dV_P \to C_P \ln \frac{V_2}{V_1}$	$\int \frac{C_P}{\alpha V} dV_P \to \frac{C_P P}{N k_{\rm B}} (V_2 - V_1)$	$-\int PdV_P  ightarrow -P(V_2-V_1)$
	$\int \left( \frac{C_P}{T} - \frac{\alpha^2 V}{\kappa} \right) dT_V \to C_V \ln \frac{T_2}{T_1}$	$\int (C_P - \frac{\alpha^2 TV}{\kappa}) dT_V \to C_V (T_2 - T_1)$	0
isochor	$\int dS_V  o S_2 - S_1$	$\int TdS_V  o C_V T_1(e^{\Delta S_V/C_V}-1)$	0
	$\int dP_V \to C_V \ln \frac{P_2}{P_1}$	$\int (\frac{{}^{\kappa C_P}}{{}^{\alpha T}} - \alpha V) dP_V \to \frac{C_V V}{Nk_{\rm B}} (P_2 - P_1)$	0

Table 1.2: Summary of entropy, heat, and work balances upon various state changes.

# 1.2.6 Cyclic processes

Thermal machines are based on cyclic processes. Examples are the Clément-Desormes cycle studied in the next section, the Carnot cycle in Exc. 1.2.8.24, the *Otto cycle* studied in Exc. 1.2.8.25, or the *Diesel cycle* studied in Exc. 1.2.8.26, and others studied in Excs. 1.2.8.27 to 1.2.8.33.

From the first law of thermodynamics  $dE = \delta Q + \delta W$  we expect that for cyclic processes going through a sequences of processes j the heat and work balances are compensated, because E as a state variable may not change after an arbitrary excursion through parameter space,

$$0 = \oint T dS - \oint P dV = \sum_{j} \Delta Q_{j \to j+1}^{>0} + \sum_{j} \Delta W_{j \to j+1} . \qquad (1.113)$$

We define the efficiency of a cyclic process as the ratio between net work performed and heat absorbed (not delivered),

$$\eta \equiv \frac{-\sum_{j} \Delta W_{j \to j+1}}{\sum_{j} \Delta Q_{j \to j+1}^{>0}}$$
 (1.114)

# 1.2.6.1 The Cléments-Desormes method for determining $\gamma$

The specific heat of solids and liquids is usually measured with samples under atmospheric conditions and without control of the volume of the material, i.e. we generally measure  $c_P$ . In contrast, gases are easier to study when they are contained in a rigid recipient, such as a glass bulb with little thermal expansion within the temperature range of the experiment. Then, the specific heat is measured at constant volume  $c_V$ . The value  $c_P$  of a gas is larger than  $c_V$  because in the experiment, at constant pressure, the heat delivered to the gas also causes its expansion, which means that part of that energy is been converted into work and not into an increase the thermal energy of the gas molecules. The ratio between the specific heats at constant pressure and volume,  $\gamma = c_P/c_V$ , is a value that often appears in the description of thermodynamic processes in gases. This ratio can be measured by isobaric and isochoric processes, respectively measuring  $c_P$  and  $c_V$ . The first experiment to measure the factor  $\gamma$  in gases was performed in 1819 by *Desormes* and *Clément*. The method consists in applying to a gas (assume to be ideal), a sequence of three processes illustrated in Fig. 1.21: an isothermal expansion from state (1) to (2), followed by an isochoric cooling from (2) to (3), and finally an adiabatic compression from (3) back to (1). During the adiabatic process from (3) to (1) the relation between pressure and volume is described by  $PV^{\gamma} = const.$  Monitoring both during the process thus allows us to measure the adiabaticity coefficient  $\gamma$ .

The heat and work balance of the Clément-Desormes cycle is summarized in the following table. The heats and works exchanged with the reservoir can be looked up in Tab. 1.2,

process		$\Delta Q_{j \to j+1} =$	$\Delta W_{j \to j+1} =$	
$1 \rightarrow 2$	isotherm	$T_1(S_2 - S_1) = Nk_{\rm B}T_1 \ln \frac{V_2}{V_1} > 0$	$-\Delta Q_{1\to 2}$	(1.115)
$2 \rightarrow 3$	isochor	$C_V(T_3 - T_2) < 0$	0	(1.110)
$3 \rightarrow 1$	isentropic	0	$C_V(T_1 - T_3)$	

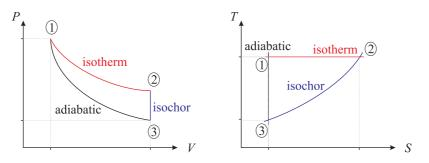


Figure 1.21: PV-diagram (left) and TS-diagram (right) for the Clément-Desormes cyclic process.

with  $T_1 = T_2 > T_3$ . The efficiency is defined as,

$$\eta = \frac{-\sum \Delta W_{j \to j+1}}{\sum \Delta Q_{i \to j}^{>0}} = \frac{T_1(S_2 - S_1) - C_V(T_1 - T_3) + 0}{T_1(S_2 - S_1)}$$
(1.116)  
$$= 1 - \frac{C_V(T_1 - T_3)}{Nk_{\rm B}T_1 \ln \frac{V_2}{V_i}} .$$

**Example 9** (*Rüchardt's method for determining*  $\gamma$ ): *Rüchardt's method* shown in Fig. 1.22 allows the measurement of ratio  $\gamma = C_P/C_V$  of a gas. Let us consider a gas confined in a large container with volume V. Connected to this container is a tube with cross section A, inside which a metal ball of mass m (which fits perfectly in the tube) can slide up and down thus acting like a piston. Due to the compression and decompression of the gas, this mass oscillates in around its equilibrium position (y = 0). The presence of the metallic sphere increases the internal pressure to  $P = P_a + mg/A$  in equilibrium position, where  $P_a$  is the external (atmospheric) pressure. We will call  $\tau$  the period of oscillation. See also Exc. 1.2.8.13. Given a displacement y on the sphere, the

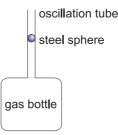


Figure 1.22: Rüchardt's method for determining  $\gamma$ .

change in the volume of the gas is  $\Delta V = yA$ , so that there is a pressure variation  $\Delta P$  accompanying  $\Delta V$ . This increase in pressure produces a restoring force  $F = \Delta PA$ . Assuming that the process is nearly static and adiabatic, we have,

$$PV^{\gamma} = const \quad \Rightarrow \quad \gamma PV^{\gamma-1}\Delta V + V^{\gamma}\Delta P = 0 .$$
 (1.117)

Using  $\Delta P = F/A$  and  $\Delta V = yA$ , we obtain,

$$\gamma P V^{\gamma - 1} y A + V^{\gamma} F / A = 0 \quad \Rightarrow \quad F = -\frac{\gamma P A^2}{V} y , \qquad (1.118)$$

which leads us to the following equation of motion for the sphere,

$$m\frac{d^2y}{dt^2} + \frac{\gamma P A^2}{V}y = 0 , \qquad (1.119)$$

which is the differential equation of a simple harmonic motion of frequency:

$$\omega_0^2 = \frac{\gamma P A^2}{mV} \ . \tag{1.120}$$

In this way, knowing P, V, m and A, we can measure  $\tau$  and obtain  $\gamma$  as,

$$\tau = 2\pi \sqrt{\frac{mV}{\gamma P A^2}} \ . \tag{1.121}$$

#### 1.2.6.2 Carnot cycle

A *Carnot cycle* is an ideal thermodynamic cycle providing, by Carnot's theorem, an upper limit on the efficiency of any classical thermodynamic engine during the conversion of heat into work, or conversely, the efficiency of a refrigeration system in creating a temperature difference through the application of work to the system.

In a Carnot cycle, an engine transfers energy in the form of heat between two thermal reservoirs at temperatures  $T_{hot}$  and  $T_{cold}$ , and a part of this transferred energy is converted to the work done by the system. The cycle is reversible and hence isentropic. In other words, entropy is conserved; it is only transferred between the thermal reservoirs. When work is applied to the system, heat moves from the cold to hot reservoir, which is exploited in *heat pumps* and *refrigerators*, depending on whether the heat increase of the hot reservoir is exploited or the heat decrease of the cold reservoir. When heat moves from the hot to the cold reservoir, the system applies work to the environment, which can be exploited in *heat engines*.

The work W done by the system or engine to the environment per Carnot cycle depends on the temperatures of the thermal reservoirs and the entropy transferred from the hot reservoir to the system  $\Delta S$  per cycle such as,

$$\Delta W = (T_{\rm hot} - T_{\rm cold}) \Delta S = (T_{\rm hot} - T_{\rm cold}) \frac{\Delta Q_{\rm hot}}{T_{\rm hot}} , \qquad (1.122)$$

where  $Q_{\rm hot}$  is heat transferred from the hot reservoir to the system per cycle.

The heat and work balance of the Carnot cycle is summarized in the following table (see Fig. 1.23):

process		$\Delta Q_{j \to j+1} =$	$\Delta W_{j \to j+1} =$
$1 \rightarrow 2$	isotherm	$T_1(S_2 - S_1) = Nk_{\rm B}T_1 \ln \frac{V_2}{V_1} < 0$	$-\Delta Q_{1\to 2} > 0$
	isentropic	0	$C_V(T_3 - T_2) > 0$ ,
$3 \rightarrow 4$	isotherm	$T_3(S_4 - S_3) = Nk_{\rm B}T_3 \ln \frac{V_4}{V_2} > 0$	$-\Delta Q_{3\to 4} < 0$
$4 \rightarrow 1$	isentropic	0	$C_V(T_1 - T_4) < 0$
	1		(1.123)

with  $T_3 = T_4 > T_1 = T_2$  and  $S_2 = S_3 > S_1 = S_4$ . Because E is a state function a cyclic process must necessarily satisfy,  $\Delta E = \sum \Delta W_{j \to j+1} + \sum \Delta Q_{j \to j+1} = 0$ . The

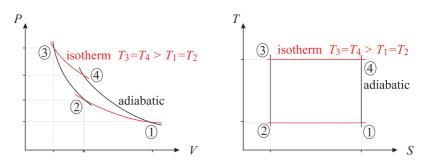


Figure 1.23: PV-diagram (left) and TS-diagram (right) for the Carnot cycle.

efficiency is defined as,

$$\eta \equiv \frac{-\sum \Delta W_{j \to j+1}}{\sum \Delta Q_{j \to j+1}^{>0}}$$
(1.124)  
$$= -\frac{-T_1(S_2 - S_1) + C_V(T_3 - T_2) - T_3(S_4 - S_3) + C_V(T_1 - T_4)}{T_3(S_4 - S_3)} = 1 - \frac{T_1}{T_3} .$$

**Example 10** (*Efficiency of the Carnot cycle*): According to Eq. (1.113) the total work and heat balances of a cyclic process correspond to the enclosed areas in the PV, respectively, TS-diagrams, and both areas are equal. As illustrated in Fig. 1.24, for given temperatures of the hot and cold reservoir, the largest area  $\Delta W = \Delta Q = \oint T dS$  is occupied by a rectangle corresponding to the Carnot cycle. From Fig. 1.24 we see that the efficiency can be optimized by maximizing the red area and minimizing the blue area,

$$\eta = \frac{T_{\rm hot}\Delta S - T_{\rm cold}\Delta S}{T_{\rm hot}\Delta S} = \frac{1}{1 + \frac{\Delta Q_{\rm cold}}{\Delta Q_{\rm hot} - \Delta Q_{\rm cold}}} \ . \tag{1.125}$$

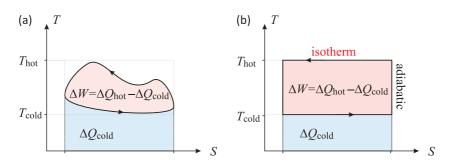


Figure 1.24: TS-diagram for an arbitrary cyclic process (left) and for the Carnot cycle (right).

# 1.2.7 Real gases, liquids and solids

As long as real gases, liquids, and solids qualify as unary, homogeneous, closed, non-reacting, and otherwise simple systems, the laws and procedures outlined in Secs. 1.2.1

to Sec. 1.2.3 apply to them in the same way as for ideal gases. Additionally, in solids and liquids the material constants  $\alpha, \kappa, C_P$  are generally to a good approximation constant.

The ideal gas law (1.3) is only valid for non-interacting particles. In reality, interparticle interactions increase the effective pressure and the finite size of the molecules reduces the effective volume. Indeed, even at T = 0 the volume V of a real gas cannot be zero, because the molecules have their own volume  $V^*$ . And as molecules interact attract each other, the pressure is zero even before T = 0. In the van der Waals model the ideal gas equation is generalized to,

$$(P+P^*)(V-V^*) = Nk_{\rm B}T$$
 with  $P^* = \frac{a}{V^2} \left(\frac{N}{N_{\rm A}}\right)^2$  and  $V^* = b\left(\frac{N}{N_{\rm A}}\right)$  (1.126)

where a and b are empirical constants specifically depending on the gas. Using molar functions denoted by a tilde ( $\tilde{.}$ ),  $N \to N_A$ ,  $N_A k_B \to R_g$ ,  $V \frac{N}{N_A} \to \tilde{V}$ , etc.,

$$\left(P + \frac{a}{\tilde{V}^2}\right)(\tilde{V} - b) = R_{\rm g}T \quad (1.127)$$

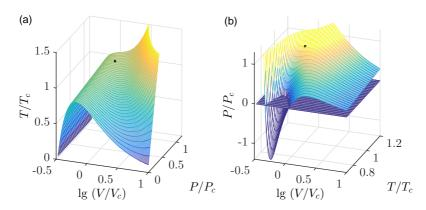


Figure 1.25: (code) Phase diagrams of a real gas obtained from Eq. (1.133) for the parameters a = 0.36 and  $b = 4.3 \cdot 10^{-5}$ . Panel (a) plots  $T_r(P_r, V_r)$  and panel (b)  $P_r(T_r, V_r)$ .

## 1.2.7.1 State equation of a real gas

Van der Waals' relationship (1.127) for a *real gas* is characterized by the existence of a unique saddle point called the 'critical point'. It is defined by the conditions,

$$\frac{dP}{d\tilde{V}} = \frac{d^2P}{d\tilde{V}^2} = 0 . \qquad (1.128)$$

Resolving the real gas equation by the pressure,

$$P(\tilde{V}) = \frac{R_{\rm g}T}{\tilde{V} - b} - \frac{a}{\tilde{V}^2} , \qquad (1.129)$$

we obtain the derivatives,

$$\frac{dP}{d\tilde{V}} = -\frac{R_{\rm g}T}{(\tilde{V}-b)^2} + \frac{2a}{\tilde{V}^3} \quad \text{and} \quad \frac{d^2P}{d\tilde{V}^2} = \frac{2R_{\rm g}T}{(\tilde{V}-b)^3} - \frac{6a}{\tilde{V}^4} .$$
(1.130)

At the critical point, when Eqs. (1.134) are fulfilled, we find  $T_c$  and  $V_c$  as a function of the material constants a and b,

$$T_{\rm c} = \frac{8a}{27R_{\rm g}b}$$
 and  $\tilde{V}_{\rm c} = 3b$ . (1.131)

The pressure at the critical point  $P_{\rm c}$  as a function of a and b is,

$$P_{\rm c} = \frac{R_{\rm g}8a}{27R_{\rm g}b2b} - \frac{a}{9b^2} = \frac{a}{27b^2} \ . \tag{1.132}$$

The van der Waals formula in terms of rescaled parameters,  $\tilde{V}_r \equiv \tilde{V}/\tilde{V}_c$ ,  $T_r \equiv T/T_c$ ,  $P_r \equiv P/P_c$ , reads,

$$P_{\rm r} = \frac{8}{3} \frac{T_{\rm r}}{\tilde{V}_{\rm r} - 1/3} - \frac{3}{\tilde{V}_{\rm r}^2} , \qquad (1.133)$$

and is plotted in Fig. 1.25. In Exc. 1.2.8.34 we study another model for real gases, and in Exc. 1.2.8.35 the van der Waals model is used to calculate isothermal expansion of a real gas.

**Example 11 (***Critical point for CO*<sub>2</sub>): For CO<sub>2</sub> the values  $a = 3.6 \cdot 10^{-6}$  bar m<sup>6</sup> mol<sup>-2</sup> and  $b = 4.3 \cdot 10^{-5}$  m<sup>3</sup> mol<sup>-1</sup> are suitable parameters of the van der Waals equation. For one mole of CO<sub>2</sub> the values for the critical point  $\tilde{V}_c$ ,  $T_c$  and  $P_c$  are,

$$V_{\rm c} = 12.9 \cdot 10^{-5} \,{\rm m}^3/{
m mol}$$
 ,  $T_{\rm c} = 298.35 \,{
m K}$  ,  $P_{\rm c} = 72.1 \,{
m bar}$ 

#### 1.2.7.2 Joule-Thomson effect

The *Joule-Thomson effect* describes the temperature change of a real gas or liquid (as differentiated from an ideal gas), when it is forced through a valve or porous plug while keeping it insulated so that no heat is exchanged with the environment (see Exc. 1.2.8.36).

The relationships (1.82)(ii) and (iii) express energy and entropy as a function of temperature and pressure,  $\tilde{E} = \tilde{E}(T, P)$  and  $\tilde{S} = \tilde{S}(T, P)$ . Using the procedure outlined in Sec. 1.2.4 to express energy and entropy as a function of temperature and volume,  $\tilde{E} = \tilde{E}(T, \tilde{V})$  and  $\tilde{S} = \tilde{S}(T, \tilde{V})$ , we find,

$$d\tilde{E} = \left(\tilde{C}_P + P - \alpha P \tilde{V} - \frac{\alpha^2 T \tilde{V}}{\kappa}\right) dT + \left(\frac{\alpha T}{\kappa} - P\right) d\tilde{V}$$
(1.134)  
$$d\tilde{S} = \left(\frac{\tilde{C}_P}{T} - \frac{\alpha^2 \tilde{V}}{\kappa}\right) dT + \frac{\alpha}{\kappa} d\tilde{V} .$$

Hence,

$$\left(\frac{\partial \tilde{E}}{\partial \tilde{V}}\right)_T = T \left(\frac{\partial \tilde{S}}{\partial \tilde{V}}\right)_T - P \ . \tag{1.135}$$

From the Maxwell relation derived from,  $d\tilde{F} = -\tilde{S}dT - Pd\tilde{V}$ , we find,

$$\left(\frac{\partial P}{\partial T}\right)_{V} = -\left(\frac{\partial}{\partial T}\left(\frac{\partial \tilde{F}}{\partial \tilde{V}}\right)_{T}\right)_{V} = -\left(\frac{\partial}{\partial \tilde{V}}\left(\frac{\partial \tilde{F}}{\partial T}\right)_{V}\right)_{T} = \left(\frac{\partial \tilde{S}}{\partial \tilde{V}}\right)_{T} .$$
(1.136)

Hence,

$$\left(\frac{\partial \tilde{E}}{\partial \tilde{V}}\right)_T = T \left(\frac{\partial P}{\partial T}\right)_V - P \ . \tag{1.137}$$

Now, we consider a dense real van der Waals gas according to Eq. (1.127) but neglecting the volume parameter, b = 0. The pressure P then behaves as a function of temperature T and molar volume  $\tilde{V}$  according to the following state equation,

$$P = \frac{R_{\rm g}T}{\tilde{V}} - \frac{a}{\tilde{V}^2} , \qquad (1.138)$$

where a is a positive constant and  $R_{\rm g}$  is the universal gas constant. From the equation of state we obtain,

$$\left(\frac{\partial P}{\partial T}\right)_V = \frac{R_{\rm g}}{\tilde{V}} , \qquad (1.139)$$

which, replaced in the expression (1.137), gives,

$$\left(\frac{\partial \tilde{E}}{\partial \tilde{V}}\right)_T = T \frac{R_{\rm g}}{\tilde{V}} - P = \frac{a}{\tilde{V}^2} . \tag{1.140}$$

Integrating this equation yields,

$$\tilde{E} = -\frac{a}{\tilde{V}} + K(T) \tag{1.141}$$

where K(T) depends only on T. We now have the molar energy  $\tilde{E}$  expressed as a function of molar volume  $\tilde{V}$ .

We now assume that the heat capacity  $\tilde{C}_V$  be constant. Differentiating the expression (1.141) by temperature gives,

$$\tilde{C}_V = \left(\frac{\partial \tilde{E}}{\partial T}\right)_V = K'(T) . \qquad (1.142)$$

Inserting the integral of (1.142),  $K(T) = \tilde{C}_V T + K_0$ , into (1.141), we end up with,

$$\tilde{E} = -\frac{a}{\tilde{V}} + \tilde{C}_V T + K_0 \qquad (1.143)$$

In a process of free expansion,  $\tilde{E}$  remains invariant and  $\tilde{V}$  grows. Thus, resolving (1.143) by temperature and deriving by volume,

$$\left(\frac{\partial T}{\partial \tilde{V}}\right)_E = \left(\frac{\partial}{\partial V}\frac{\tilde{E} + a/\tilde{V} - K_0}{C_V}\right)_E = \frac{-a}{C_V\tilde{V}^2} . \tag{1.144}$$

For an ideal gas, a = 0, we expect no temperature change. For a gas with positive (negative) a the variation (1.144) will be negative (positive).

**Example 12** (*Microscopic interpretation of Joule-Thomson cooling*): In the discussion of the the process illustrated in Fig. 1.19 we stated that an ideal gas does not changes its temperature when it expands flowing through a nozzle from one volume into another. This is in contrast to the behavior of a real gas. Indeed, in a compressed gas the molecules are closer to each other and thus feel attractive (or repulsive) van der Waals forces. When the gas expands, the molecules must overcome these forces at the cost (gain) of kinetic energy.

# 1.2.8 Exercises

# 1.2.8.1 Ex: Material parameters

The compressibility  $\kappa$ , the thermal expansion coefficient  $\alpha$ , and the stress coefficient  $\beta$  are important material parameters. In the case of a unary system (single substance), they are defined by,

$$\kappa = -\frac{1}{V} \left( \frac{\partial V}{\partial P} \right)_{\nu,T} \qquad , \qquad \alpha = \frac{1}{V} \left( \frac{\partial V}{\partial T} \right)_{\nu,P} \qquad , \qquad \beta = \frac{1}{P} \left( \frac{\partial P}{\partial T} \right)_{\nu,V} \ .$$

Here  $\nu$  is the number of moles.

a. Show that these relationships can be rewritten, using the molar volume  $\tilde{V}$ , to,

$$\kappa = -\frac{1}{\tilde{V}} \left( \frac{\partial \tilde{V}}{\partial P} \right)_T \qquad , \qquad \alpha = \frac{1}{\tilde{V}} \left( \frac{\partial \tilde{V}}{\partial T} \right)_P \qquad , \qquad \beta = \frac{1}{P} \left( \frac{\partial P}{\partial T} \right)_{\tilde{V}} \ .$$

b. Use the total differential of  $V = V(T, P, \nu)$  to show that, in general,

$$\beta = \frac{\alpha}{\kappa P} \; .$$

c. Calculate  $\kappa$ ,  $\alpha$  and  $\beta$  for an ideal gas as functions of P and T. Show that the relationship from (b) is also fulfilled.

# 1.2.8.2 Ex: 1. law of thermodynamics

In a thermally insulated container there is one mole of air at the temperature  $T_i = 400 \text{ K}$ . Now, it is reversibly compressed, doing the work W = 100 cal. Calculate the ratio  $V_f/V_i$  between the final and initial volume. Assume that the air behaves like an ideal gas and that the container itself does not absorb heat from the air.

# 1.2.8.3 Ex: Specific heat

The specific heat for an isobaric transformation is defined as  $C_P = R_g + C_V$ . A mass of  $m_{N_2} = 10 \text{ g}$  of nitrogen is heated at constant pressure P = 2 atm and an initial temperature of  $T_i = 20 \text{ }^{\circ}\text{C}$  until its volume increases by 20%. Calculate the initial volume  $V_i$ , the final temperature  $T_f$ , and the heat supplied Q.

# 1.2.8.4 Ex: Volumetric thermal expansion of an ideal gas

a. Calculate the volumetric thermal expansion coefficient of an ideal gas at constant pressure.

b. Calculate the volumetric thermal expansion coefficient of an ideal gas during an adiabatic expansion.

# 1.2.8.5 Ex: Specific heat at constant volume/pressure

a. Explain why the specific heat at constant volume is less than the specific heat at constant pressure.

b. Show that for a diatomic gas  $\gamma = \frac{C_P}{C_V} = \frac{7}{5}$ .

# **1.2.8.6** Ex: Heat capacities

a. Two gas containers are brought into thermal contact. They contain gases with the temperatures  $T_1$  and  $T_2$ , as well as the heat capacities  $C_1$  and  $C_2$ . The thermal capacity of the containers is negligible. What is the temperature of the gases after an equilibrium has been reached?

b. Now consider the temperature equilibrium of three containers, each with 100 g of the gas H<sub>2</sub> at the temperature  $T_{H_2} = 10$  °C, 50 g of the gas He at the temperature  $T_{He} = 15$  °C, and 200 g of the gas N<sub>2</sub> at temperature  $T_{N_2} = 20$  °C. What is the final temperature?

#### 1.2.8.7 Ex: Gas compression

Calculate the temperature change resulting from *adiabatic* compression of an ideal gas of volume  $V(T_1)$  to  $V(T_2) = V(T_1)/10$ .

Compare this with the temperature change through an analog *isobaric* compression of an equally ideal gas. Note:  $\gamma = c_P/c_V = 1.4$  (for air),  $T_1 = 293$  K.

#### 1.2.8.8 Ex: Gas compression

An oxygen bottle with the volume  $V_2 = 40 \text{ L}$  contains a filling ex works that would have the volume  $V_1 = 6 \text{ m}^3$  at atmospheric pressure  $P_1 = 101 \text{ kPa}$ . The bottle, which has been emptied to atmospheric pressure, is refilled at a constant temperature of  $T_1 = 18 \text{ °C}$ . What mechanical work W must be added to the gas to compress it isothermally from  $P_1$  to the filling pressure?

# 1.2.8.9 Ex: Gas expansion

1 kmol of nitrogen under normal conditions ( $P_0 = 1.01 \times 10^5$  Pa, T = 0 °C) adiabatically expands from  $V_1$  to  $V_2 = 5V_1$ . Calculate the change in the internal energy of the gas and the amount of work the gas does as it expands.

## 1.2.8.10 Ex: Adiabatic expansion

a. During the adiabatic expansion of a gas the pressure P and the volume V of the gas satisfy the relationship  $PV^{\gamma} = \alpha$ , where  $\alpha$  is a constant, and  $\gamma$  is the factor of the gas that gives the ratio between the specific heats at constant pressure and volume, i.e.  $\gamma = c_P/c_V$ . A gas was placed in a cylinder with a movable (frictionless) plunger completely insulated from the external environment. The assembly makes it possible to measure the volume and pressure of the gas during its expansion and the experimental values obtained are given in the table below.

a. From the values in the table below, and using the least squares method, determine the gas factor and the constant  $\alpha$ . (Hint: To obtain a linear relationship, take  $x = \lg V$  and  $y = \lg P$ .).

b. Determine, through the method of least squares, the uncertainties in the values obtained for  $\gamma$  and  $\alpha$ .

c. Using a log×log paper, prepare a graph  $P \times V$  and determine the values of  $\gamma$  and  $\alpha$ . Compare with the results obtained by the least squares method.

**Notes:** When displaying the values of  $\gamma$  and  $\alpha$ , be sure to indicate the units in which they are expressed.

Display the values of  $S_x$ ,  $S_y$ ,  $S_{x2}$  and  $S_{xy}$  used in the least squares method calculations.

V (L)	P (atm)
40	1.20
41	1.16
43	1.10
44	1.05
46	0.98
47	0.96
49	0.90
50	0.87

# 1.2.8.11 Ex: 1. law of thermodynamics

In a thermally insulated container B there are n mol of an ideal gas and a body K with the heat capacity C. Specify the relationship between pressure P and volume V, whereby the change in V is carried out so slowly that the following always applies to body and gas:  $T_{\rm K} = T_{\rm G}$ .

**Note:** Body and gas exchange heat. Assume that the container itself does not take heat from the gas or the body.

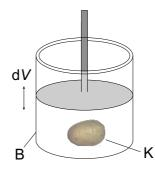


Figure 1.26: Potato.

#### 1.2.8.12 Ex: 1. law of thermodynamics

A container with 1 mol helium and a container of the same size with 1 mol nitrogen are both heated with the same heating power  $P_Q = 10$  W.

a. Calculate how long it takes to warm up the containers from  $T_1 = 20 \,^{\circ}\text{C}$  to  $T_2 = 100 \,^{\circ}\text{C}$ , if the thermal capacity of the container is  $C_{rec} = 10 \,\text{J/K}$ .

b. How long does it take to warm up to  $1000 \,^{\circ}\text{C}$  assuming that the vibrational degrees freedom of  $N_2$  molecules can be excited above 500  $^{\circ}\text{C}$ ? Neglect heat loss.

## 1.2.8.13 Ex: Rüchardt's calorimetric method

A mono-atomic ideal gas with the adiabatic coefficient  $\gamma = 1.4$  is in a thermally insulated bottle with a long neck. The total volume of the bottle and the neck is  $V_0 = 10$  L. At the beginning there is atmospheric pressure. A thermally insulating ball with mass m = 20 g is now inserted into the neck (precision tube with a diameter of d = 16 mm), which hermetically seals the bottle to the outside. The ball can move smoothly.

a. Determine the equilibrium position of the ball. What is the pressure and volume in the part of the bottle sealed by the ball?

b. The ball is now pushed down slightly from the equilibrium position and then released. With what period  $\tau$  does the ball vibrate.

**Help:** Relate the instantaneous pressure p in the bottle to small volume changes  $\Delta V$  and linearize the expression using a Taylor expansion.

# 1.2.8.14 Ex: Calorimeter for mixtures

The specific heat capacity of platinum  $c_{\rm Pt}$  is to be measured with a mixing calorimeter. For this purpose, a platinum body is heated to 100 °C and then thrown into water of 20 °C. To simplify the evaluation, the mass of the water is chosen to be that of the platinum body. The heat absorption of the calorimeter body should be neglected. The specific heat capacity of water is  $c_{\rm H_{2O}} = 4.19 \,\mathrm{J/(g\,K)}$ , the relative atomic mass of platinum is  $m_{\rm Pt} = 195 \,\mathrm{u}$ , the linear expansion coefficient  $\alpha = 9.0 \cdot 10^{-6} \,\mathrm{K^{-1}}$ .

a. The mixing temperature is 22.41 °C. What value follows for  $c_{\rm Pt}?$ 

b. What is the value for  $c_{\text{Pt}}$  when applying the Dulong-Petit rule?

c. The platinum body and the water have the same mass. What is the ratio of the

number of platinum atoms to the number of water molecules? d. How many degrees does the platinum body have to be heated to increase its volume by 1 %?

# 1.2.8.15 Ex: Calorimeter for mixtures

Consider a system for which the equation of state of an ideal gas  $PV = Nk_{\rm B}T$  applies and the energy is given as  $E = C_V T$ .

a. Show that for the entropy change of an ideal gas from state A with temperature  $T_{\rm A}$  and volume  $V_{\rm A}$  to state B with temperature  $T_{\rm B}$  and volume  $V_{\rm B}$  holds:  $\Delta S = C_V \ln (T_{\rm B}/T_{\rm A}) + Nk_{\rm B} \ln (V_{\rm B}/V_{\rm A})$ .

b. Two insulated containers with the same volume  $V = 10 \text{ cm}^3$ , the same pressure P = 1 bar and the same temperature T = 100 °C are filled with nitrogen and oxygen, respectively. Determine the change in entropy when connecting the containers so that the gases can mix.

# 1.2.8.16 Ex: 2. law of thermodynamics

A thermally insulated container with a total volume of V = 10 L is separated into two equal parts by a plate. In each part there are 10 mol of the same ideal atomic gas. In one part the gas has the temperature  $T_1 = 300$  K, in the other the temperature  $T_2 = 400$  K. Calculate the change in the total entropy  $\Delta S$  of the system in the event that:

a. the plate does not insulate heat;

b. a small hole opens in the disc through which the gases can mix slowly and which at the end closes again;

c. the plate is suddenly removed and then put back in after some time without any work being done.

In all three cases we wait for equilibrium to establish.

d. What changes in case the gases in both parts are different?

# 1.2.8.17 Ex: 2. law of thermodynamics

A heat engine works between two heat sources with temperatures  $T_2 > T_1$ . If we take away the heat  $\delta Q$  from the second heat source, what is the maximum and minimum work  $\delta W_{\text{max}}$  and  $\delta W_{\text{min}}$  that the heating machine can do? What could the corresponding processes look like?

#### 1.2.8.18 Ex: Specific heat

Calculate the specific heat per mol of an ideal gas for a reversible process according to the law  $PV^{\gamma} = const$  with  $\gamma \in \mathbb{R}$ . Can such specific heat be negative? Justify the result.

#### **1.2.8.19** Ex: Expansion of a gas

One mole of a simple ideal gas, defined by  $E = cR_{g}T$ ,  $PV = R_{g}T$ , is contained in a container of initial volume  $V_{i}$  and pressure  $P_{i}$ . The gas expands from that initial state to the state corresponding to a final volume  $V_{f} = 2V_{i}$ , through several different processes. Determine the work  $\delta W$  done by the gas and the heat  $\delta Q$  received by the gas for each of these processes. Final answers should be given only in terms of  $(V_i, P_i)$  and the constant c.

a. Free expansion: also determine the temperature variation  $\Delta T$ .

b. Isentropic expansion: also obtain the final pressure  $P_{\rm f}$ , using the fact that in this process for an ideal gas  $PV^{\gamma} = constant$ , where  $\gamma = (c+1)/c$ .

- c. Isobaric quasi-static expansion.
- d. Isothermal quasi-static expansion.

# 1.2.8.20 Ex: Adiabatic expansion

A diatomic gas is initially maintained at a pressure of  $P_i = 4000$  hPa in a piston of volume  $V_i = 1$  L at temperature  $T_i = 100$  °C. Now the gas pressure forces the piston to move until it reaches half the pressure. Considering the expansion as an adiabatic process,

a. calculate the number of moles  $\eta$  inside the piston;

b. calculate the thermal capacities at constant volume  $C_V$  of the gas, as well as at constant pressure  $C_P$ , and determine the adiabatic coefficient  $\gamma$ ;

c. calculate the final volume of the piston;

d. calculate the final temperature of the gas;

e. calculate the work done by the gas on the piston.

f. Now, the gas cools down gradually while the piston is held fix. Calculate the pressure  $P_r$  when the temperature reached  $T_r = 20$  °C.

## 1.2.8.21 Ex: Entropy changes

a. What entropy increase results when 200 g of (liquid) water at 0 °C and 200 g water at 90 °C are mixed at constant pressure in a heat-insulated recipient? The molar heat  $c_p$  of the water should be 75.5 J/(mol K) regardless of the temperature.

b. 1 dm<sup>3</sup> helium at  $P_0 = 1$  bar and  $T_0 = 0$  °C are heated to the temperature T = 500 K. How big is the change in entropy upon isochoric and isobaric heating?

#### 1.2.8.22 Ex: Heat capacity

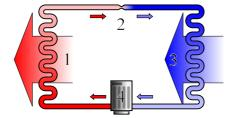
When drilling a brass block of mass m = 500 g (c = 0.1 cal/(g K)), a power of 300 W is provided for 2 minutes. What is the temperature rise of the block, if 75% of the heat generated warms it up? What happens to the remaining 25%?

# 1.2.8.23 Ex: Heat and work upon thermodynamic processes

Calculate the heat generated and the work executed for at least two (non-trivial) equilibrium thermodynamic processes involving the active change of one of the state variables T, S, P, V, while maintaining one other variable fixed. Consider the ideal gas case as a limit of the general formulas. Check with the expressions listed in Tab. 1.2.

# 1.2.8.24 Ex: Heat power engine and heat pump based on Carnot cycle

Consider a heat power engine and a heat pump based on the Carnot cycle. Calculate the efficiency and the generated, respectively, consumed power as a function of the



temperature difference between the hot and the cold bath.

Figure 1.27: Principle of a heat pump.

# 1.2.8.25 Ex: The Otto cycle

Calculate the yield  $\eta = \Delta W / \Delta Q$  of the *Otto cycle*, where  $\Delta Q$  is the heat received by the system and  $\Delta W$  the work executed, (see Fig. 1.28). Express the result as a function of the compression  $k = V_1 / V_2$ .

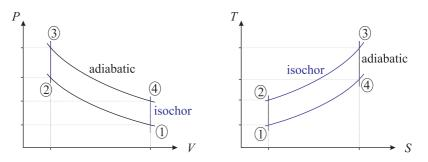


Figure 1.28: Otto cyclic process. The black branches are adiabatic processes.

# 1.2.8.26 Ex: The Diesel cycle

Calculate the yield  $\eta = \Delta W / \Delta Q$  of the *Diesel cycle*, where  $\Delta Q$  is the heat received by the system and  $\Delta W$  the work executed, (see Fig. 1.29).

# 1.2.8.27 Ex: Brayton cycle modeling a gas turbine

Calculate the efficiency of the Brayton cycle modeling a gas turbine, as shown in Fig. 1.30.

#### 1.2.8.28 Ex: Cyclic process

An ideal gas with N atoms and the heat capacities  $C_V = \frac{3}{2}Nk_B$  and  $C_P = \frac{5}{2}Nk_B$ goes through the cycle shown in Fig. 1.31. For the starting point (1) its pressure  $P_1$ , volume  $V_1$ , and thus also the temperature  $T_1$  are known.

a. Calculate  $P_2$ ,  $T_2$ ,  $P_3$  and  $T_3$ , if  $V_2 = V_3 = 3V_1$ .

b. Calculate the work done and the heat input for all three steps of the cyclic process, as well as the efficiency.

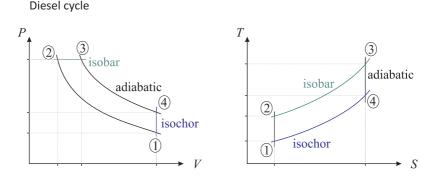


Figure 1.29: PV-diagram (left) and TS-diagram (right) for the Diesel cycle. The black branches are adiabatic processes.

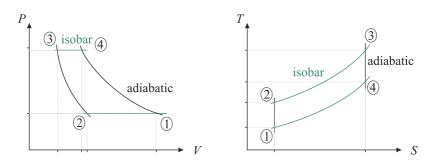


Figure 1.30: PV-diagram (left) and TS-diagram (right) for the Brayton cycle.

# 1.2.8.29 Ex: Heat engine cycle with two isochoric phases

In a heat power machine (illustrated in Fig. 1.32), the working gas (helium) is sealed off in a cylinder by a movable piston. The gas is alternately heated and cooled from the outside. The piston moves back and forth periodically and drives a shaft. The initial state is:  $P = 0.2 \cdot 10^6$  Pa, V = 150 cm<sup>3</sup>, T = 300 K.

a. Calculate the mass of the enclosed helium and the adiabaticity coefficient.

b. During a complete work cycle, the gas undergoes the following changes in its state:  $1 \rightarrow 2$  isochoric heating to twice the temperature,

 $2 \rightarrow 3$  isothermal expansion to twice the volume,

 $3 \rightarrow 4$  isochoric cooling to the initial temperature,

 $4 \rightarrow 1$  isothermal compression to initial volume.

Calculate the work done and the heat input for all three steps of the cyclic process.

#### 1.2.8.30 Ex: Heat engine cycle with two isochoric phases

An engine, whose four work steps consist of two isothermal and two isochoric processes, runs at a speed of  $N = 500 \text{ min}^{-1}$ . There is  $\nu = 0.5 \text{ mol}$  of an ideal, monoatomic gas in the volume of the engine. The parameters for the individually labeled working steps are  $T_1 = 50 \text{ °C}$ ,  $P_1 = 2 \text{ bar}$ , and  $P_2 = 5 \text{ bar}$ .

a. Determine the volumes  $V_1 = V_2$  and  $V_3 = V_4$ , the pressure  $P_4$ , and the temperature

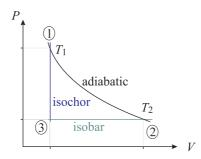


Figure 1.31: Cyclic process.

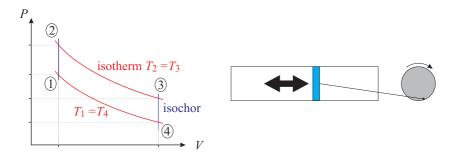


Figure 1.32: Cyclic process and scheme of a heat power engine

#### $T_2$ .

b. What efficiency  $\eta$  does the cycle have?

c. How high is the net power P of the engine?

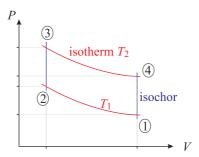


Figure 1.33: Cyclic process.

# 1.2.8.31 Ex: Cyclic process

A thermodynamic system is brought from an initial state (1) to another state (2), then to (3), and finally back to (1), as illustrated in the diagram in Fig. 1.34. Calculate the work and heat balance for the entire cycle.

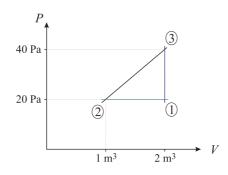


Figure 1.34: Cyclic process

#### 1.2.8.32 Ex: Cyclic process

An ideal gas with N atoms and the heat capacities  $C_V = \frac{3}{2}Nk_B$  and  $C_P = \frac{5}{2}Nk_B$ goes through the cycle shown in Fig. 1.35: First an isotherm from (1) to (2), then an isobar from (2) to (3) and finally an isochor from (3) to (1). For the starting point (1), the temperature  $T_1$  and the volume  $V_1$  are known, for (2)  $V_2$  is given.

a. Calculate the work done and the heat input for all three steps of the cyclic process, as well as the efficiency as a function of  $V_1$  and  $V_2$  and alternatively of  $T_1$  and  $T_3$ .

b. Calculate the total changes of internal energy and entropy. Show explicitly that  $\Delta Q/T$  remains the same, regardless of whether we go from (1) to (2) via a reversible isothermal process or first with a reversible isobaric process and then with a reversible isochoric process.

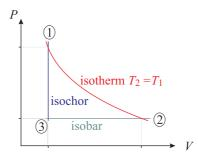


Figure 1.35: Cyclic process.

#### 1.2.8.33 Ex: Cyclic process

Calculate the yield  $\eta = \Delta W / \Delta Q$  of the process depicted in Fig. 1.36).

# 1.2.8.34 Ex: Dieterici model for a real gas

Assume that one mole of a real gas satisfies the *Dieterici* equation of state (an alternative to the van der Waals equation),

$$P e^{\alpha/(R_{\rm g}T\tilde{V})}(\tilde{V}-\beta) = R_{\rm g}T ,$$

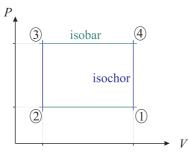


Figure 1.36: Cyclic process.

where  $\alpha$  and  $\beta$  are parameters.

a. In what units  $\alpha$  and  $\beta$  have to be specified? What sign do you expect for each parameter?

b. Express the parameters of the critical point  $T_{\rm c}$  and  $V_{\rm c}$  by  $\alpha$  and  $\beta$ .

#### 1.2.8.35 Ex: Isothermal expansion

Calculate the work done during isothermal expansion from  $V_1$  to  $V_2$  of a real gas.

## 1.2.8.36 Ex: Joule-Thomson process

Here we study the *Joule-Thomson effect*. A gas is forced under constant pressure  $P_1$  from a container B1 through a porous partition into a container B2 with constant pressure  $P_2 < P_1$ . The constancy of the pressures in the containers is ensured by increasing or decreasing their volumes. Finally, it is assumed that the gas is adiabatically isolated from the environment and therefore only exchanges with it energy in the form of work.

a. Show that the enthalpy  ${\cal H}$  remains constant in both recipients during this process. b. Show that,

$$\left(\frac{\partial T}{\partial P}\right)_{H} = \frac{1}{C_{P}} \left[ T \left(\frac{\partial V}{\partial T}\right)_{P} - V \right] ,$$

and calculate  $(\partial T/\partial P)_H$  explicitly for an ideal gas.

c. For a real gas, the so-called inversion curve P(T) defined by  $(\partial T/\partial P)_H$  is obtained in the *PT*-plane. Physically interpret the areas above and below this curve. Calculate the inversion curve for the van der Waals gas using the thermal equation of state for real gases.

d. Discuss the behavior of entropy in this process.

# 1.3 Thermodynamic equilibrium

Until now, we always assumed a system to be in thermal equilibrium, but we did not say how to determine what this state is. In the following, we will lay out general criteria for equilibrium and devise strategies for the calculation of equilibrium maps and phase diagrams. Upfront let as note that in an isolated system, the entropy is maximum at equilibrium. We will translate this principle into a mathematical language consisting in a set of equations, called equilibrium conditions, which determine the relationships that the internal properties of the system must satisfy to find itself in equilibrium.

To discuss equilibrium conditions for a system, we need to allow it to be out of equilibrium. This obviously is not possible with the simple systems studied so far. The mere fact that they can be fully described by a single state function is due to the assumption that they are in equilibrium already, e.g. with the environment. We will thus illustrate the equilibrium conditions at a unary, two-phase system.

The notion of equilibrium is introduced in classical mechanics as a balance of forces. In thermodynamics the factors that influence the evolution of a systems are more general: whatever is doing work, transferring heat, or providing matter can drive a system out of equilibrium. To be at equilibrium a system must (i) be at rest and (ii) be balanced. The first condition means that, if not perturbed by external factors, the system does not change its state during time. The second condition means, that after a transient perturbation driving the system out of equilibrium the system finds back to its original state. The illustration in Fig. 1.37(a) shows on the left a situation satisfying both conditions (i) and (ii) and on the right a situation only satisfying condition (i).

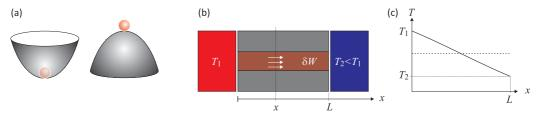


Figure 1.37: (a) Stable and unstable equilibrium positions in a mechanical system. (b) A thermally insulated copper rod conducting heat from a hot source to a cold sink develops a stationary temperature profile across its length (solid line in c). However, when disconnected from its surroundings (source and sink) it changes a temperature profile (dashed line in c).

A system can be at steady-state while being driven by external influences, as illustrated in Fig. 1.37(b). We will, however, consider a system to be at equilibrium only, when it is stationary while being isolated from the environment. In that case, no entropy is exchanged with the environment,  $dS_{\text{trans}} = 0$ , so that all changes in entropy must result from internal production,  $dS_{\text{prod}} > 0$ . And since in equilibrium the entropy production comes to a halt, the *state of equilibrium is necessarily the one with the highest entropy*. This principle will be used as a criterion to help us in the quest for the equilibrium state of an isolated system <sup>3</sup>.

# 1.3.1 Conditions for equilibrium

Mathematically, the first condition for equilibrium is spelled out by requesting the state to sit at an extremum of the state function. For instance, the state function

<sup>&</sup>lt;sup>3</sup>Note that it doesn't matter how the equilibrium state was reached, e.g. whether it had interacted transiently with some pump or sink. If it stays stationary once the pump or sink is removed, it should be considered at equilibrium.

# 1.3. THERMODYNAMIC EQUILIBRIUM

W = W(X, Y), whose differential is,

$$dW = \left(\frac{\partial W}{\partial X}\right)_Y dX + \left(\frac{\partial W}{\partial Y}\right)_X dY , \qquad (1.145)$$

will have minima at those points  $(X_0, Y_0)$  satisfying the conditions,

$$\left(\frac{\partial W}{\partial X}\right)_{Y=Y_0} = 0 = \left(\frac{\partial W}{\partial Y}\right)_{X=X_0} . \tag{1.146}$$

The nature of the extrema, whether maximum, minimum, or saddle point, depends on the second derivatives of W at those points. The procedure can easily be extended to state functions of more variables. This procedure holds for independent variables, which generally is not the case. For instance, if the variables depend on each other, Y = Y(X), we got a constraint.

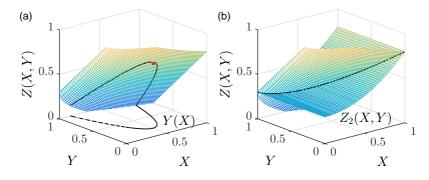


Figure 1.38: (code) Illustration of state function and constraints. The surface in (a) visualizes a state function depending on two variables; the black curve illustrates a possible constraint Y = Y(x) between the variables. Fig. (b) shows the same surface as in (a), now constrained by and additional surface  $Z_2 = Z_2(X, Y)$ .

A general procedure to handle this is the following:

- 1. Consider the state function,  $W = W(X_1, X_2, ...)$ , with the constraints  $X_k = X_k(X_1, X_2, ...)$ .
- 2. Write the differential forms for all equations, for the state equation:

$$dW = A_1 dX_1 + A_2 dX_2 + \dots \quad \text{with} \quad A_j \equiv \left(\frac{\partial W}{\partial X_j}\right)_{\{X_{i|i\neq j}\}} , \qquad (1.147)$$

and for the constraints:

$$dX_k = B_{1k}dX_1 + B_{2k}dX_2 + \dots \quad \text{with} \quad B_{1k} \equiv \left(\frac{\partial X_k}{\partial X_j}\right)_{\{X_{i|i\neq j}\}} .$$
(1.148)

3. Substitute  $dX_k$  in Eq. (1.147) and collect the coefficients  $C_l$  of the remaining terms  $dX_{l|l\neq k}$ ,

$$dW = C_1 dX_{l_1} + C_2 dX_{l_2} + \dots (1.149)$$

4. Set the coefficients to zero,  $C_l = 0$ . The solution of the system of equations yields the extremum under the constraint.

**Example 13** (*Equilibrium condition with four variables*): To illustrate the procedure, let us consider the state function W = W(U, V, X, Y) with two constraints, U = U(X, Y) and V = V(X, Y). The differential form are,

$$dW = AdU + BdV + CdX + DdY \quad , \quad dU = EdX + FdY \quad , \quad dV = GdX + HdY \; , \tag{1.150}$$

where the coefficients A to H are the partial derivatives taken with all other variables being constant. Substituting dU and dV and collecting terms, we get,

$$dW = A(EdX + FdY) + B(GdX + HdY) + CdX + DdY$$
(1.151)  
= (AE + BG + C)dX + (AF + BH + D)dY.

Now, setting terms in the brackets to zero,

60

$$AE + BG + C = 0 = AF + BH + D , \qquad (1.152)$$

we obtain the desired conditions for the extremum.

# 1.3.2 Entropy maximization in two-phase systems, chemical potential

Let us consider a unary, two-phase, non-reacting, and otherwise simple system. Both phases are characterized by their own set of extensive and intensive parameters. Now, the values of the extensive properties of both systems sum up,

$$S_1 + S_2 = S_{\text{tot}} ,$$
 (1.153)

and analogously for the other state functions  $V_j, E_j, H_j, F_j, G_j$  with j = 1, 2, but also for the number of particles  $N_j$  in each phase. If we now allow particles to move between the phases, as the state functions depend on the particle number, we need to consider this dependency,

$$E_j = E_j(S_j, V_j, N_j) , \qquad (1.154)$$

and so on for the other state functions. This leads to a generalization of the differential form (1.70),

$$dE_j = T_j dS_j - P_j dV_j + \mu_j dN_j , \qquad (1.155)$$

where we introduced the coefficient,

$$\mu_j \equiv \left(\frac{\partial E_j}{\partial N_j}\right)_{S_j, V_j}$$
(1.156)

called *chemical potential* of the component j.

Resolving Eq. (1.155) by  $dS_j$ , we may now calculate the total entropy change,

$$dS_{\text{tot}} = dS_1 + dS_2 = \frac{1}{T_1} dE_1 + \frac{1}{T_2} dE_2 + \frac{P_1}{T_1} dV_1 + \frac{P_2}{T_2} dV_2 - \frac{\mu_1}{T_1} dN_1 - \frac{\mu_2}{T_2} dN_2 \quad (1.157)$$

#### 1.4. THERMODYNAMIC ENSEMBLES

The fact that the system is closed implies,  $dE_1 + dE_2 = 0$ ,  $dV_1 + dV_2 = 0$ , and  $dN_1 + dN_2 = 0$ . Using these constraints in (1.157) we get,

$$dS_{\text{tot}} = \left(\frac{1}{T_1} - \frac{1}{T_2}\right) dE_1 + \left(\frac{P_1}{T_1} - \frac{P_2}{T_2}\right) dV_1 - \left(\frac{\mu_1}{T_1} - \frac{\mu_2}{T_2}\right) dN_1 .$$
(1.158)

Hence, the systems comes to equilibrium once the following conditions are fulfilled,

 $\begin{array}{rcl} T_1 &=& T_2 & \text{thermal equilibrium} \\ P_1 &=& P_2 & \text{mechanical equilibrium} \\ \mu_1 &=& \mu_2 & \text{chemical equilibrium} \end{array} .$  (1.159)

Alternative formulations of the equilibrium criteria may be derived in terms of other thermodynamic state functions. A quick look at the expressions (1.70) informs us, that for systems constraint to

- S = const and V = const, E is minimum at equilibrium;
- S = const and P = const, H is minimum at equilibrium;
- T = const and V = const, F is minimum at equilibrium;
- T = const and P = const, G is minimum at equilibrium.

Application of any of these criteria leads to the same set of conditions for equilibrium.

# 1.3.3 Exercises

# 1.3.3.1 Ex: Gibbs free energy

Prove the relationship  $^4$ ,

$$\left(\frac{\partial G}{\partial T}\right)_{V} = \left(\frac{\partial G}{\partial T}\right)_{P} + \left(\frac{\partial G}{\partial P}\right)_{T} \left(\frac{\partial P}{\partial T}\right)_{V}$$

# 1.4 Thermodynamic ensembles

When we introduced the main thermodynamic potentials for canonical ensembles (1.70) we implicitly supposed that the particle number N is fixed. If we want to consider N as an equilibrium parameter, it must be treated as an independent state variable, as shown in Sec. 1.3.2, and consequently the thermodynamic potentials must be generalized.

The following Eqs. (1.161) introduce several new energy state variables. The defined potential  $\Omega(T, V, \mu)$  is the called the *Landau grand canonical potential*. The potentials  $\Psi(S, V, \mu)$  and  $\Phi(S, P, \mu)$  are not used in practice. The potential  $O(T, P, \mu)$ 

<sup>&</sup>lt;sup>4</sup>Note that [12] claims on page 65 that this relationship holds for the enthalpy H, which is wrong.

only depends on intensive variables and therefore cannot be a state energy, i.e. it must be zero, O = 0. This is known as the *Gibbs-Duhem equation*, which will be treated in Sec. 2.2. The potentials will be discussed briefly in Sec. 1.4.1 and in detail in Part 4.

	$\delta Q_{\rm rev} = T dS$	
	$\delta W_{\rm rev} = -PdV$	
$\implies$	$dE = TdS - PdV + \mu dN$	
$\implies$	$d\Psi = TdS - PdV - Nd\mu$	
$\implies$	$dH = TdS + VdP + \mu dN$	(1.160)
$\implies$	$d\Phi = TdS + VdP - Nd\mu$	(1.160)
$\implies$	$dF = -SdT - PdV + \mu dN$	
$\implies$	$d\Omega = -SdT - PdV - Nd\mu$	
$\implies$	$dG = -SdT + VdP + \mu dN$	
$\implies$	$dO = -SdT + VdP - Nd\mu$	
	$\uparrow \uparrow $	$\begin{split} \delta Q_{\rm rev} &= TdS \\ \delta W_{\rm rev} &= -PdV \\ \implies dE &= TdS - PdV + \mu dN \\ \implies d\Psi &= TdS - PdV - Nd\mu \\ \implies dH &= TdS + VdP + \mu dN \\ \implies d\Phi &= TdS + VdP - Nd\mu \\ \implies d\Phi &= TdS + VdP - Nd\mu \\ \implies d\Phi &= -SdT - PdV + \mu dN \\ \implies d\Omega &= -SdT - PdV - Nd\mu \\ \implies dG &= -SdT + VdP + \mu dN \\ \implies dO &= -SdT + VdP - Nd\mu \end{split}$

**Example 14** (*Thermodynamics of grand canonical ensembles*): The goal is here to represent the differentials of the extensive variables as functions of the intensive variables,

$$S = S(T, P, \mu)$$
 ,  $V = V(T, P, \mu)$  ,  $N = N(T, P, \mu)$  . (1.161)

For grand canonical ensembles we need to define additional material constants,

$$C_{P} \equiv T\left(\frac{\partial S}{\partial T}\right)_{P,\mu} \quad -\alpha = \frac{1}{V}\left(\frac{\partial S}{\partial P}\right)_{T,\mu} \quad \sigma \equiv \mu\left(\frac{\partial S}{\partial \mu}\right)_{T,P}$$

$$\alpha \equiv \frac{1}{V}\left(\frac{\partial V}{\partial T}\right)_{P,\mu} \quad \kappa \equiv -\frac{1}{V}\left(\frac{\partial V}{\partial P}\right)_{T,\mu} \quad \eta \equiv \frac{1}{V}\left(\frac{\partial V}{\partial \mu}\right)_{T,P}$$

$$\sigma = \mu\left(\frac{\partial N}{\partial T}\right)_{P,\mu} \quad -\eta = \frac{1}{V}\left(\frac{\partial N}{\partial P}\right)_{T,\mu} \quad \varkappa \equiv \frac{1}{N}\left(\frac{\partial N}{\partial \mu}\right)_{T,P}$$
(1.162)

where the relationships between corresponding off-diagonal elements are easily derived as Maxwell equations via the second derivative of the thermodynamic potential  $O = G - \mu N$ . Rearranging the matrix, we finally obtain,

$$dS = \frac{C_P}{T}dT - \alpha VdP + \frac{\sigma}{\mu}d\mu$$
$$dV = \alpha VdT - \kappa VdP + \eta Vd\mu$$
$$dN = \frac{\sigma}{\mu}dT - \eta VdP + \varkappa Nd\mu$$
(1.163)

The question is now, what are the additional material constants  $\gamma$ ,  $\varkappa$ , and  $\eta$ ? Do the Exc. 1.4.3.2.

#### 1.4.1 Coupling of thermodynamic ensembles to reservoirs

Application of the thermodynamic apparatus on physical systems requests certain idealizations. In the preceding sections, for instance, we studied the case of systems in equilibrium with themselves, but insulated from the environment. Often, we also tacitly assumed that the number of particles be fixed and termed this condition as *canonical ensemble.* There are, however, numerous real world situations deviating from the above conditions, for example, when a system is held at a given temperature via thermal contact with a 'reservoir', or when chemical equilibrium is maintained via particle exchange with a 'reservoir'.

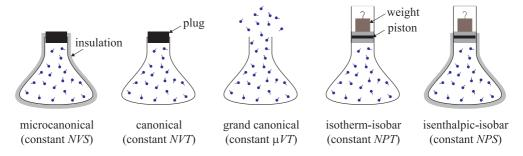


Figure 1.39: Insulated or heat conducting, closed or open, rigid or working systems.

A reservoir is here regarded as a system with infinite resources of heat, work, and particles. Thermal, mechanical, or chemical contact with a reservoir will thus force any finite system to equilibrate to the conditions imposed by the reservoir. In practice, the details of the coupling between system and reservoir may however vary, as illustrated in Fig. 1.39. With respect to coupling to a reservoir a system may be insulated (dS = 0) or heat conducting ( $T \to T_{eq}$ ), rigid (dV = 0) or compressible ( $P \to P_{eq}$ ), closed (dN = 0) or open to particle exchange ( $\mu \to \mu_{eq}$ ). From the intensive parameters ( $T, P, \mu$ ) only those parameters whose extensive counterpart are NOT held constant may act as equilibrium parameters. For example, holding S fixed the variable T cannot be an equilibrium parameter, and the system will be unable to exchange heat with the reservoir; holding V fixed the variable P cannot be an equilibrium parameter, and the system will be unable to assimilate particles. This is summarized in Tab. 1.3.

type of coupling		equilibrium parameter
insulated	dS = 0	-
heat conducting	$dS \neq 0$	T
rigid	dV = 0	-
compressible	$dV \neq 0$ $dN = 0$	P
closed	dN = 0	-
open	$dN \neq 0$	$\mu$

Table 1.3: Various types of couplings to a reservoir.

### 1.4.2 Thermodynamic potentials associated to specific ensembles

The choice of which parameters are held fixed and which are treated as equilibrium parameters depends on the properties of the system under consideration. Idealized theoretical models have been developed in the past by Helmholtz, Gibbs, and Landau, among others, for several paradigmatic physical situations. These models are called *thermodynamic ensembles*. They are named after the variables considered as invariant within this model. For example, assuming that holding the entropy, the volume, and the particle number constant is a good description of a particular physical system, we will model it by a *NVS*-ensemble. This frequently used model is also called *microcanonical ensemble*. From Eqs. (1.161) we see that if dS = dV = dN = 0, then the internal energy as well cannot change, dE = 0. That is, *E* is the characteristic energy associated to the microcanonical ensemble <sup>5</sup>. Do the Exc. 1.4.3.1.

Analogous statements hold for other ensembles, as summarized in Tab. 1.4. The most common ones are the microcanonical, the canonical, and the grand (or macro-) canonical ensembles. We will briefly introduce them in the following and postpone an in-depth discussion to Chp. 4. It is important, however, to keep in mind that all those ensembles only are approximative models for particular physical situations. The predictions obtained from these ensembles will only be as good as the assumptions they are based on represent a realistic image of the physical reality.

ensemble name	const.param.	extensive parameter	assoc.pot.	equil.param.
microcanonical	NVS	dS = dV = dN = 0	dE = 0	-
	$\mu VS$	dS = dV = 0	$d\Psi = 0$	$\mu$
isenthalpic-isobar	NPS	dS = dN = 0	dH = 0	P
	$\mu PS$	dS = 0	$d\Phi = 0$	$P, \mu$
canonical	NVT	dV = dN = 0	dF = 0	Т
grand canonical	$\mu VT$	dV = 0	$d\Omega = 0$	$T, \mu$
isotherm-isobar	NPT	dN = 0	dG = 0	T, P
	$\mu PT$		dO = 0	$T, P, \mu$

Table 1.4: Various thermodynamic ensembles.

The various canonical ensembles are important for being starting points for statistical approaches, which will be developed in Part 4.

#### 1.4.3 Exercises

#### 1.4.3.1 Ex: Thermodynamic potential

What is the most suitable thermodynamic potential to describe a compressible system (compressible in the sense that the systems always adjusts its pressure to that of

 $<sup>^5\</sup>mathrm{For}$  this reason, the microcanonical ensemble is also called NVE-ensemble.

a large environment) with fixed particle number held at constant temperature via thermal contact with a large reservoir. How is the corresponding ensemble called?

#### 1.4.3.2 Ex: Thermodynamic potential

a. Derive the differential forms for the relationships  $S = S(T, V, \mu)$ ,  $P = P(T, V, \mu)$ , and  $N = N(T, V, \mu)$  from (1.163) via Legendre transform. b. Derive the differential forms for the relationships S = S(T, P, N), V = V(T, P, N), and  $\mu = \mu(T, P, N)$ . c. For V = V(T, P, N) calculate dV for the case of an ideal gas. Determine the material constants  $\sigma$ ,  $\eta$ , and  $\varkappa$  by comparison with (b).

#### 1.5 Further reading

- H.M. Nussenzveig, Edgar Blucher (2014), Curso de Física Básica: Fluidos, Vibrações e Ondas, Calor - vol 2 [ISBN]
- R. DeHoff, Thermodynamics in Material Science [ISBN]
- H.B. Callen, *Thermodynamics* [ISBN]
- C. Kittel, Introduction to Solid State Physics [ISBN]
- A.R. West, Basic Solid State Chemistry [ISBN]
- D. Mc Quarry, Statistical Thermodynamics [ISBN]

66

### Chapter 2

# Thermodynamics applied to fluids and solids

In the present chapter we will apply the notions in thermodynamics acquired in Chp. 1 to various physical systems including multi-component, heterogeneous, chemically reacting gases and solids.

#### 2.1 Unary heterogeneous systems

Let us first focus on unary systems, i.e. samples composed by a single species of molecules, e.g.  $H_2O$ , which nevertheless may be encountered in different states of aggregation: solid, liquid, gaseous, also called *phases*. We call *homogeneous* a system consisting of a single such phase and *heterogeneous*, when two or three phases coexist. Note that the list of phases is not exhaustive, as solids can exist in various allotropic phases depending on how the atoms arrange into a crystalline structure. For example, solid carbon may be exist as graphite or diamond.

#### 2.1.1 Unary phase diagrams in *PT*-space

Allotropic phases are typically represented in phase diagrams, such as the one shown in Fig. 1.2. They are characterized by lines dividing PT-space into domains:

- Every area corresponds to a *stability domain of each single phase*.
- Every line corresponds to a *stability domain for two phases coexisting in equilibrium*.
- Every point corresponds to a *stability domain for three phases coexisting in equilibrium.*
- There are no regions where more than three phases coexist at equilibrium.

Heterogeneous systems may evolve between different phases when thermodynamic variables are changed in a process called *phase transition*. If such a system is taken through a reversible process represented by a path in the PT-diagram, when that path intersects a phase boundary, the change on pressure and temperature will be arrested while the phase transformation occurs. When the allotropic change is complete, the path may resume.

#### 2.1.1.1 Molar quantities

Let us define intensive variables as extensive ones per particle (or per mole)  $^{1}$ ,

$$\tilde{X} \equiv \left(\frac{\partial X}{\partial N}\right)_{T,P} , \qquad (2.1)$$

from now on we designate intensive properties which have been converted from extensive ones by a tilde ( $\tilde{.}$ ). With the Gibbs free energy G = E + PV - TS defined in (1.68) we find the differential form (1.161),

$$dG = -SdT + VdP + \mu dN , \qquad (2.2)$$

from which we get the Gibbs free energy *per particles*,

$$\mu = \left(\frac{\partial G}{\partial N}\right)_{T,P} = \tilde{G} , \qquad (2.3)$$

with its differential form,

$$d\tilde{G} = \left(\frac{\partial\tilde{G}}{\partial G}\right)_{T,P} dG + \left(\frac{\partial\tilde{G}}{\partial N}\right)_{T,P} dN = \frac{1}{N}dG - \frac{G}{N^2}dN \qquad (2.4)$$
$$= -\frac{S}{N}dT + \frac{V}{N}dP + \mu\frac{1}{N}dN - \frac{\tilde{G}}{N}dN = -\tilde{S}dT + \tilde{V}dP ,$$

or

$$d\mu = -\tilde{S}dT + \tilde{V}dP$$
 (2.5)

This result only contains intensive quantities. Comparing it with Eq. (2.2) we note that we got rid of the differential dN, which is nice as long as we are not interested in particle number fluctuations.

For heterogeneous systems, the relations

$$\mu^{\alpha} = \mu^{\alpha}(T^{\alpha}, P^{\alpha}) \quad \text{and} \quad \mu^{\beta} = \mu^{\beta}(T^{\beta}, P^{\beta}) .$$
 (2.6)

describe surfaces in  $TP\mu$ -space. Where those surfaces intersect, as illustrated in Fig. 1.38, the phases can coexist. That is, if,

$$T^{\alpha} = T^{\beta} \wedge P^{\alpha} = P^{\beta} \implies \mu^{\alpha}(T^{\alpha}, P^{\alpha}) = \mu^{\beta}(T^{\beta}, P^{\beta})$$
(2.7)

or simply  $\mu^{\alpha}(T, P) = \mu^{\beta}(T, P)$ , then the two phases  $\alpha$  and  $\beta$  coexist.

Analogously, the coexistence of three phases,  $\alpha, \beta, \gamma$ , is described by the intersection of three surfaces in  $PT\mu$ -space.

$$N_{\text{molar}} = N_{\text{particle}}/N_{\text{A}}$$
 and  $\tilde{X}_{\text{molar}} = \tilde{X}_{\text{particle}}N_{\text{A}}$ 

We will, however, drop the distinction molar/particle when it is clear from the context.

<sup>&</sup>lt;sup>1</sup>The definition per particle is more intuitive when discussing the connection to statistical physics. We then interpret N as particle numbers. The definition per mole is more interesting in the context of solutions and chemical reactions. We then interpret N as number of moles. Both definitions are related by,

#### 2.1.1.2 Calculation of the chemical potential surface for a single phase

Because the chemical potential is a state function, if it is known at a reference point  $\mu(T_0, P_0)$ , its value at any other point  $\mu(T, P)$  is determined, and we may parametrize an arbitrary path to go from one point to the other. For example, we may first hold T constant and integrate  $d\mu$  given by Eq. (2.5) until reaching an intermediate point  $\mu(T_0, P)$ . In a second step, we hold P constant and continue integrating  $d\mu$  until teaching the end point  $\mu(T, P)$ . Repeating this procedure for all T and P, we generate a chemical potential surface.

For a particular phase  $\gamma$ , we first need to derive the functional dependency of the entropy on T, which can be integrated from Eq. (1.75)(i),

$$\tilde{S}^{\gamma}(T) = \tilde{S}^{\gamma}(T_0) + \int_{\tilde{S}^{\gamma}(T_0)}^{\tilde{S}^{\gamma}(T)} d\tilde{S}^{\gamma} = \tilde{S}^{\gamma}(T_0) + \int_{T_0}^T \frac{C_P^{\gamma}(T')}{T'} dT' .$$
(2.8)

Then, holding the pressure fixed, dP = 0, and exploiting Eq. (2.5), we integrate the chemical potential over temperature,

$$\mu^{\gamma}(T) = \mu^{\gamma}(T_0) + \int_{\mu^{\gamma}(T_0)}^{\mu^{\gamma}(T)} d\mu^{\gamma}$$

$$= \mu^{\gamma}(T_0) - \int_{T_0}^{T} \left( \tilde{S}^{\gamma}(T_0) + \int_{T_0}^{T''} \frac{C_P^{\gamma}(T')}{T'} dT' \right) dT'' .$$
(2.9)

Similarly, we derive the functional dependency of the volume on P, which can be integrated from Eq. (1.71)(i),

$$\ln \tilde{V}^{\gamma}(P) = \ln \tilde{V}^{\gamma}(P_0) + \int_{\tilde{V}_0^{\gamma}}^{\tilde{V}^{\gamma}} d\ln \tilde{V}^{\gamma} = \ln \tilde{V}^{\gamma}(P_0) - \int_{P_0}^{P} \kappa^{\gamma}(P') dP' .$$
(2.10)

Then, holding the temperature fixed, dT = 0, and exploiting Eq. (2.5), we integrate the chemical potential over pressure,

$$\mu^{\gamma}(P) = \mu^{\gamma}(P_0) + \int_{P_0}^{P} \tilde{V}^{\gamma}(P') dP'$$

$$= \mu^{\gamma}(P_0) + \int_{P_0}^{P} \tilde{V}^{\gamma}(P_0) e^{-\int_{P_0}^{P''} \kappa^{\gamma}(P') dP'} dP'' .$$
(2.11)

All we need to do, is choose a reference temperature  $T_0$  and pressure  $P_0$ , where we can look up in data bases the molar entropy  $\tilde{S}^{\gamma}(T_0)$ , the heat capacity  $C_P^{\gamma}$ , and the compressibility  $\kappa^{\gamma}$ . Note, that in general the heat capacity may be temperaturedependent. See Excs. 2.1.4.1 to 2.1.4.2.

**Example 15** (*Chemical potential surface for constant heat capacity*): For example, let us consider an ideal gas in a single phase  $\gamma$ , whose heat capacity does not depend on T nor P. Then, the two-step path integral can be solved analytically. The functional dependence of the volume on (T, P) is given by the ideal gas equation,

$$\tilde{V}^{\gamma}(T,P) = \frac{R_{\rm g}T}{P} . \tag{2.12}$$

The functional dependence of the entropy on T can be integrated from Eq. (1.75)(i),

$$\tilde{S}^{\gamma}(T) = \tilde{S}^{\gamma}(T_0) + \int_{T_0}^T \frac{C_P^{\gamma}}{T} dT = \tilde{S}^{\gamma}(T_0) + C_P^{\gamma} \ln \frac{T}{T_0} .$$
(2.13)

Now, we first hold the temperature fixed, dT = 0, and exploiting Eq. (2.5) integrate the chemical potential over pressure,

$$\mu^{\gamma}(T_0, P) = \mu^{\gamma}(T_0, P_0) + \int_{P_0}^{P} \tilde{V}^{\gamma}(T_0, P') dP' = \mu^{\gamma}(T_0, P_0) + R_{\rm g} T_0 \ln \frac{P}{P_0} .$$
(2.14)

Then we hold the pressure fixed, dP = 0, and exploiting the same Eq. (2.5) integrate the chemical potential over temperature,

$$\mu^{\gamma}(T,P) = \mu^{\gamma}(T_0,P) - \int_{T_0}^T \tilde{S}^{\gamma}(T') dT'$$

$$= \mu^{\gamma}(T_0,P) - \tilde{S}^{\gamma}(T_0)(T-T_0) + C_P^{\gamma}(T \ln \frac{T}{T_0} - T + T_0) ,$$
(2.15)

inserting the expression (2.13) for the entropy.

#### 2.1.1.3 Chemical potential change upon crossing a phase transition

The integration demonstrated in the example 15 may be repeated for different phases. However, in order to refer a chemical potential in an arbitrary phase to a single specified set of reference temperature and pressure  $(T_0, P_0)$ , we may have to cross intersections of surfaces. That is, we must know how to handle the behavior of the chemical potential upon phase transitions.

If the temperature-dependent heat capacities of two phases  $\gamma = \alpha, \beta$ , that is  $C_P^{\alpha}$ and  $C_P^{\beta}$ , are known, as well as the entropy change,

$$\Delta S^{\alpha \to \beta}(T_m) \equiv S^{\beta}(T_m) - S^{\alpha}(T_m)$$
(2.16)

upon a phase transition at a specific temperature  $T_m$ , then the entropy difference between two states in different phases and at different temperatures is simply,

$$\tilde{S}^{\beta}(T) = \tilde{S}^{\alpha}(T_0) + \int_{T_0}^{T_m} \frac{C_P^{\alpha}(T')}{T'} dT' + \Delta \tilde{S}^{\alpha \to \beta}(T_m) + \int_{T_m}^T \frac{C_P^{\beta}(T')}{T'} dT' , \quad (2.17)$$

now allowing for temperature-dependent heat capacity. Such a path is illustrated in Fig. 2.1.

In order to determine the change in chemical potentials between states localized at different phases and at different temperatures  $T_0$  and T, we need to integrate  $\mu^{\alpha}(T, P_0)$  from  $T_0$  to the phase boundary at  $T_m$  and continue integrating  $\mu^{\beta}(T, P_0)$ from  $T_m$  to the end point  $T_m$ . We calculate,

$$\mu^{\beta}(T) = \mu^{\alpha}(T_{0}) + \int_{\mu^{\alpha}(T_{0})}^{\mu^{\alpha}(T_{m})} d\mu^{\alpha} + \int_{\mu^{\beta}(T_{m})}^{\mu^{\beta}(T)} d\mu^{\beta}$$
  
=  $\mu^{\alpha}(T_{0}) - \int_{T_{0}}^{T_{m}} \left( \tilde{S}^{\alpha}(T_{0}) + \int_{T_{0}}^{T''} \frac{C_{P}^{\alpha}(T')}{T'} dT' \right) dT'' - \int_{T_{m}}^{T} \left( \tilde{S}^{\beta}(T_{m}) + \int_{T_{m}}^{T''} \frac{C_{P}^{\beta}(T')}{T'} dT' \right) dT''$ 

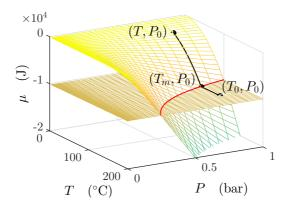


Figure 2.1: (code) Intersecting chemical potential surfaces. The points  $(T_j, P_0)$  can be related to each other (see text).

where we used the result (2.9) for both phases. Now, substituting the entropy in phase  $\beta$  at the temperature  $T_m$  by the the entropy in phase  $\alpha$  using the formula (2.16), we continue,

$$\mu^{\beta}(T) = \mu^{\alpha}(T_{0}) - \tilde{S}^{\alpha}(T_{0})(T_{m} - T_{0}) - \tilde{S}^{\alpha}(T_{m})(T - T_{m}) - \Delta \tilde{S}^{\alpha \to \beta}(T_{m})(T - T_{m}) - \int_{T_{0}}^{T_{m}} \int_{T_{0}}^{T''} \frac{C_{P}^{\alpha}(T')}{T'} dT' dT'' - \int_{T_{m}}^{T} \int_{T_{m}}^{T''} \frac{C_{P}^{\beta}(T')}{T'} dT' dT'' = \mu^{\alpha}(T_{0}) - \tilde{S}^{\alpha}(T_{0})(T - T_{0}) - \left(\Delta \tilde{S}^{\alpha \to \beta}(T_{m}) + \int_{T_{0}}^{T_{m}} \frac{C_{P}^{\alpha}(T'')}{T''} dT''\right)(T - T_{m}) - \int_{T_{0}}^{T_{m}} \int_{T_{0}}^{T''} \frac{C_{P}^{\alpha}(T')}{T'} dT' dT'' - \int_{T_{m}}^{T} \int_{T_{m}}^{T''} \frac{C_{P}^{\beta}(T')}{T'} dT' dT'' dT'' .$$
(2.18)

Hence, knowing entropy  $\tilde{S}^{\alpha}(T_0)$  at a specific temperature in one of the phases, the entropy change between the phases at a specific temperature,  $\Delta \tilde{S}^{\alpha \to \beta}(T_m)$ , and the temperature-dependent heat capacities on both phases,  $C_P^{\alpha}(T)$  and  $C_P^{\beta}(T)$ , we can relate the chemical potentials at any temperature of both phases.

#### 2.1.2 The Clausius-Clapeyron equation, latent heat

Let us have another look at the three equations (2.7) ruling two-phase coexistence,

$$T^{\alpha} = T^{\beta} \implies dT^{\alpha} = dT^{\beta} \equiv dT$$

$$P^{\alpha} = P^{\beta} \implies dP^{\alpha} = dP^{\beta} \equiv dP$$

$$\mu^{\alpha} = \mu^{\beta} \implies d\mu^{\alpha} = d\mu^{\beta} \equiv d\mu .$$
(2.19)

From (2.5) we conclude,

$$-\tilde{S}^{\alpha}dT + \tilde{V}^{\alpha}dP = d\mu = -\tilde{S}^{\beta}dT + \tilde{V}^{\beta}dP , \qquad (2.20)$$

This expression can be rewritten as,

$$\frac{dP}{dT} = \frac{\Delta \tilde{S}^{\alpha \to \beta}}{\Delta \tilde{V}^{\alpha \to \beta}} \, , \qquad (2.21)$$

which is one form of the *Clausius-Clapeyron equation*. It states that state changes along a phase coexistence curve (red line in Fig. 2.1) are ruled by the ratio between the molar entropy change and the molar volume change. Knowing this ratio, we can integrate the P(T) dependence.

In practice,  $\Delta \tilde{S}^{\alpha \to \beta}$  is not measured in experiments, but rather the heat produced or absorbed under the transformation (e.g. condensation or evaporation). Since, transformation occurs isobarically under reversible conditions, consulting (1.70) we find,

$$\delta Q^{\alpha \to \beta} = \Delta H^{\alpha \to \beta} \ . \tag{2.22}$$

The molar enthalpy change  $\Delta \tilde{H}^{\alpha \to \beta}$  is also called *latent heat*. Sometimes, however, the term latent heat is used for the enthalpy change per mass unit,  $L \equiv \Delta H^{\alpha \to \beta}/m$ .

Recalling that G = H - TS and  $G^{\alpha} = G^{\beta}$ , we have,

$$\Delta \tilde{H}^{\alpha \to \beta} = T \Delta \tilde{S}^{\alpha \to \beta} , \qquad (2.23)$$

so that

$$\frac{dP}{dT} = \frac{\Delta \tilde{H}^{\alpha \to \beta}}{T \Delta \tilde{V}^{\alpha \to \beta}} , \qquad (2.24)$$

which is the most frequently used form of the Clausius-Clapeyron equation.

#### 2.1.2.1 Integration of the Clausius-Clapeyron equation

Integrating Eq. (2.24) requires knowledge of,

$$\Delta H^{\alpha \to \beta} = \Delta H^{\alpha \to \beta}(T, P) . \qquad (2.25)$$

From (1.82) we know,

$$d\tilde{H} = C_P dT + (1 - \alpha_{\rm th} T) \tilde{V} dP . \qquad (2.26)$$

Hence,

$$d\Delta \tilde{H}^{\alpha \to \beta} = d\tilde{H}^{\beta} - d\tilde{H}^{\alpha}$$

$$= C_{P}^{\beta} dT - C_{P}^{\alpha} dT + (1 - \alpha_{\rm th}^{\beta} T) V^{\beta} dP - (1 - \alpha_{\rm th}^{\alpha} T) \tilde{V}^{\alpha} dP$$

$$= \Delta C_{P}^{\alpha \to \beta} dT + [(1 - \alpha_{\rm th}^{\beta} T) \tilde{V}^{\beta} - (1 - \alpha_{\rm th}^{\alpha} T) \tilde{V}^{\alpha}] dP .$$
(2.27)

In practice, it turns out that the prefactor of the pressure differential is zero for pressure changes below 100000 bar, so that the enthalpy becomes almost pressureindependent and the enthalpy change is very well approximated by,

$$d\Delta \tilde{H}^{\alpha \to \beta}(T, P) = \Delta C_P^{\alpha \to \beta} \ dT \ . \tag{2.28}$$

#### 2.1. UNARY HETEROGENEOUS SYSTEMS

Often the enthalpy change can be considered as almost temperature-independent,  $\Delta \tilde{H}^{\alpha \to \beta} = \Delta \tilde{H}^{(0)}$ . Then, the Clausius-Clapeyron equation (2.24) can be rewritten as,

$$\frac{dP}{P} = \frac{\Delta \tilde{H}^{\alpha \to \beta}}{\Delta \tilde{V}^{\alpha \to \beta}} \frac{dT}{PT} = \frac{\Delta \tilde{H}^{\alpha \to \beta}}{R_{\rm g}} \frac{dT}{T^2} , \qquad (2.29)$$

using the approximation (2.34). The solution is,

$$\ln \frac{P}{P_0} = -\frac{\Delta \tilde{H}^{\alpha \to \beta}}{R_{\rm g}} \left(\frac{1}{T} - \frac{1}{T_0}\right)$$
(2.30)

and represents a good estimation for phase transitions between gases and fluids or solids.

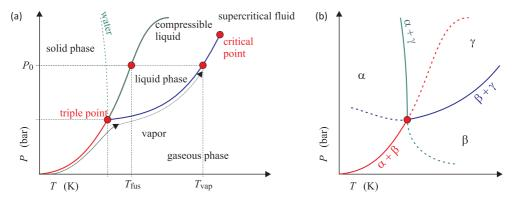


Figure 2.2: (a) *PT*-phase diagram. (b) Stable and metastable equilibrium lines near a triple point.

**Example 16** (*Empirical model for heat capacities*): Using an empirical fit equation to describe the heat capacities in both phases  $\gamma = \alpha, \beta$ ,

$$C_P^{\gamma} = a^{\gamma} + b^{\gamma} T + c^{\gamma} T^{-2} + d^{\gamma} T^2 , \qquad (2.31)$$

we find,

2

$$\Delta \tilde{H}^{\alpha \to \beta}(T, P) = \int_{T_0}^T (\Delta a + \Delta b \ T + \Delta c \ T^{-2} + \Delta d \ T^2) dT \qquad (2.32)$$
$$= \Delta a \ T + \frac{1}{2} \Delta b \ T^2 - \Delta c \ T^{-1} + \frac{1}{3} \Delta d \ T^3 + \Delta \tilde{H}^{(0)} \ .$$

To evaluate the volume change,

$$\Delta \tilde{V}^{\alpha \to \beta} = \Delta \tilde{V}^{\alpha \to \beta}(T, P) , \qquad (2.33)$$

let us consider a fluid-gas phase transition. Then, to a good approximation, we may neglect the volume change of the fluid phase,  $\tilde{V}^{\beta} \gg \tilde{V}^{\alpha}$ ,

$$\Delta \tilde{V}^{\alpha \to \beta} = \tilde{V}^{\beta} = \frac{R_{\rm g}T}{P} . \tag{2.34}$$

In this case,

$$\frac{dP}{P} = \frac{\Delta \tilde{H}^{\alpha \to \beta}}{\Delta \tilde{V}^{\alpha \to \beta}} \frac{dT}{PT} = \frac{1}{R_{\rm g}} \left[ \frac{\Delta a}{T} + \frac{\Delta b}{2} - \frac{\Delta c}{T^3} + \frac{\Delta d}{3}T + \frac{\Delta H^{(0)}}{T^2} \right] dT \qquad (2.35)$$

with the solution,

$$\ln \frac{P}{P_0}$$
(2.36)  
=  $\frac{1}{R_g} \left[ \Delta a \ln \frac{T}{T_0} + \frac{\Delta b}{2} (T - T_0) + \frac{\Delta c}{2} \left( \frac{1}{T^2} - \frac{1}{T_0^2} \right) + \frac{\Delta d}{6} (T^2 - T_0^2) - \Delta H^{(0)} \left( \frac{1}{T} - \frac{1}{T_0} \right) \right]$ 

Good as long the empirical approximation formula (2.31) holds and gas remains ideal, this formula describes well gas-fluid coexistence curves.

#### 2.1.2.2 Triple points

Three chemical potential surfaces intersect in a point called *triple point*. The point  $(P_t, T_t)$  is also the intersection of three equilibrium lines, as illustrated in Fig. 2.2(b), and thus simultaneously satisfies three Clausius-Clapeyron equations.

It is an important characteristic of a triple point, that property changes across phase boundaries sum up, when several boundaries are crossed. It is ultimately a corollary of the fact that properties are state functions. For example,

$$\Delta \tilde{V}^{\alpha \to \gamma} = \tilde{V}^{\gamma} - \tilde{V}^{\alpha} = \tilde{V}^{\beta} - \tilde{V}^{\alpha} + \tilde{V}^{\gamma} - \tilde{V}^{\beta} = \Delta \tilde{V}^{\alpha \to \beta} + \Delta \tilde{V}^{\beta \to \gamma} , \qquad (2.37)$$

and the same holds for  $\tilde{S}$  and  $\tilde{H}$ . E.g. the enthalpy change upon fusion and vaporization sum up to the enthalpy change upon sublimation,

$$\Delta \tilde{H}^{\rm sub} = \Delta \tilde{H}^{\rm fus} + \Delta \tilde{H}^{\rm vap} . \qquad (2.38)$$

The sublimation curve [red line in Fig. 2.2(a)] and the vaporization curve [blue line in Fig. 2.2(b)] both share a boundary to the gaseous phase, to that we may use the solution (2.30) of the Clausius-Clapeyron relation for both,

$$P_{\rm vap}(T) = P_0 e^{(\Delta \tilde{H}^{\rm vap}/R_{\rm g})(1/T_{\rm vap}-1/T)}$$

$$P_{\rm sub}(T) = P_{\rm t} e^{(\Delta \tilde{H}^{\rm sub}/R_{\rm g})(1/T_{\rm t}-1/T)} .$$
(2.39)

If the boiling temperature  $T_{\text{vap}}$  is known, setting  $P_0 = 1$  bar obviously fully determines the vapor curve  $P_{\text{vap}} = P_{\text{vap}}(T)$ . In contrast, the sublimation curve  $P_{\text{sub}} = P_{\text{sub}}(T)$  is not fully determined as long as the triple point is unknown. However, approximating,

2

$$T_{\rm t} = T_{\rm fus} \tag{2.40}$$

and relating the enthalpy change via (2.38), we are a good step further. We just need to find the triple pressure  $P_t$  using the information, that both curves share the triple point,

$$P_{\rm vap}(T_{\rm t}) = P_{\rm t} = P_{\rm sub}(T_{\rm t}) = P_{\rm sub}(T_{\rm fus})$$
 (2.41)

With this we find,

$$P_{\rm t} = P_0 e^{(\Delta \tilde{H}^{\rm vap}/R_{\rm g})(1/T_{\rm vap}-1/T_{\rm t})} , \qquad (2.42)$$

and finally,

$$P_{\rm sub}(T) = P_{\rm t} e^{(\Delta \tilde{H}^{\rm sub}/R_{\rm g})(1/T_{\rm t}-1/T)}$$
  
=  $P_0 e^{(\Delta \tilde{H}^{\rm vap}/R_{\rm g})(1/T_{\rm vap}-1/T)+(\Delta \tilde{H}^{\rm fus}/R_{\rm g})(1/T_{\rm fus}-1/T)}$  (2.43)

See Excs. 2.1.4.3 to 2.1.4.9.

**Example 17** (Vapor pressure of strontium): Eq. (2.43) can be used to obtain the vapor pressure of substances, for example, the partial pressure of metals contained in a cell under vacuum at a fixed volume. All one need to know is the set of data  $\Delta \tilde{H}^{\text{fus}}$ ,  $\Delta \tilde{H}^{\text{vap}}$ ,  $T_{\text{fus}}$ , and  $T_{\text{vap}}$ , which is specific for the metal. As an example, the curve in Fig. 2.3(a) shows the vapor pressure of strontium as a function of temperature. The triple point and the vaporization point are marked with green circles in Fig. 2.3. See also Sec. 3.1.1.

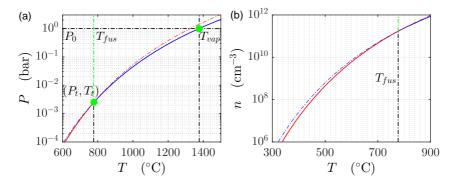


Figure 2.3: (code) (a) Vapor pressure of strontium obtained with  $\Delta \tilde{H}^{\text{fus}} = 144 \text{ kJ/mol}$ ,  $\Delta \tilde{H}^{\text{vap}} = 8.3 \text{ kJ/mol}$ ,  $T_{\text{fus}} = 1050 \text{ K}$ , and  $T_{\text{vap}} = 1650 \text{ K}$ . The solid lines corresponds to a path along the phase transition [(see arrow in Fig. 2.2(a)]. The sublimation curve (marked in red) and the vaporization curve (blue) correspond to those emphasized in Fig. 2.2(a) by the same colors. The dash-dotted lines show extensions of the phase boundaries beyond the sublimation curve, respectively, vaporization curve helping to visually emphasize the discontinuity at the triple point. (b) Density of the strontium vapor corresponding to the partial pressure according to the ideal gas law:  $n = P/k_{\text{B}}T$ .

#### 2.1.3 Vacuum technology

Many experiments can only be performed under vacuum, because air molecules could interact with the material under study (pure gases, clean surfaces, etc.) or limit the free path for cold atoms, electron beams in vacuum tubes, epitaxial beams, etc.. In view of the importance of vacuum technology for modern laboratories ranging from material science to quantum optics, we include here a short section summarizing basic notions.

We define here vacuum as a space in which the pressure is below surrounding atmospheric pressure. The origins of vacuum science go back to Aristotle, who stated the 4-th century that 'nature abhors vacuum', meaning that pressure voids are unnatural. This belief was shaken in the 17th century when *Gasparo Berti* created the first verifiable vacuum. The scientific and technological use of vacuum science only began in the 20th century driven by the advent of vacuum tubes used in radio and television. Since then, the applications of vacuum science and technology have grown almost exponentially. Nowadays, vacuum technology is used in a wide range of industrial processes including semiconductors, packaging, drying, degassing, distillation, coating, evacuation, or insulation, etc.. Scientific applications range from analytical and medical instrumentation to the use of vacuum in particle physics, space research, nuclear fusion, material sciences, biology and chemistry. A large panoply of vacuum pumps and pressure sensors are nowadays available for a multitude of applications.

We will restrict to ideal gas mixtures with given partial pressures. In the following, we will only introduce some additional practical concept which are often required in the lab equipped with vacuum systems.

#### 2.1.3.1 Flow and loading rates through apertures and pipes

Vacuum pumps are characterized by their pumping speeds specified in units of L/s. For example, a small ion getter pump may have a pumping speed of  $S_{pmp} = 2 \text{ L/s}$ . The pumping speed is defined as the volume of gas passing the cross section of the pump's inlet port per unit time. Of course, the gas removal rate also depends on the pressure  $P_{chm}$  in the vacuum chamber,

$$Q_{\rm pmp} = P_{\rm chm} S_{\rm pmp} \ . \tag{2.44}$$

The efficient pump rate, however, also depends on the design of the vacuum system. For example, pumping a vacuum chamber through a small aperture will be less efficient. The flow rate through a circular aperture of diameter  $D_{\text{app}}$  is,

$$S_{\rm app} = \bar{v}\pi \frac{D_{\rm app}^2}{4} , \qquad (2.45)$$

where  $\bar{v}$  is the mean velocity of gas at room temperature  $\bar{v} = \sqrt{k_{\rm B}T/2m} \simeq 120 \,\mathrm{m/s}$ . The flow rate through a tube of length  $L_{\rm tub}$  with diameter  $D_{\rm tub}$  is,

$$S_{\rm tub} = \bar{v}\pi \frac{D_{\rm tub}^3}{L_{\rm tub}} \ . \tag{2.46}$$

The calculation of the flow rate through subsequent apertures/tubes is obtained by concatenation,

$$S_{\rm net} = \left(S_{\rm app}^{-1} + S_{\rm tub}^{-1}\right)^{-1} \ . \tag{2.47}$$

**Example 18** (*Inefficient pumping*): Let us, as an example, check whether the pumping speed of a  $S_{pmp} = 2 \text{ L/s}$  ion pump connected to a vacuum chamber is reduced when the pumping is done through a flexible bellow of  $L_{tub} = 1 \text{ m}$  length and  $D_{tub} = D_{app} = 16 \text{ mm}$  diameter (norm CF16). The impedance of the tube is,

$$S_{\rm net} = \left(\frac{4}{\bar{v}\pi D_{\rm app}^2} + \frac{L_{\rm tub}}{\bar{v}\pi D_{\rm tub}^3}\right)^{-1} \simeq \frac{\bar{v}\pi D_{\rm tub}^3}{L_{\rm tub}} \approx 0.65 \,\mathrm{L/s} \ .$$

Hence, the pumping speed of the ion pump is reduced below its capacity by the long and thin bellow.

#### 2.1. UNARY HETEROGENEOUS SYSTEMS

The gas loading rate of a vacuum chamber through a tube (or a leak) is given by the pressure  $P_{\rm res}$  in the reservoir behind the tube and the net flow rate  $S_{\rm net}$  across the tube,

$$Q_{\rm tub} = P_{\rm res} S_{\rm net} \ . \tag{2.48}$$

Other processes may contribute to loading gas into the chamber. For instance, objects placed into the vacuum chamber may outgas at a certain rate. Even the chamber material itself can outgas. The gas loading rate due to outgassing depends on the material's characteristic outgassing rate  $R_{\rm out}$  and on its surface  $A_{\rm srf}$ , e.g. the inner surface of the vacuum chamber,

$$Q_{\rm out} = R_{\rm out} A_{\rm srf} \ . \tag{2.49}$$

Obviously the gas loading rate due to possible leaks  $Q_{\text{lea}}$  and due to outgassing add up to a total feeding rate,

$$Q_{\rm fed} = Q_{\rm lea} + Q_{\rm out} \ . \tag{2.50}$$

Do the Excs. 2.1.4.10 to 2.1.4.11.

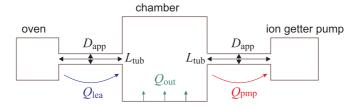


Figure 2.4: Typical scheme for a vacuum system with preparation chamber (or oven), science chamber, and pump.

**Example 19** (*Outgassing of steel*): According to [47], typical outgassing rates of electro-polished steel are  $R_{\rm out} = 5 \times 10^{-12} \,\mathrm{mbar}\,\mathrm{L/(s\,cm^2)}$ . For 316 steel after 20 h baking at a temperature of 250 °C the outgassing rate drops to  $R_{\rm out} = 1.2 \times 10^{-12} \,\mathrm{mbar}\,\mathrm{L/(s\,cm^2)}$ , and baking for 2 weeks at 250 °C will decrease the rate even more to  $R_{\rm out} = 3 \times 10^{-13} \,\mathrm{mbar}\,\mathrm{L/(s\,cm^2)}$ . For this last situation a typical chamber with surface  $A_{\rm srf} = 600 \,\mathrm{cm^2}$  will outgas at a rate,

$$Q_{\rm out} = R_{\rm out} A_{\rm srf} \approx 1.8 \times 10^{-10} \, {\rm mbar \, L/s}$$
.

The pressure change caused by feeding or pumping is simply,

$$\dot{P}_{\rm chm} = \frac{Q_{\rm fed} - Q_{\rm pmp}}{V} \,. \tag{2.51}$$

Hence, the pumping comes to a halt when the feeding speed (2.50) and the pumping speed  $Q_{pmp}$  equilibrate,  $Q_{fed} = Q_{pmp}$ , from which we can estimate the final pressure in the vacuum chamber,

$$P_{\rm chm} = \frac{Q_{\rm fed}}{S_{\rm pmp}} \ . \tag{2.52}$$

Note that the feeding rate can be measured by turning off the pump while recording the pressure increase.

#### 2.1.3.2 Vacuum pumps and pressure measurement

Various types of pumps are commonly used in quantum optics laboratories (see Tab. 2.1 and Fig. 3.2). Every pump is not only characterized by its pumping speed, but also by the pressure range where it is operational. The pumping speed indeed depends on the pressure. It can also depend on the type of gas, for instance, noble gases are harder to remove with ion pumps [35].

Table 2.1: Types of vacuum pumps, their typical pumping speed and operational pressure range.

type	pumping speed	pressure range
rotary pumps	$10^310^6{\rm L/s}$	$10^310^{-3}\mathrm{mbar}$
oil diffusion pumps	$10^210^4{\rm L/s}$	$10^{-3}10^{-8}\mathrm{mbar}$
turbo pumps	$503000\mathrm{L/s}$	$10^{-1}10^{-9}$ mbar
ion getter pumps	$0.2500\mathrm{L/s}$	$10^{-5}10^{-10}\mathrm{mbar}$
titanium sublimation pumps	$4003000\mathrm{L/s}$	$10^{-2}10^{-12}\mathrm{mbar}$

The same holds for vacuum gauges, which exist in a large variety of technologies (see Tab. 2.2 and Fig. 3.3).

Table 2.2: Types of vacuum gauges and their operational pressure range.

type	pressure range
Pirani	$10^{-4}10^3 \mathrm{mbar}$
Bayerd-Alpert	$10^{-9}10^{-3}$ mbar
cold cathode	$10^{-10}10^2 \mathrm{mbar}$
hot cathode	$10^{-10}10^2 \mathrm{mbar}$

#### 2.1.4 Exercises

#### 2.1.4.1 Ex: Chemical potential surface

Compute and plot the chemical potential surface: (T, P) for a monatomic ideal gas in the range 5 K < T < 1000 K and  $10^{-5}$  bar < P < 10 bar. Suppose the gas is helium with the entropy  $S_{298} = 126.04 \text{ J/(mol K)}$  at room temperature and  $C_P = 5193.2 \text{ J/(kg K)}$ .

#### 2.1.4.2 Ex: Clausius-Clapeyron relationship

Show that the *Clausius-Clapeyron equation*,

$$\frac{dP}{dT} = \frac{mL}{T(V_{\rm gas}-V_{\rm fl})} \ , \label{eq:dP}$$

where L is the latent heat and m the mass of the component undergoing a phase transition from fluid to gas, can also be derived via a cycle analogous to Carnot's cycle. The working fluid is an evaporating liquid, and the efficiency of this fictitious machine is dT/T, because the temperature difference between the two isotherms is dT. From the heat Q used upon evaporation and the work done  $\oint PdV$ , which are related on one hand to the latent heat L and on the other to the volume difference of  $V_{\rm fl}$  and  $V_{\rm gas}$ , results a rise in vapor pressure dP/dT [see Eq. (1.122)].

#### 2.1.4.3 Ex: Measurement of latent heat upon water condensation

A calorimeter with thermal capacity C = 209 J/K initially contains  $m_1 = 250 \text{ g}$  of water in thermal equilibrium at a temperature of  $T_1 = 20 \text{ °C}$ . Now, an amount of  $m_2 = 40 \text{ g}$  of water vapor is added. After reaching thermal equilibrium again, the temperature is  $T_f = 92 \text{ °C}$ . Calculate the latent heat of water condensation.

#### 2.1.4.4 Ex: Latent heat in a sauna

A Finnish sauna of  $10 \text{ m}^3$  volume is heated to  $95 \,^{\circ}\text{C}$ . To increase the thermal conductivity of the air, 100 ml of water at a temperature of  $20 \,^{\circ}\text{C}$  is added to the oven container, where the water is evaporated. How does the temperature of the sauna evolve if, for simplicity, the impact of the oven on the temperature is disregarded.

#### 2.1.4.5 Ex: Latent heat

How much heat is needed to transform 1 g of ice at -10 °C ( $c_{ice} = 0.55 \text{ cal/g/K}$ ,  $L_{fus} = 80 \text{ cal/g}$ ) in a vapor at 100 °C ( $c_{aq} = 1 \text{ cal/g/K}$ ,  $L_{vap} = 540 \text{ cal/g}$ )?

#### 2.1.4.6 Ex: Latent heat

A metal bar with specific heat capacity  $c_{\rm mt} = 0.2 \, {\rm cal/g/K}$  at 100 °C is placed on a large block of ice at 0 °C. What is the mass of the bar if, when the system reaches thermal equilibrium,  $m_{\rm aq} = 500 \, {\rm g}$  of ice have melted?

#### 2.1.4.7 Ex: Latent heat

An ice block with the mass  $m_{\rm ice} = 500 \,\text{g}$  and the temperature  $-20 \,^{\circ}\text{C}$  is put in an airtight container together with  $m_{\rm vap} = 200 \,\text{g}$  of water vapor at 100 °C. What will be the final temperature of the system?

#### 2.1.4.8 Ex: A lake in winter

How long does it take at an air temperature of  $-6 \,^{\circ}\text{C}$  to form a  $d = 4 \,\text{cm}$  thick layer of ice on the surface of a lake (thermal conductivity of ice:  $\kappa = 1.7 \times 10^{-2} \,\text{J} /(\text{s cm K})$ ; density of ice:  $\rho = 0.92 \,\text{g/cm}^3$ ; latent heat per mass that must be dissipated to form ice:  $L_{\text{fus}} = 334 \,\text{J/g}$ )

Note: First consider a layer of ice of thickness z, and then think about how much heat has to be dissipated from the lake in order to to form additional layer of thickness dz.

#### 2.1.4.9 Ex: Equations of state for fluids

a. Find in literature a representation of the PVT-diagram for water or carbon dioxide and discuss it.

b. Find in literature a parametrization of the equation of state for fluid water or carbon dioxide.

#### 2.1.4.10 Ex: Vacuum chambers

a. Estimate the vacuum pressure in a cubic  $1\,{\rm L}$  science chamber made of baked steel and pumped by a  $8\,{\rm L/s}$  vacuum pump.

b. The science chamber is linked to a preparation chamber maintained at  $P_{\rm pre} = 10^{-7}$  mbar via a differential vacuum tube with 2 cm length and 2 mm diameter. Reestimate the vacuum in the science chamber.

#### 2.1.4.11 Ex: Pumping speed in vacuum chambers

Solve the differential equation (2.51) and plot the time evolution of the pressure in a 10 L vacuum chamber pumped by a 1 L/s and a 2 L/s ion pump assuming feeding rates of  $2 \cdot 10^{-10}$  mbar L/s and  $4 \cdot 10^{-10}$  mbar L/s.

### 2.2 Multi-component, homogeneous, non-reacting systems

In this section we will analyze systems made of more than one independent chemical component, in particular, mixtures or solutions. The chemical content of such a system is described by specifying the number of particles  $N_j$  (or moles  $n_j$ ) of each component j, which is an extensive property. In order to handle the multi-component system, we introduce independent chemical potentials  $\mu_j$  for every component, which are intensive variables.

The composition of a system  $N_j$  can vary due (i) to exchange with reservoir or (ii) to conversion via chemical reactions. In this section concentrate on case (i).

#### 2.2.1 The Gibbs-Duhem equation

In Sec. 1.4 we already argued that the energy defined as,

$$O = G - \sum_{j} \mu_j N_j \quad \Longrightarrow \quad dO = -SdT + VdP - \sum_{j} N_j d\mu_j \tag{2.53}$$

being by definition an extensive variable, cannot be a state potential because it would only depend on intensive variables. Hence, O = 0 = dO, or,

$$G = \sum_{j} \mu_{j} N_{j} \implies -SdT + VdP = \sum_{j} N_{j} d\mu_{j} .$$
(2.54)

This important result is termed the *Gibbs-Duhem equation*. This equation shows that intensive properties are not independent but related. When pressure and temperature

are variable, for a system with J components only J-1 components have independent values of chemical potential <sup>2</sup>.

**Example 20** (*Derivation of the Gibbs-Duhem equation*): Another way to derive the Gibbs-Duhem equation is by noticing that, as an extensive state function, the Gibbs potential should satisfy  $\lambda G(X) = G(\lambda X)$  for any extensive variable  $\lambda$ . In particular, it should be linear in the particle numbers, so that,

$$G = \sum_{j} N_j \frac{\partial G}{\partial N_j} = \sum_{j} \mu_j N_j$$
 or  $dG = \sum_{j} \mu_j dN_j + \sum_{j} N_j d\mu_j$ .

Comparing this to the definition of the Gibbs potential (1.160)(ix),

$$dG = -SdT + VdP + \sum_{j} \mu_{j} dN_{j}$$

we must conclude,

$$-SdT + VdP = \sum_{j} N_j d\mu_j \; .$$

#### 2.2.2 Partial molal properties

We already mentioned that the number of particles  $N_j$  (or moles  $n_j$ ) of each component j are extensive properties. Corresponding intensive properties that can be defined are the *fractions of particles*  $N_j/N_{\text{tot}}$  with  $N_{\text{tot}} = \sum_j N_j$  (or the molar fractions  $n_j/n_{\text{tot}}$ ). Now, for any arbitrary extensive property  $X = X(T, P, N_1, N_2, ...)$  of the system, which can be any of the state functions X = E, S, V, H, F, G, we may define a corresponding *partial molal property* of only the component j,

$$\bar{X}_j \equiv \left(\frac{\partial X}{\partial N_j}\right)_{P,T,N_{k\neq j}} , \qquad (2.55)$$

by holding pressure, temperature, and the number of moles of all other components fixed. Note that, in contrast to the previous decoration ( $\tilde{.}$ ), which referred to molar quantities per *total number of particles*, the new decoration ( $\bar{.}$ ) refers to molal quantities per *number of particles of that species*. Then, the total differential form is,

$$dX = \left(\frac{\partial X}{\partial T}\right)_{P,\{N_j\}} dT + \left(\frac{\partial X}{\partial P}\right)_{T,\{N_j\}} dP + \sum_j \bar{X}_j dN_j .$$
(2.56)

**Example 21** (*Partial molal volume*): Considering, for example, volume  $V = V(T, P, N_1, N_2, ...)$ . Then,

$$dV = \left(\frac{\partial V}{\partial T}\right)_{P,\{N_j\}} dT + \left(\frac{\partial V}{\partial P}\right)_{T,\{N_j\}} dP + \sum_j \left(\frac{\partial V}{\partial N_j}\right)_{P,T,N_{k\neq j}} dN_j \quad (2.57)$$
$$= \alpha V \ dT - V\kappa \ dP + \sum_j \bar{V}_j \ dN_j \ .$$

<sup>&</sup>lt;sup>2</sup>The Gibbs-Duhem equation cannot be used for small thermodynamic systems due to the influence of surface effects and other microscopic phenomena.

with the definitions (1.71) of the thermal expansion coefficient and the compressibility,

$$\alpha \equiv \frac{1}{V} \left( \frac{\partial V}{\partial T} \right)_{P,\{N_j\}} \quad , \quad \kappa \equiv -\frac{1}{V} \left( \frac{\partial V}{\partial P} \right)_{T,\{N_j\}} \quad . \tag{2.58}$$

The quantity  $\bar{V}_j$  is called *partial molal volume*, and analogous procedures can be followed for  $\bar{E}_j, \bar{S}_j, \bar{V}_j, \bar{H}_j, \bar{F}_j, \bar{G}_j$ .

For the particular extensive property  $X \to G$  and  $\bar{X}_j \to \mu_j$  we derived the Gibbs-Duhem equation (2.54), but the result holds for any extensive property satisfying (2.55). E.g. holding temperature and pressure constant, (2.56) becomes,

$$dX_{T,P} = \sum_{j} \bar{X}_{j} dN_{j} . \qquad (2.59)$$

That is, changes of the partial molal properties of the components *add up* to a total change of the system. The value of the extensive state function  $X_{T,P}$  is obtained by integrating (2.59). Fortunately, as an intensive property,  $\bar{X}_j$  can only depend on other intensive properties, that is, it cannot depend on  $N_j$ . Furthermore, changes of state functions are path-independent. Hence, the total state  $X_{T,P}$  reached by adding all the components is,

$$X_{T,P} = \sum_{j} \int_{0}^{N_{j}} \bar{X}_{j} dN_{j} = \sum_{j} \bar{X}_{j} \int_{0}^{N_{j}} dN_{j} = \sum_{j} \bar{X}_{j} N_{j} .$$
(2.60)

When we differentiate (2.60),

$$dX_{T,P} = \sum_{j} \bar{X}_{j} dN_{j} + \sum_{j} N_{j} d\bar{X}_{j} , \qquad (2.61)$$

which only coincides with Eq. (2.59), if the second term vanishes. Hence,

$$\sum_{j} N_j d\bar{X}_j = 0 \qquad (2.62)$$

Substituting  $\bar{X}_j \to \mu_j$ , we recover the Gibbs-Duhem equation (2.54) for the case T, P = cnst.

The important message of the Gibbs-Duhem equation is, that the partial molal properties are not all independent. Its integration provides a recipe, how to calculate values of partial molal properties of one component from those of the other components, as we will see later.

#### 2.2.2.1 The mixing process

Temperature, pressure, volume and, according to the third law of thermodynamics, entropy, all have absolute non-zero values. In contrast, the energy functions E, H, F, G are only defined with respect to some reference state, i.e. only their changes are really of interest.

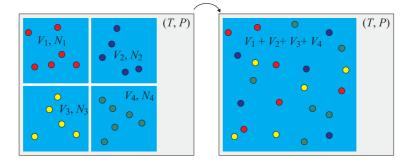


Figure 2.5: Initial 'reference state' and final mixture.

We will now study the mixing process resulting from putting together several components at constant pressure and temperature and waiting for them to form a homogeneous *solution*. In order to guarantee that only the mixing process by itself is studied, we start from a 'reference state' in which all components are spatially separated and held at the same temperature and pressure, as illustrated in Fig. 2.5,

$$X^{0} = \sum_{j} \bar{X}_{j}^{0} N_{j} . \qquad (2.63)$$

Mixing changes the value of state functions,

$$X^0 \curvearrowright X^{\text{sol}} = X^0 + \Delta X^{\text{mix}} . \tag{2.64}$$

Now,

$$\Delta X^{\text{mix}} = \sum_{j} \left( \bar{X}_{j}^{\text{sol}} - \bar{X}_{j}^{0} \right) N_{j} = \sum_{j} \Delta \bar{X}_{j}^{\text{mix}} N_{j} . \qquad (2.65)$$

 $\Delta \bar{X}_{j}^{\text{mix}}$  measures the change per particle of type *j* that the state function suffers from being put into the surrounding composed by all other particle types, and  $\Delta X^{\text{mix}}$  is the weighted sum of all these changes. Differentiating Eq. (2.65),

$$d\Delta X^{\rm mix} = \sum_j \Delta \bar{X}_j^{\rm mix} \, dN_j + \sum_j N_j \, d\Delta \bar{X}_j^{\rm mix} \; . \tag{2.66}$$

For the second term of the right hand side we find,

$$\sum_{j} N_{j} \, d\Delta \bar{X}_{j}^{\text{mix}} = \sum_{j} N_{j} \, d\bar{X}_{j}^{\text{sol}} - \sum_{j} N_{j} \, d\bar{X}_{j}^{0} \,, \qquad (2.67)$$

Here, the second term of the right hand side is zero because  $\bar{X}_j^0$  are properties of the reference state, which is fixed by definition. The summation over the first term of the right hand side is zero by the Gibbs-Duhem equation (2.62). Hence,

$$\sum_{j} N_j d\Delta \bar{X}_j^{\text{mix}} = 0 , \qquad (2.68)$$

which is the Gibbs-Duhem equation applied to the mixing process. With this we deduce from (2.66),

$$d\Delta X^{\rm mix} = \sum_{j} \Delta \bar{X}_{j}^{\rm mix} \, dN_{j} \quad . \tag{2.69}$$

#### 2.2.2.2 Partial molal properties from total properties

Obviously, all relationships derived in the previous section can be normalized to the total number of particles (or moles)  $N_{\text{tot}}$ . We just need to replace all extensive state functions E, S, V, H, F, G by molar quantities,  $X \to \tilde{X}$ , and particle numbers (or partial moles) by fractions  $N_j \to \eta_j \equiv N_j/N_{\text{tot}}$ , with  $\sum_j \eta_j = 1$ .

Let us consider a binary system and rewrite Eq. (2.65) for normalized quantities,

$$\Delta \tilde{X}^{\text{mix}} = \eta_1 \Delta \bar{X}_1^{\text{mix}} + \eta_2 \Delta \bar{X}_2^{\text{mix}} . \qquad (2.70)$$

Also from (2.69),

$$d\Delta \tilde{X}^{\text{mix}} = \Delta \bar{X}_1^{\text{mix}} d\eta_1 + \Delta \bar{X}_2^{\text{mix}} d\eta_2 \quad \text{with} \quad d\eta_1 = -d\eta_2 , \qquad (2.71)$$

which gives,

$$\frac{d\Delta \bar{X}^{\text{mix}}}{d\eta_2} = \Delta \bar{X}_1^{\text{mix}} - \Delta \bar{X}_2^{\text{mix}} . \qquad (2.72)$$

Isolating the terms  $\bar{X}_1^{\text{mix}}$  and  $\bar{X}_2^{\text{mix}}$  from the system of equations (2.70) and (2.72),

$$\Delta \bar{X}_j^{\text{mix}} = \Delta \tilde{X}^{\text{mix}} + (1 - \eta_j) \frac{d\Delta \tilde{X}^{\text{mix}}}{d\eta_j} \quad \text{with} \quad j = 1, 2 .$$
 (2.73)

Thus, knowing the total change of the molal quantity  $\Delta \tilde{X}^{\text{mix}}$  and molar fractions  $\eta_j$  of the components, we can compute the partial changes  $\Delta \tilde{X}_j^{\text{mix}}$  for all components.

Example 22 (Partial molal enthalpies upon mixing a binary solution): In this example we calculate the partial molal enthalpies upon mixing a binary solution for a model enthalpy given by  $\Delta H^{\text{mix}} = a\eta_1\eta_2$  and satisfying  $\lim_{\eta_1\to 0} \Delta H^{\text{mix}} = 0$ . Using  $\eta_1 + \eta_2 = 1$  the enthalpy can be rewritten,

$$\Delta H^{\rm mix} = a(\eta_1 - \eta_1^2) = a(\eta_2 - \eta_2^2) \; .$$

Evaluating,

$$\frac{d\Delta \bar{H}^{\rm mix}}{d\eta_j} = a(1 - 2\eta_j)$$

we get,

$$\Delta \bar{H}_1^{\text{mix}} = \Delta H^{\text{mix}} + (1 - \eta_1) \frac{d\Delta \bar{H}^{\text{mix}}}{d\eta_1} = a\eta_2^2 ,$$

and finally,

$$\Delta \bar{H}_j^{\rm mix} = a\eta_{i\neq j}^2$$

A consistency check yields,

$$\Delta H^{\rm mix} = \Delta \bar{H}_1^{\rm mix} \eta_1 + \Delta \bar{H}_2^{\rm mix} \eta_2 \; .$$

#### **2.2.2.3** Partial molal properties of one component from those of others

The partial molal version of the Gibbs-Duhem relation for the mixing process (2.68) is,

$$\sum_{j} \eta_j d\Delta \bar{X}_j^{\text{mix}} = 0 , \qquad (2.74)$$

or restricting to two species,

$$d\Delta \bar{X}_1^{\rm mix} = -\frac{\eta_2}{\eta_1} d\Delta \bar{X}_2^{\rm mix} . \qquad (2.75)$$

Now,  $\lim_{\eta_2\to 0} \bar{X}_2^{\text{sol}} = \bar{X}_2^0$ , since there is nothing to mix. Hence,  $\lim_{\eta_2\to 0} \Delta \bar{X}_2^{\text{mix}} = 0$ . This condition provides a starting point when integrating the last expression,

$$\Delta \bar{X}_{1}^{\text{mix}} = -\int_{0}^{\Delta \bar{X}_{2}^{\text{mix}}} \frac{\eta_{2}}{\eta_{1}} d\Delta \bar{X}_{2}^{\text{mix}} = -\int_{0}^{\eta_{2}} \frac{\eta_{2}}{\eta_{1}} \frac{d\Delta \bar{X}_{2}^{\text{mix}}}{d\eta_{2}} d\eta_{2} .$$
(2.76)

**Example 23** (*Partial molal enthalpies upon mixing a binary solution*): Assume that we have a partial molal enthalpy of component 2 depending on the square of the abundance of the other component 1,

$$\Delta H_2^{
m mix} = a \eta_1^2$$
 .

Then, the above recipe yields,

$$\Delta \bar{H}_1^{\text{mix}} = -\int_0^{\eta_2} \frac{\eta_2}{\eta_1} \frac{d\Delta \bar{H}_2^{\text{mix}}}{d\eta_2} d\eta_2 = -\int_0^{\eta_2} \frac{\eta_2}{\eta_1} \frac{da(1-\eta_2)^2}{d\eta_2} d\eta_2 = a\eta_2^2 \ .$$

#### 2.2.2.4 Relationships among partial molal properties

As seen in Sec. 2.2.2, application of the operator,

$$\left(\frac{\partial}{\partial N_j}\right)_{T,P,N_{k\neq j}}$$
(2.77)

to any total property X yields the corresponding molal property. Applying this operator to the definitions, laws, coefficient relations, and Maxwell equations, we obtain the corresponding molal expressions. For example, the counterpart of the relation H = E + PV is,

$$\bar{H}_{j} \equiv \left(\frac{\partial H}{\partial N_{j}}\right)_{T,P,N_{k\neq j}} = \left(\frac{\partial E}{\partial N_{j}}\right)_{T,P,N_{k\neq j}} + P\left(\frac{\partial V}{\partial N_{j}}\right)_{T,P,N_{k\neq j}} \equiv \bar{E}_{j} + P\bar{V}_{j} , \quad (2.78)$$

and analogously for all other equations. For a solution with various components, we can simply substitute any extensive variable X for each component j,

$$X \longrightarrow \bar{X}_j$$
 . (2.79)

#### 2.2.3 Chemical potential in solutions

We have seen above that, initially introduced for unary systems in Sec. 1.3.2, the concept of chemical potential can be extended to multicomponent systems. We will show below that, if the chemical potential is known as a function of temperature, pressure and composition, then all of the partial molal properties of the system may be computed. The thermodynamic state of a system with J components depends on J + 2 variables,

$$E = E(T, P, N_1, \dots, N_J) \implies dE = TdS - PdV + \sum_{j=1}^{J} \mu_j dN_j$$
(2.80)

with

$$\mu_j \equiv \left(\frac{\partial E}{\partial N_j}\right)_{S,V,N_{k\neq j}} \,. \tag{2.81}$$

Comparing the expression (2.80) with the first law, we identify,

$$\delta A_{rev} = \sum_{j=1}^{J} \mu_j dN_j \tag{2.82}$$

as an additional non-mechanical work. We simply need to substitute,

$$\mu dN \longrightarrow \sum_{j=1}^{J} \mu_j dN_j \tag{2.83}$$

in (1.161) to obtain the corresponding expression for multicomponent systems.

Although the chemical potential can be expressed as partial derivatives of various state energies,

$$\mu_j = \left(\frac{\partial E}{\partial N_j}\right)_{S,V,N_{k\neq j}} = \left(\frac{\partial H}{\partial N_j}\right)_{S,P,N_{k\neq j}} = \left(\frac{\partial F}{\partial N_j}\right)_{T,V,N_{k\neq j}} = \left(\frac{\partial G}{\partial N_j}\right)_{T,P,N_{k\neq j}} = \bar{G}_j$$
(2.84)

only the last one is a partial molal property, distinguished by the fact that the intensive properties temperature and pressure are held constant, e.g.  $\mu_j \neq \bar{E}_j$ . If energies other than the Gibbs free energy are to be expressed as partial molal properties, they need to be related to the Gibbs energy using the expressions (1.160),

$$G_{j} = \mu_{j}$$

$$\bar{S}_{j} = -\left(\frac{\partial \bar{G}_{j}}{\partial T}\right)_{P,N_{k}} = -\left(\frac{\partial \mu_{j}}{\partial T}\right)_{P,N_{k}}$$

$$\bar{V}_{j} = \left(\frac{\partial \bar{G}_{j}}{\partial P}\right)_{T,N_{k}} = \left(\frac{\partial \mu_{j}}{\partial P}\right)_{T,N_{k}}$$

$$\bar{H}_{j} = \bar{G}_{j} + T\bar{S}_{j} = \mu_{j} - T\left(\frac{\partial \mu_{j}}{\partial T}\right)_{P,N_{k}}$$

$$\bar{F}_{j} = \bar{G}_{j} - P\bar{V}_{j} = \mu_{j} - P\left(\frac{\partial \mu_{j}}{\partial T}\right)_{T,N_{k}}$$

$$\bar{E}_{j} = \bar{G}_{j} + T\bar{S}_{j} - P\bar{V}_{j} = \mu_{j} - T\left(\frac{\partial \mu_{j}}{\partial T}\right)_{P,N_{k}} - P\left(\frac{\partial \mu_{j}}{\partial T}\right)_{T,N_{k}}$$
(2.85)

#### 2.2. MULTI-COMPONENT, HOMOGENEOUS, NON-REACTING SYSTEMS 87

The linearity of the expressions allows us to extend them to changes of states,  $\Delta \mu_j = \mu_j - \mu_j^0$ . For example, for a binary system, the Gibbs-Duhem formula (2.74) applied to Gibbs free energy,  $X \longrightarrow G$ , reads,

$$\eta_1 d\Delta \bar{G}_1 + \eta_2 d\Delta \bar{G}_2 = \eta_1 d\Delta \mu_1 + \eta_2 d\Delta \mu_2 = 0 , \qquad (2.86)$$

and the integrated version,

$$\Delta \mu_1 = -\int_0^{\eta_2} \frac{\eta_2}{\eta_1} \frac{d\Delta \mu_2}{d\eta_2} d\eta_2 \ . \tag{2.87}$$

Thus, if  $\Delta \mu_2$  is known as a function of composition at any temperature and pressure, we can also calculate  $\Delta \mu_1$  and all other partial molar state functions according to (2.85), as well as the total properties according to (2.70).

#### 2.2.3.1 Activity in ideal gas solutions

In experiments, instead of the chemical potential, the *activity of a component*  $a_j$  or the *activity coefficient*  $\gamma_j$  are frequently measured,

$$a_j \equiv e^{\Delta \mu_j / k_{\rm B} T} \equiv \eta_j \gamma_j \ . \tag{2.88}$$

When a mixture is produced by combining ideal gases initially stored in different volumes at the same temperature and pressure, as illustrated in Fig. 2.5, every species by itself generates a smaller *partial pressure* in the total volume, corresponding to its abundance. Summed up, however, they reproduce the initial pressure. This is called *Dalton's law*,

$$P_j \equiv \eta_j P$$
 such that  $P = \sum_j P_j$ . (2.89)

Now, we focus on the change experienced by an individual component j during the mixing process, which corresponds to an isothermal expansion of the component,  $(T_0, P_0) \longrightarrow (T_0, P_j = \eta_j P_0)$ . The corresponding change in chemical potential is,

$$d\mu_j = d\bar{G}_j = -\bar{S}_j dT + \bar{V}_j dP \quad \stackrel{dT=0}{\longrightarrow} \quad \bar{V}_j dP \quad , \tag{2.90}$$

since temperature does not change. The partial molal volume can be evaluated from,

$$\bar{V}_{j} = \left(\frac{\partial V}{\partial N_{j}}\right)_{T,P,N_{k\neq j}}$$

$$\stackrel{\text{ideal}}{\longrightarrow} \left(\frac{\partial \frac{Nk_{\mathrm{B}}T}{P}}{\partial N_{j}}\right)_{T,P,N_{k\neq j}} = \left(\frac{\partial \sum_{k} \frac{N_{k}k_{\mathrm{B}}T}{P}}{\partial N_{j}}\right)_{T,P,N_{k\neq j}} = \frac{k_{\mathrm{B}}T}{P} ,$$

$$(2.91)$$

assuming ideal gases. With this we can now proceed to integrate the chemical potential change (2.90),

$$\Delta \bar{G}_j = \Delta \mu_j = \mu_j - \mu_j^0 = \int_{P_0}^{P_j} \bar{V}_j dP_T = k_{\rm B} T \ln \frac{P_j}{P_0} = k_{\rm B} T \ln \eta_j .$$
(2.92)

Comparing with the chemical potential obtained from the definition (2.88),

$$\Delta \mu_j = k_{\rm B} T \ln a_j \,, \tag{2.93}$$

we see that, for ideal gas solutions the abundance and the activity are identical, which is to say the activity coefficient is  $\gamma_j = 1$ . Based on the expressions (2.85), we can also calculate the dependence of other partial molal properties on the abundances,

partial molal property			total property	
$\Delta \bar{G}_j$	$= k_{\rm B}T \ln \eta_j$	$\Delta \tilde{G}^{\min}$	$= k_{\rm B}T \sum \eta_j \ln \eta_j$	
$\Delta \bar{S}_j = -\left(\frac{\partial \Delta \bar{G}_j}{\partial T}\right)_{P,N_k}$			$= -k_{\rm B} \sum \eta_j \ln \eta_j$	
$\Delta \bar{V}_j = \left(\frac{\partial \Delta \bar{G}_j}{\partial P}\right)_{T,N_k}$		$\Delta \tilde{V}^{\rm mix}$		(2.94)
$\Delta \bar{H}_j = \Delta \bar{G}_j + T \Delta \bar{S}_j$	= 0	$\Delta \tilde{H}^{\mathrm{mix}}$	= 0	
$\Delta \bar{F}_j = \Delta \bar{G}_j - P \Delta \bar{V}_j$	$= k_{\rm B}T \ln \eta_j$	$\Delta \tilde{F}^{\text{mix}}$	$= k_{\rm B}T \sum \eta_j \ln \eta_j$	
$\Delta \bar{E}_j = \Delta \bar{G}_j + T \Delta \bar{S}_j - P \Delta \bar{V}_j$	= 0	$\Delta \tilde{E}^{\text{mix}}$	$= 0$ $= k_{\rm B}T \sum \eta_j \ln \eta_j$ $= 0$	

The dependencies are plotted in Fig. 2.6(a,b) for a two-component system. We notice that (i) the curves are symmetric with respect to  $\eta_j \leftrightarrow 1 - \eta_j$ ; (ii) their slopes are vertical for  $\eta_j \longrightarrow 0, 1$ ; (iii)  $\Delta S_j^{\text{mix}}$  is temperature-independent.

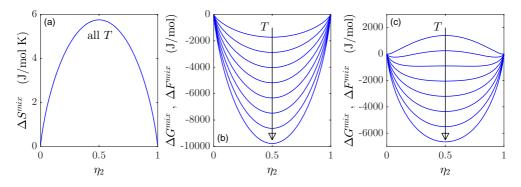


Figure 2.6: (code) Dependence of state functions on composition and temperature in the range between 300 K and 1700 K. (a) The entropy for an ideal gas and a regular solution are identical. (b) Gibbs free and Helmholtz free energy for an ideal gas solution and (c) for a regular solution.

The results (2.94) obtained for an *ideal solution* are extremely useful to benchmark deviations observed in real solutions.

#### 2.2.3.2 Fugacity in real solutions

For *real solutions* for which the ideal gas equation does not hold, the partial molal volume cannot be determined from Eq. (2.91), but must be experimentally determined.

It is often interesting to define a 'deviation volume',

$$\mathfrak{V}_j \equiv \bar{V}_j - \frac{k_{\rm B}T}{P} \ . \tag{2.95}$$

In analogy to (2.92), the chemical potential change can then be written,

$$\Delta \mu_j = \int_{P_0}^{P_j} \bar{V}_j dP = \int_{P_0}^{P_j} \left(\frac{k_{\rm B}T}{P} + \mathfrak{V}_j\right) dP \qquad (2.96)$$
$$= k_{\rm B}T \ln \frac{P_j}{P_0} + \int_{P_0}^{P_j} \mathfrak{V}_j dP \equiv k_{\rm B}T \ln \frac{f_j}{P_0} \ .$$

The last equality of (2.96) defines the *fugacity* of a component of a mixture,

$$f_j = P_j \exp\left(\frac{1}{k_{\rm B}T} \int_{P_0}^{P_j} \mathfrak{V}_j dP\right) .$$
(2.97)

As the deviation from ideal gas behavior, measured by  $\mathfrak{V}_j$  diminishes, the fugacity of component j approaches its partial pressure. Measurement of the fugacity of one component over a range of temperature, pressure, and composition is sufficient to describe the behavior of real gas mixtures completely in that range.

#### 2.2.3.3 Activity in real solutions

Remembering that the chemical potential can also be expressed in terms of activity via Eq. (2.92), we see that activity and fugacity are intrinsically related,

$$f_j = P_0 a_j$$
. (2.98)

From (2.92),

$$\Delta \bar{G}_j = k_{\rm B} T \ln a_j = k_{\rm B} T \ln \eta_j \gamma_j = \Delta \bar{G}^{\rm id} + \Delta \bar{G}^{\rm xs}$$
(2.99)  
with  $\Delta \bar{G}^{\rm id} \equiv k_{\rm B} T \ln \eta_j$  and  $\Delta \bar{G}^{\rm xs} \equiv k_{\rm B} T \ln \gamma_j$ .

The activity coefficient  $\gamma_j = \gamma_j(T, P, \eta_j)$  quantifies the deviation from ideal solution behavior; if  $\gamma_j > 1$  then the component j 'acts' as if its abundance were more than expected from a supposed ideal gas behavior.

Using the expressions for the thermodynamic potentials of the first column of Tab. (2.93), we can also express the other partial molal properties (PMP) in terms of activity or activity coefficient,

#### 2.2.4 Models of real solutions

The ideal solution assumption disregards any features emanating from properties of the microscopic constituents. Hence, at same temperature and composition all ideal solutions are equal. More sophisticated models are required to remove this degeneracy.

#### 2.2.4.1 Regular and non-regular solutions

One real solution model is the *regular solutions* model. It is based on two assumptions:

1. The mixing entropy is that of an ideal solution:

$$\Delta \tilde{S}^{\text{mix,rl}} = \Delta \tilde{S}^{\text{mix,id}} = -R_{\text{g}} \sum_{j} \eta_{j} \ln \eta_{j} . \qquad (2.101)$$

2. The solution enthalpy is a function of composition, and not zero as in ideal solutions,

$$\Delta \tilde{H}^{\text{mix,rl}} = \Delta \tilde{H}^{\text{mix,xs}}(\eta_j) . \qquad (2.102)$$

Because, the excess mixing entropy vanishes  $\Delta \tilde{S}^{\text{mix,xs}} \equiv \Delta \tilde{S}^{\text{mix,rl}} - \Delta \tilde{S}^{\text{mix,id}} = 0$ , the excess Gibbs free energy  $\tilde{G} = \tilde{H} - T\tilde{S}$  becomes equal to the excess mixing enthalpy,

$$\Delta \tilde{G}^{\text{mix,xs}} = (\Delta \tilde{H}^{\text{mix,rl}} - T\Delta \tilde{S}^{\text{mix,rl}}) - (\Delta \tilde{H}^{\text{mix,id}} - T\Delta \tilde{S}^{\text{mix,id}})$$
(2.103)  
=  $\Delta \tilde{H}^{\text{mix,xs}}$ .

Thus, in regular solutions, because the entropy of mixing is defined to be zero, the excess Gibbs energy is equal to the enthalpy of mixing, which is a function of composition, but not temperature. Since the temperature derivative of the excess Gibbs energy is equal to minus the excess entropy of mixing,  $S_j = (\partial G_j / \partial P)_{T,N_j}$ , the temperature derivative of  $\Delta \bar{G}^{\text{mix,xs}}$  and hence  $\Delta \bar{H}^{\text{mix}}$  must be zero.

For the components j, we have from Eq. (2.99),

$$\Delta \bar{G}^{\min,xs} = k_{\rm B} T \ln \gamma_j \qquad \Longrightarrow \qquad \gamma_j = e^{\Delta \bar{H}_j^{\min,xs}/k_{\rm B} T} \ . \tag{2.104}$$

Since, all properties of a solution can be calculated from a known activity coefficient  $\gamma_j$ , the regular solution model focuses upon the heat of mixing as a function of composition.

**Example 24** (*Real solution model with a single adjustable parameter*): Let us suppose the heat of mixing for a binary solution can be described by the simple formula,

$$\Delta \bar{H}_j^{\text{mix}} = \Delta \bar{G}_j^{\text{mix,xs}} = a_0 \eta_1 \eta_2 \; .$$

Then,

$$\Delta \bar{G}^{\text{mix}} = \sum_{j} \eta_j (\Delta \bar{G}^{\text{mix,id}} + \Delta \bar{G}^{\text{mix,xs}})$$
$$= k_{\text{B}} T(\eta_1 \ln \eta_1 + \eta_2 \ln \eta_2) + a_0 \eta_1 \eta_2$$

The behavior is shown in Fig. 2.6(c).

A solution is called 'non-regular' when the coefficients of the solution model additionally depend on temperature, for example,

$$\Delta \bar{H}_j^{\text{mix}} = [a_1(T)\eta_1 + a_2(T)\eta_2]^2 . \qquad (2.105)$$

#### 2.2.4.2 Atomistic model for real solutions

In Sec. 1.2.7 we have seen, that the behavior of real gases can be somewhat different from that of an ideal gas and how to incorporate this in a heuristic model. The justification of the van der Waals equation (1.127) was the existence of interparticle forces capable of storing energy depending on the mean interparticle distance [see Fig. 1.6(a)].

The interparticle forces obviously depend on the colliding partners, the interaction energy  $V_{11}$  ruling a collision between two particles of type j = 1 will be different from  $V_{22}$  and  $V_{12}$ . Hence, in multi-component systems the corrections to the real solution model must depend on the fractions  $\eta_1$  and  $\eta_2$ .

In a random mixture, the probability for collisions between identical and between different particles scales as,

$$p_{jj} = \eta_j^2$$
 and  $p_{12} = 2\eta_1\eta_2$ . (2.106)

The presence of collisions different particles motivates the ansatz for the mixing entropy made in example 20,

$$\Delta H^{\rm mix} = a\eta_1\eta_2 \ . \tag{2.107}$$

Do the Excs. 2.2.6.1 to 2.2.6.4.

#### 2.2.5 Osmotic pressure

*Osmosis* is a physical process in which any solvent moves across a selectively semipermeable membrane (permeable to the solvent, but not the solute) separating two solutions of different concentrations, as depicted in Fig. 2.7. Osmosis can be made to do exert work.

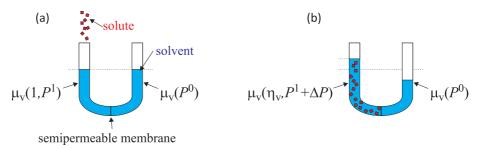


Figure 2.7: Osmosis occurs when two solutions containing different concentrations of solute are separated by a selectively permeable membrane. Solvent molecules pass preferentially through the membrane from the low-concentration solution to the solution with higher solute concentration. The transfer of solvent molecules will continue until osmotic equilibrium is attained. (a) Pressure balance without solute and (b) with solute.

Without solute [situation shown in Fig. 2.7(a)] the chemical potential of the solvent (index 'v') in the compartment left to the membrane (subscript '1') and on the right (subscript '0') are equal,

$$\mu_{\rm v}^1(P^1) = \mu_{\rm v}^0(P^0) \quad \text{where} \quad P^1 = P^0$$
(2.108)

are the pressures in both compartment.

Having introduced a solute (index 's') into the left compartment [situation shown in Fig. 2.7(b)], the chemical potential in the left compartment must still be the same, as it is forced to equilibrate with the one in the right compartment which remains unchanged <sup>3</sup>. However, the introduction of the solute reduces the molar fraction of the solvent from  $\eta_{\rm v} = 1$  to a value  $\eta_{\rm v} \in [0, 1]$ . This also reduces the chemical potential which, according to Eq. (2.88) or Fig. 2.6(b) now also depends on  $\eta_{\rm v}$ . In order to maintain the chemical potential balanced, the system reacts by increasing the pressure  $P^{(1)}$  in the left compartment. We can therefore write the chemical potential of the solvent in equilibrium on both sides of the membrane,

$$\mu_{\rm v}^1(\eta_{\rm v}, P^0 + \Delta P) = \mu_{\rm v}^1(1, P^0) = \mu_{\rm v}^0(P^0) . \qquad (2.109)$$

The difference in pressure  $\Delta P$  of the two compartments is the *osmotic pressure* exerted by the solute.

In order to find the osmotic pressure, we consider equilibrium between a solution containing solute and pure solvent, as described by Eq. (2.109). Exploiting the definition (2.88) of the *activity coefficient*  $\gamma_{\rm v}$ , we can write the left hand side as,

$$\mu_{\rm v}^1(\eta_{\rm v}, P^0 + \Delta P) = \mu_{\rm v}^1(1, P^0 + \Delta P) + k_{\rm B}T\ln(\gamma_{\rm v}\eta_{\rm v}) . \qquad (2.110)$$

The product  $\gamma_{\rm v}\eta_{\rm v}$  is also known as the activity of the solvent, which for water is the water activity  $a_{\rm aq} = \gamma_{\rm aq}\eta_{\rm aq} = 1$ . The pressure change is given by,

$$\mu_{\rm v}^1(1, P + \Delta P) = \mu_{\rm v}^0(1, P^0) + \int_P^{P + \Delta P} \tilde{V}(P') dP' , \qquad (2.111)$$

in analogy to (2.96). In order to fulfill the equilibrium condition (2.109), the chemical potential change (2.111) induced by reduction of the molar fraction  $\gamma_{\rm v}$  must compensate the chemical potential change (2.112) induced by osmotic pressure,

$$\int_{P}^{P+\Delta P} \tilde{V}(P') dP' \stackrel{\text{equil.}}{=} -k_{\text{B}} T \ln(\gamma_{\text{v}} \eta_{\text{v}}) . \qquad (2.112)$$

If the liquid is incompressible, the molar volume is constant,  $\tilde{V}(P') \equiv \tilde{V}$ , and the integral becomes  $\tilde{V}\Delta P$ . Thus, we get,

$$\Delta P = -\frac{k_{\rm B}T}{\tilde{V}}\ln(\gamma_{\rm v}\eta_{\rm v}) \ . \tag{2.113}$$

Generally, the activity coefficient is a function of concentration and temperature. However, dilute mixtures (characterized by  $\eta_{\rm s} \ll 1$  and  $N_{\rm s} \ll N_{\rm v}$ ) are often well described as ideal solutions, for which  $\gamma_{\rm v} \simeq 1$ ,

$$\Delta P = -\frac{k_{\rm B}T}{\tilde{V}} \ln \gamma_{\rm v} \eta_{\rm v} \stackrel{\gamma_{\rm v} \simeq 1}{\simeq} -\frac{k_{\rm B}T}{\tilde{V}} \ln \eta_{\rm v} = -\frac{k_{\rm B}T}{\tilde{V}} \ln(1-\eta_{\rm s}) \qquad (2.114)$$
$$\stackrel{\eta_{\rm s} \ll 1}{\simeq} \frac{k_{\rm B}T}{\tilde{V}} \eta_{\rm s} = \frac{k_{\rm B}T}{\tilde{V}} \frac{N_{\rm s}}{N_{\rm s} + N_{\rm v}}$$
$$\stackrel{N_{\rm s} \ll N_{\rm s}}{\simeq} \frac{k_{\rm B}T}{\tilde{V}} \frac{N_{\rm s}}{N_{\rm v}} = \frac{k_{\rm B}T}{V} N_{\rm s} = k_{\rm B}T n_{\rm s} .$$

<sup>&</sup>lt;sup>3</sup>Note that the solvent is the only component free to flow toward equilibrium.

In the third line, we defined the density  $n_{\rm s} \equiv N_{\rm s}/V$ .

For aqueous solutions of salts, ionization must be taken into account. In such cases, the osmotic pressure can be generalized to the *van't Hoff* law,

$$\Delta P = i_{\rm vH} R_{\rm g} T c \quad , \tag{2.115}$$

 $i_{\rm vH}$  van't Hoff factor (the number of particles the solute dissociates into; for example,  $i_{\rm vH} = 2$  for NaCl, since it dissociates into Na<sup>+</sup> and Cl<sup>-</sup>. c is the molarity of the solute (in mol/L). Do the Exc. 2.2.6.5.

#### 2.2.6 Exercises

#### 2.2.6.1 Ex: Partial pressures

A closed cylindrical reservoir with the base area  $S = 10 \text{ cm}^2$  is kept at a constant temperature  $T = 27 \,^{\circ}\text{C}$ . It is divided in two volumes by an airtight mobile disk with the mass  $m = 10 \,\text{kg}$ . The upper volume  $V_{\text{O}_2}$  contains  $\eta_{\text{O}_2} = 1 \,\text{mol}$  of oxygen, the lower volume  $V_{\text{N}_2}$  contains the same amount of nitrogen. Due to its weight the disc finds an equilibrium position when the lower volume is  $V_{\text{N}_2} = 10 \,\text{L}$ .

a. What are the masses  $m_{O_2}$  and  $m_{N_2}$  of the gases?

b. What are the pressures  $P_{O_2}$  and  $P_{N_2}$ ?

c. What is the upper volume  $V_{O_2}$ ?

d. What are the densities  $n_{O_2}$  and  $n_{N_2}$ ?

e. Now the disc has a hole, so that the gases can mix and the disc falls to the bottom of the reservoir. What is the final pressure of the mixture?

#### 2.2.6.2 Ex: Gibbs-Duhem integration

For an ideal solution, it is known that for component 2,

$$\Delta \bar{G}_2 = R_{\rm g} T \ln \eta_2$$
.

Use the Gibbs-Duhem integration (2.76) to derive the corresponding relation for component 1.

#### 2.2.6.3 Ex: Oxygen concentration in a metal

Titanium metal is capable of dissolving up to 30 atomic percent oxygen, a feature that is interesting for the realization of ultra high vacuum *sublimation pumps*. Consider a solid solution in the system Ti + O containing an atom fraction,  $\eta_O = 0.12$ . The molar volume of this alloy is  $\tilde{V}_{Ti+O} = 10.68 \text{ cm}^3/\text{mol}$ . Calculate:

a. The weight percent of O in the solution.

b. The molar concentration  $(mol/cm^3)$  of O in the solution.

c. The mass concentration  $(g/cm^3)$  of O in the solution.

d. Use these calculations to deduce general expressions for weight percent, molar and mass concentrations of a component in a binary solution in terms of the atom fraction,  $\eta_2$ , the molar volume  $\tilde{V}_{1+2}$ , and the molecular weights of the elements involved.

#### 2.2.6.4 Ex: Gibbs-Duhem rule

Given that the volume change upon mixing of a solution obeys the relation  $\tilde{V}^{\text{mix}} = a\eta_1\eta_2^2$ ,

a. derive expressions for the partial molal volumes of each of the components as functions of composition;

b. demonstrate that your result is correct by using it to compute  $\tilde{V}^{mix}$  and showing that the equation above is recovered.

#### 2.2.6.5 Ex: Osmotic pressure of a NaCl solution

Calculate the osmotic pressure in a 1 mol/L solution of NaCl at  $25^{\circ}$ .

## 2.3 Multi-component, heterogeneous, non-reacting systems

#### 2.3.1 Equilibrium conditions

Expressions for multi-component systems require addition of terms describing particle exchange,  $\sum_{j} \mu_{j} dN_{j}$ . For example, the combined first and second law for homogeneous multi-component reads,

$$dE = TdS - PdV + \sum_{j=1}^{J} \mu_j dN_j .$$
 (2.116)

Now, we assume that each component exists in  $\Gamma$  different phases. Each phase viewed as a system exchanges heat, work, and matter with the other phases and with the reservoir,

$$dE^{\gamma} = T^{\gamma} dS^{\gamma} - P^{\gamma} dV^{\gamma} + \sum_{j=1}^{J} \mu_j^{\gamma} dN_j^{\gamma} , \qquad (2.117)$$

for all phases  $\gamma = \alpha, \beta, \dots$  For the extensive properties V, S, E, H, F, G the value for the property of the system is the sum of the parts,

$$X^{\text{syst}} = \sum_{\gamma=1}^{\Gamma} X^{\gamma} . \qquad (2.118)$$

When the system is taken through an arbitrary change of state, then the change of  $X^{\text{syst}}$  is simply the sum of the changes that each phase experiences,

$$dX^{\text{syst}} = d\left(\sum_{\gamma=1}^{\Gamma} X^{\gamma}\right) = \sum_{\gamma=1}^{\Gamma} dX^{\gamma} .$$
(2.119)

As an example, let us regard a change in internal energy,

$$dE^{\text{syst}} = \sum_{\gamma=1}^{\Gamma} \left( T^{\gamma} dS^{\gamma} - P^{\gamma} dV^{\gamma} + \sum_{j=1}^{J} \mu_j^{\gamma} dN_j^{\gamma} \right) .$$
 (2.120)

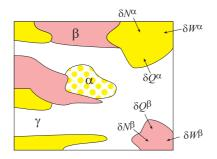


Figure 2.8: Heat work, and particle exchange in a micro structure with 3 components and two phases.

To find the equilibrium conditions, we need to express the entropy. We solve the Eq. (2.117) for  $dS^{\gamma}$  and sum up the entropies for all phases,

$$dS^{\text{syst}} = \sum_{\gamma=1}^{\Gamma} dS^{\gamma} = \sum_{\gamma=1}^{\Gamma} \left( \frac{1}{T^{\gamma}} dE^{\gamma} + \frac{P^{\gamma}}{T^{\gamma}} dV^{\gamma} - \frac{1}{T^{\gamma}} \sum_{j=1}^{J} \mu_j^{\gamma} dN_j^{\gamma} \right) .$$
(2.121)

The condition for equilibrium is  $S^{\text{syst}} = \text{maximal. Eq. } (2.121)$  contains  $\Gamma \times (2+J)$  variables, but their number is reduced if the system is isolated from the reservoir,  $dE^{\text{syst}} = dV^{\text{syst}} = dN^{\text{syst}} = 0$ . Let us suppose there are only two phases  $\gamma = \alpha, \beta$ . Then the isolation assumption reads,

$$dE^{\alpha} = -dE^{\beta}$$
 ,  $dV^{\alpha} = -dV^{\beta}$  ,  $dN^{\alpha} = -dN^{\beta}$  , (2.122)

and the expression (2.121) becomes,

$$dS^{\text{syst,iso}} = \left(\frac{1}{T^{\alpha}} - \frac{1}{T^{\beta}}\right) dE^{\alpha} + \left(\frac{P^{\alpha}}{T^{\alpha}} - \frac{P^{\beta}}{T^{\beta}}\right) dV^{\alpha} - \sum_{j=1}^{J} \left(\frac{\mu_{j}^{\alpha}}{T^{\alpha}} - \frac{\mu_{j}^{\beta}}{T^{\beta}}\right) dN_{j}^{\alpha}$$
$$\stackrel{!}{=} 0 . \tag{2.123}$$

From this follows,

$$T^{\alpha} = T^{\beta}$$
 thermal equilibrium  

$$P^{\alpha} = P^{\beta}$$
 mechanical equilibrium (2.124)  

$$\mu_{j}^{\alpha} = \mu_{j}^{\beta} , \quad \forall j \leq J$$
 chemical equilibrium

This rule can be easily generalized to more than two phases by pairwise comparison of the phases. We immediately see that,

$T^{\alpha} = T^{\beta} = \dots$	$T = T^{\Gamma}$	thermal equilibrium	
$P^{\alpha} = P^{\beta} = \dots$	$P^{\Gamma}$	mechanical equilibrium	(2.125)
$\mu_j^{\alpha} = \mu_j^{\beta} = \dots$	$\lambda = \mu_j^{\Gamma}  ,  \forall j \leq J$	chemical equilibrium	

These equations form the basis for the construction and calculation of multi-component multi-phase phase diagrams.

#### 2.3.1.1 The Gibbs phase rule

An interesting question is, how many independent variables are needed to completely describe a composite system. This number f is called the number of macroscopic thermodynamic degrees of freedom.

The system (2.125) consists of  $(\Gamma - 1) \times (2 + J)$  equations and contains  $\Gamma \times (2 + J)$  variables. However, the Gibbs-Duhem equation (2.54) imposes additional constraints relating the chemical potentials between the components for all  $\Gamma$  allotropic phases <sup>4</sup>. Hence,

$$f = \Gamma \times (2+J) - (\Gamma - 1) \times (2+J) - \Gamma$$
, (2.126)

that is,

$$\boxed{\mathfrak{f} = J + 2 - \Gamma} . \tag{2.127}$$

The rule assumes the components do not react with each other. The number of degrees of freedom is the number of independent intensive variables, i.e. the largest number of thermodynamic parameters such as temperature or pressure that can be varied simultaneously and arbitrarily without determining one another.

#### 2.3.2 Structure of phase diagrams

Phase diagrams are graphical representations of the domains of stability of the various classes of structures (one, two, or more phases) that a system may have mostly in  $(T, P, \eta_j)$ -space. A unary system (J = 1) with  $\Gamma$  coexisting phases has, according to the Gibbs phase rule,  $\mathfrak{f} = 3 - \Gamma$  degrees of freedom. From the fact that  $\mathfrak{f}$  decreases with the number of phases we deduce, that single-phase regions require the largest amount of variables for their specification. Consequently, the graphical space in which the phase diagram is constructed must have J+1 independent coordinates to allow for a representation of the full range of behavior of the single-phase regions. A unary system thus can be plotted in a (P, T)-diagram, while a binary system already requires a three-dimensional space, e.g.  $(T, P, \eta_2)$ . As printed pages only have two dimensions, one has to resort to sections across multi-phase diagrams or to projections. Sections provide quantitative information, while projections illustrate better general relationships. Do the Exc. 2.3.3.1 and 2.3.3.2.

**Example 25** (*Phase diagrams*): According to the Gibbs phase rule, a unary homogeneous system has  $\mathfrak{f} = 2$  degrees of freedom. A unary heterogeneous system with two (or more) phases ( $\mathfrak{f} \leq 2$ ) is characterized by phase boundaries (or triple points), which can be conveniently represented in a plane *PT*-diagram.

#### 2.3.3 Exercises

#### 2.3.3.1 Ex: Volume change in a multi-phase multi-component system

Use Eq. (2.119) to write out a general expression for the change of volume of a threephase two-component system including all 12 terms.

<sup>&</sup>lt;sup>4</sup>This comes down to removing particle number  $N_j$  as an independent variable.

#### 2.3.3.2 Ex: Phase diagram of water

Sketch the phase diagram for pure water in (P, V) space. Be careful to incorporate the observation that solid water shrinks upon conversion to the liquid state. Discuss complications in the structure of the diagram that derive from this fact.

# 2.4 Continuous, non-uniform systems exposed to external forces

When we discussed thermodynamic equilibrium in Secs. 1.3 and 2.1, we tacitly assumed that the intensive properties within a phase are uniform, i.e. a single temperature, pressure, or composition can be assigned to a particular phase  $\alpha$ , and the same holds for the chemical potential and all partial molal properties. On the other hand, those properties can vary from phase to phase.

In the presence of external force fields the situation is different. Equilibrated systems may then exhibit temperature, pressure, or composition profiles. One example is the atmosphere on Earth, whose vertical temperature and pressure profile is described by the barometric formula studied in Excs. 1.1.4.3 and 1.1.4.3; an atomic gas confined in a harmonic trapping potential develops a radial density profile studied in Excs. 4.1.7.14 to 4.1.7.16; mixtures submitted to centrifuges may experience a separation of their components; and an electrostatic field will separate components with different charges.

To handle thermodynamic properties in such locally homogeneous but globally non-uniform systems, we need to introduce the concept of *densities* of extensive thermodynamic quantities, e.g. the energy density, which are scalar fields, i.e. local intensive properties associated with each point of the system in space.

#### 2.4.1 Thermodynamic densities

For each extensive property of a system,  $X \in \{S, V, E, F, H, G, N_j\}$ , we may define a corresponding local density,

$$x(\mathbf{r}) \equiv \frac{\delta X}{\delta V} , \qquad (2.128)$$

where the V is a volume element near the point located at the coordinates  $\mathbf{r}$ . Here, we use the symbol  $\delta$  for spatial differentials to distinguish them from thermodynamic state changes denoted by the symbol d. Then,  $x(\mathbf{r})\delta V$  is the total value of the extensive property X in the volume element and,

$$X = \int_{V} x(\mathbf{r})\delta V \tag{2.129}$$

in the whole system. Changes of this property along a thermodynamic process are expressed as usual,

$$dX_V = \int_V dx(\mathbf{r})\delta V , \qquad (2.130)$$

where we assume that these changes do not modify the volume.

Let us now calculate the differential of the energy density using the prescription (2.128) for a thermodynamic process. Since the process does not change the volume element, we can write,

$$de(\mathbf{r}) = \frac{\delta dE_V}{\delta V} = \frac{\delta}{\delta V} \left( T dS_V - P dV_V + \sum_j \mu_j dN_{jV} \right)$$

$$= T \frac{d\delta S_V}{\delta V} + \sum_j \mu_j \frac{d\delta N_{jV}}{\delta V} = T ds(\mathbf{r}) + \sum_j \mu_j dn_j(\mathbf{r}) ,$$
(2.131)

where s is the entropy density and  $n_j$  the molar density of the component j. That is, we can derive local versions for all thermodynamic relationships.

### 2.4.2 Equilibrium conditions

#### 2.4.2.1 Without external force field

Integrating Eq. (2.131) we get, resolved by entropy

$$dS = \int_{V} \left( \frac{1}{T} de - \frac{1}{T} \sum_{j} \mu_{j} dn_{j} \right) \delta V . \qquad (2.132)$$

If during the thermodynamic process the system is isolated against energy and particle exchange,

$$0 = dE = \int_{V} de(\mathbf{r})\delta V \quad \text{and} \quad 0 = dN_j = \int_{V} dn_j(\mathbf{r})\delta V .$$
 (2.133)

Equilibrium is reached when the entropy is maximum, and a necessary condition for that is,

$$dS - \sum_{j} k_{\rm B} \alpha_j dN_j - k_{\rm B} \beta dE = 0 \qquad (2.134)$$

for any value of the Lagrange multipliers  $\alpha_j$  and  $\beta$ . Substituting (2.132) and (2.133),

$$0 = \int_{V} \left( \frac{1}{T} de(\mathbf{r}) - \frac{1}{T} \sum_{j} \mu_{j} dn_{j}(\mathbf{r}) \right) \delta V - k_{\mathrm{B}} \beta \int_{V} de(\mathbf{r}) \delta V - \sum_{j} k_{\mathrm{B}} \alpha_{j} \int_{V} dn_{j}(\mathbf{r}) \delta V ,$$
(2.135)

which implies,

$$0 = \left(\frac{1}{T} - k_{\rm B}\beta\right) de(\mathbf{r}) - \sum_{j} \left(\frac{\mu_j}{T} + k_{\rm B}\alpha_j\right) dn_j(\mathbf{r}) . \qquad (2.136)$$

We conclude,

$$\beta = \frac{1}{k_{\rm B}T} \qquad , \qquad \alpha_j = -\frac{\mu_j}{k_{\rm B}T} \ . \tag{2.137}$$

Since  $\alpha_j$  and  $\beta$  are constants, this means that temperature and chemical potential cannot depend on position,

$$\nabla T = 0 = \nabla \mu_j \ . \tag{2.138}$$

To derive the condition for mechanical equilibrium, we apply the operator (2.55) on the Gibbs-Duhem relation (2.54) resolved by one of the species j, that is,

$$\left(\frac{\partial}{\partial N_j}\right)_{P,T,N_{k\neq j}} \quad \text{applied to} \quad N_j d\mu_j = -SdT + VdP - \sum_{k\neq j} N_k d\mu_k , \quad (2.139)$$

and obtain the partial molal equation,

$$d\mu_j = -\bar{S}_j dT + \bar{V}_j dP - \sum_{k \neq j} N_k \left(\frac{\partial d\mu_k}{\partial N_j}\right)_{P,T,N_{k \neq j}} .$$
(2.140)

We now interpret the differential forms as gradients,  $d \to d_{\mathbf{r}} \to \nabla$ ,

$$\nabla \mu_j = -\bar{S}_j \nabla T + \bar{V}_j \nabla P - \sum_{k \neq j} N_k \left(\frac{\partial \nabla \mu_k}{\partial N_j}\right)_{P,T,N_{k \neq j}} .$$
(2.141)

As we already found the equilibrium conditions  $\nabla T = 0 = \nabla \mu_j$ , we get,

$$\bar{V}_j \nabla P = \sum_{k \neq j} N_k \left( \frac{\partial \nabla \mu_k}{\partial N_j} \right)_{P,T,N_{k \neq j}} .$$
(2.142)

Multiplying both sides with  $\eta_j$  and summing over all components, and exploiting the fact that summation over all partial molal volumes produces the total molar volume,  $\sum_i \eta_j \bar{V}_j = \tilde{V}$ ,

$$\tilde{V}\nabla P = \sum_{j} \eta_{j} \sum_{k \neq j} N_{k} \left(\frac{\partial \nabla \mu_{k}}{\partial N_{j}}\right)_{P,T,N_{k \neq j}} .$$
(2.143)

The right-hand side can be shown to vanish using the Gibbs-Duhem equation (2.62). Hence,

$$\nabla P = 0 \ . \tag{2.144}$$

The results (2.138) and (2.144) were expected and only tell us that there is nothing wrong with the density formalism.

### 2.4.2.2 With external force field

Let us now study the impact of time invariant external forces. The time invariance is obviously necessary to allow the system to reach a steady state. If the force is conservative, it can be derived from a potential,

$$\mathbf{F}(\mathbf{r}) = -\nabla\Phi(\mathbf{r}) \ . \tag{2.145}$$

The work executed by this force,  $\delta W_{\text{ext}} = dW_{\text{ext}} = \mathbf{F} \cdot d\mathbf{r}$ , then does not depend on the path taken between start and end point,

$$W_{\text{ext}} = \int_{\mathbf{r}_1}^{\mathbf{r}_2} \mathbf{F} \cdot d\mathbf{r} = -\int_{\mathbf{r}_1}^{\mathbf{r}_2} \nabla \Phi(\mathbf{r}) \cdot d\mathbf{r} = -\int_{\Phi(\mathbf{r}_1)}^{\Phi(\mathbf{r}_2)} \delta \Phi(\mathbf{r}) = \Phi(\mathbf{r}_1) - \Phi(\mathbf{r}_2) . \quad (2.146)$$

Forces act on masses  $M_j$ , or charges  $Q_j$  carried by particles. The mass contained in a volume element  $\delta V$  is,

$$\delta m = \sum_{j} M_{j} n_{j} \delta V . \qquad (2.147)$$

The total potential energy is the sum of the potential energies to which the mass elements  $\delta m$  are subject,

$$E_{\rm pot} = \int_{V} \frac{\delta \Phi(\mathbf{r})}{\delta V} \delta V = \int_{V} \frac{\delta \Phi(\mathbf{r})}{\delta m} \delta m(\mathbf{r}) = \int_{V} \frac{\delta \Phi(\mathbf{r})}{\delta m} \sum_{j} M_{j} n_{j} \delta V . \qquad (2.148)$$

Including the internal energy the total energy differential is then,

$$dE_{\rm tot} = dE + dE_{\rm pot} = \int_V de(\mathbf{r})\delta V + \int_V \frac{\delta\Phi(\mathbf{r})}{\delta m} \sum_j M_j dn_j \delta V . \qquad (2.149)$$

Repeating the entropy maximization procedure (2.135), we now get,

$$0 = dS - k_{\rm B}\beta dE_{\rm tot} - \sum_{j} k_{\rm B}\alpha_j dN_j \qquad (2.150)$$
$$= \int_V \left(\frac{1}{T} de(\mathbf{r}) - \frac{1}{T} \sum_{j} \mu_j dn_j(\mathbf{r})\right) \delta V$$
$$- k_{\rm B}\beta \left(\int_V de(\mathbf{r}) + \int_V \frac{\delta \Phi(\mathbf{r})}{\delta m} \sum_{j} M_j dn_j(\mathbf{r})\right) \delta V - \sum_{j} k_{\rm B}\alpha_j \int_V dn_j(\mathbf{r}) \delta V ,$$

which implies,

$$0 = \left(\frac{1}{T} - k_{\rm B}\beta\right)de(\mathbf{r}) - \sum_{j}\left(\frac{\mu_j}{T} + k_{\rm B}\beta\frac{\delta\Phi(\mathbf{r})}{\delta m}M_j + k_{\rm B}\alpha_j\right)dn_j(\mathbf{r}) .$$
(2.151)

We conclude,

$$T = \frac{1}{k_{\rm B}\beta} \qquad , \qquad \frac{\mu_j}{T} + k_{\rm B}\beta \frac{\delta\Phi(\mathbf{r})}{\delta m} M_j + k_{\rm B}\alpha_j = 0 \ . \tag{2.152}$$

Since  $\alpha_i$  and  $\beta$  are constants,

$$\nabla T = 0 = \nabla \left( \mu_j + M_j \frac{\delta \Phi(\mathbf{r})}{\delta m} \right)$$
 (2.153)

To derive the condition for mechanical equilibrium, we use again the expression (2.141), but now inserting the equilibrium conditions (2.153), we obtain an equation generalizing (2.142),

$$\bar{V}_{j}\nabla P = -\nabla\left(M_{j}\frac{\delta\Phi(\mathbf{r})}{\delta m}\right) + \sum_{k\neq j}N_{k}\left(\frac{\partial\nabla\mu_{k}}{\partial N_{j}}\right)_{P,T,N_{k\neq j}}.$$
(2.154)

Again, multiplying both sides with  $\eta_j$ , summing over all components, and exploiting the Gibbs-Duhem equation (2.62),

$$\tilde{V}\nabla P = -\nabla \left(\sum_{j} \eta_{j} M_{j} \frac{\delta \Phi(\mathbf{r})}{\delta m}\right) , \qquad (2.155)$$

or,

$$\nabla P = -\frac{M}{\tilde{V}} \frac{\delta \nabla \Phi(\mathbf{r})}{\delta m} \,. \tag{2.156}$$

In particular, for an ideal gas,

$$\nabla P \xrightarrow{\text{ideal}} -\frac{MP}{k_{\text{B}}T} \frac{\delta \nabla \Phi(r)}{\delta m} = -\frac{MP}{R_{\text{g}}T} \frac{\delta \nabla \Phi(\mathbf{r})}{\delta m} , \qquad (2.157)$$

with the solution,

$$P = P_0 \exp\left(-\frac{\tilde{M}}{R_{\rm g}T} \frac{\delta \Phi(\mathbf{r})}{\delta m}\right) , \qquad (2.158)$$

which can easily be verified by inserting (2.158) in (2.157).

Because external force fields primarily affect the mechanical degrees of freedom of a system, the pressure develops a gradient, while the temperature (which is the thermal degree of freedom) remains unchanged. The chemical degrees of freedom (i.e. the chemical potentials of each species) only vary, because the different masses (or charges) of the constituents respond differently to external forces <sup>5</sup>. Solve the Excs. 2.4.3.1 to 2.4.3.3.

**Example 26** (*Earth gravitation*): Here, we consider a system in the Earth's gravitational field, whose force is described by,

$$\mathbf{F}(\mathbf{r}) = -\nabla(mgz) = -mg\hat{\mathbf{e}}_z \ . \tag{2.159}$$

The force can be derived from a potential,

$$\Phi(\mathbf{r}) = mgz \quad \text{or} \quad \frac{\delta\Phi(\mathbf{r})}{\delta m} = gz .$$
(2.160)

The conditions for equilibrium are,

$$\nabla T = 0$$
 and  $\nabla \mu_j = -\nabla \left( M_j \frac{\delta \Phi(\mathbf{r})}{\delta m} \right) = -M_j g \hat{\mathbf{e}}_z$ , (2.161)

and,

$$\nabla P = -\frac{M}{\tilde{V}} \frac{\delta \nabla \Phi(\mathbf{r})}{\delta m} = -\frac{M}{\tilde{V}} g \hat{\mathbf{e}}_z . \qquad (2.162)$$

Hence, for an ideal gas,

$$dP = -\frac{M}{\tilde{V}}gdz \xrightarrow{\text{ideal}} -\frac{Mg}{R_{g}T}Pdz . \qquad (2.163)$$

 $<sup>^{5}</sup>$ Note that the atmosphere on Earth exhibits a vertical gradient, but this is because the atmosphere, heated on one side by the Earth and cooled on the other by the universe, cannot be considered a closed system.

This is a first-order differential equation in P with the solution,

$$P = P_0 e^{-Mgz/R_{\rm g}T} , \qquad (2.164)$$

where  $\tilde{M}$  is the molar mass.

**Example 27** (*Centrifugal field*): Here, we consider system rotating at constant angular velocity  $\omega$  about the z-axis and thus subject to radial acceleration,

$$\mathbf{a} = \omega^2 \rho \ . \tag{2.165}$$

The centrifugal force can be derived from a potential,

$$\Phi(\mathbf{r}) = -\frac{m}{2}\omega^2(x^2 + y^2) \ . \tag{2.166}$$

The conditions for equilibrium are  $\nabla T = 0$  and,

$$\nabla \mu_j = -\nabla \left( M_j \frac{\delta \Phi(\mathbf{r})}{\delta m} \right) = M_j \omega^2 \rho \hat{\mathbf{e}}_\rho , \qquad (2.167)$$

and,

$$\nabla P = -\frac{M}{\tilde{V}} \frac{\delta \nabla \Phi(\mathbf{r})}{\delta m} = \frac{M}{\tilde{V}} \omega^2 \rho \hat{\mathbf{e}}_{\rho} . \qquad (2.168)$$

Hence, for an ideal gas,

$$dP = \frac{M}{\tilde{V}} \omega^2 \rho \, d\rho \xrightarrow{\text{ideal}} \frac{MP}{R_{\text{g}}T} \omega^2 \rho \, dz \,\,, \tag{2.169}$$

or

$$\frac{dP}{P} = \frac{\tilde{M}\omega^2}{R_{\rm g}T}\rho\,d\rho\;,\tag{2.170}$$

with the solution,

$$P = P_0 e^{\tilde{M}\omega^2 \rho^2 / 2R_{\rm g}T} . (2.171)$$

### 2.4.2.3 With electrostatic field

In electrostatics the Lorentz force is,

$$\mathbf{F}(\mathbf{r}) = q \vec{\mathcal{E}}(\mathbf{r}) \quad \text{with} \quad \vec{\mathcal{E}}(\mathbf{r}) = -\nabla \Phi_{\rm el}(\mathbf{r}) , \qquad (2.172)$$

where  $\Phi_{\rm el}$  is the electrostatic potential. In thermodynamics,

$$\mathbf{F}(\mathbf{r}) = -\nabla \Phi(\mathbf{r}) = -q \nabla \Phi_{\rm el}(\mathbf{r}) \implies \Phi_{\rm el}(\mathbf{r}) = \frac{\delta \Phi(\mathbf{r})}{\delta q} . \tag{2.173}$$

The mass and the charge elements are, respectively,

$$\delta m_j = M_j n_j \delta V$$
 and  $\delta Q_j = e n_j \delta V$ . (2.174)

Conditions for equilibrium are,

$$\nabla T = 0 \quad \text{and} \quad \nabla \mu_j = -\nabla \left(\frac{M_j}{\tilde{V}} \frac{\delta \Phi(\mathbf{r})}{\delta m}\right) = -\frac{M_j}{V} \nabla \frac{\delta}{\delta m} \int \Phi_{\rm el}(\mathbf{r}) \delta q \;. \tag{2.175}$$

### 2.5. REACTING SYSTEMS

The quantity

$$\mu_j + \frac{M_j}{\tilde{V}} \frac{\delta}{\delta m} \int \Phi_{\rm el}(\mathbf{r}) \delta q \qquad (2.176)$$

is also called electrochemical potential, and in thermodynamic equilibrium it should be homogeneous, i.e. its gradient should vanish. For mechanical equilibrium we request,

$$\nabla P = -\frac{M}{\tilde{V}} \frac{\delta \nabla \Phi(\mathbf{r})}{\delta m} = -\frac{M}{\tilde{V}} \nabla \frac{\delta}{\delta m} \int \Phi_{\rm el}(\mathbf{r}) \delta q \ . \tag{2.177}$$

**Example 28** (*Electrostatic field*): Given an electrostatic field that decays exponentially with the distance from a surface toward its interior, we want to describe the variation of composition of the components with position when it comes to equilibrium. Let  $\eta_j(\infty)$  be the composition well away from the surface corresponding to the chemical potential  $\mu_j(\infty)$ . Since at equilibrium the electrochemical potential (2.176) is constant,

$$\mu_j + \frac{M_j}{\tilde{V}} \frac{\delta}{\delta m} \int \Phi_{\rm el}(\mathbf{r}) \delta q = \text{const} = \mu_j(\infty) . \qquad (2.178)$$

Negatively charged components exhibit a chemical potential distribution that mimics the electric field function with  $\mu_j$  and  $\eta_j$  high near the surface and decaying down to  $\eta_j(\infty)$ . The distribution for positively charged components is opposite.

### 2.4.3 Exercises

### 2.4.3.1 Ex: Pressure in a harmonically trapped ideal gas

Calculate the local pressure in a harmonically trapped ideal gas in thermodynamic equilibrium.

### 2.4.3.2 Ex: Atmosphere of a planet

Assume the atmosphere of planet X to be composed of a binary mixture of hydrogen and nitrogen. Derive an expression for the variation of composition with altitude treating the elements as ideal gases. Assuming that the planet has a gravitational acceleration of  $g = 10 \text{ m/s}^2$ , a temperature of T = 800 K, and a H<sub>2</sub> abundance on the planetary surface of  $\eta_{\text{H}_2} = 0.35$ , calculate the atmosphere composition at 100 km above the surface.

### 2.4.3.3 Ex: Centrifuges

Consider a dilute solution of <sup>85</sup>Rb and <sup>87</sup>Rb whose natural abundances are 72.17% : 27.83%. Placed in a centrifuge at a temperature of T = 300 K, how fast should it rotate in order to reach ratio of 10% : 90% near the outside radius  $\rho = 1$  m.

## 2.5 Reacting systems

Matter consists of molecules and molecules are composed of atoms chosen out of a small number of species. Being the elementary building blocks, the atoms cannot mutate into atoms of another species. However, they may associate to a large variety of molecules in a multitude of geometric and energetic configurations in a process called *chemical reaction*. The molecules are represented by chemical formulas describing succinctly the numbers of atoms, e.g.  $CO_2$  for carbon dioxide, and a chemical reaction is represented by an equation comparing the number of atoms before and after an association or dissociation, e.g.,

$$2 \operatorname{H}_2 + \operatorname{O}_2 \longrightarrow 2 \operatorname{H}_2 \operatorname{O} . \tag{2.179}$$

As already formulated by *Lavoisier*, the number of atoms in a closed system is always conserved.

A system that consists of K elements and J chemical components, some of which are molecules, has

$$R = J - K \tag{2.180}$$

independent reactions. For example, for a system containing  $H_2$ ,  $O_2$ , and  $H_2O$  we have J = 3 and K = 2, so that R = 1. Such systems are called *univariant reacting* systems. Now assume that we have also  $H_2O_2$  in the system. Then, we expect two independent chemical reactions,

$$2 \operatorname{H}_2 + \operatorname{O}_2 \longrightarrow 2 \operatorname{H}_2 \operatorname{O}$$

$$\operatorname{H}_2 + \operatorname{O}_2 \longrightarrow \operatorname{H}_2 \operatorname{O}_2 .$$

$$(2.181)$$

Other reactions that may be formulated, e.g.,

$$2 \operatorname{H}_2 \operatorname{O} + \operatorname{O}_2 \longrightarrow 2 \operatorname{H}_2 \operatorname{O}_2 \tag{2.182}$$

are linear combinations of (2.181). Systems with R > 1 are called bivariant, respectively, multivariant.

In the next section we will first focus on the gas phase, where the components unambiguously exist as molecules. In solids, which are characterized by the existence of multiple bonds between molecules, this is more complicated. Also, we will first treat univariant systems before progressively generalizing to multivariant systems.

### 2.5.1 Univariant chemical reactions in the gas phase

Let us study again the univariant system composed of  $H_2$ ,  $O_2$ , and  $H_2O$ . The objective is to derive conditions for thermodynamic equilibrium. From the combined first and second law of thermodynamics we derive the entropy for the multi-component system,

$$dS = \frac{1}{T}dE + \frac{P}{T}dV - \frac{1}{T}\sum_{j}\mu_{j}dN_{j}$$

$$= \frac{1}{T}dE + \frac{P}{T}dV - \frac{1}{T}\left[\mu_{\rm H_{2}}dN_{\rm H_{2}} + \mu_{\rm O_{2}}dN_{\rm O_{2}} + \mu_{\rm H_{2}O}dN_{\rm H_{2}O}\right] .$$
(2.183)

As usual, for a closed isolated system, we ask for the entropy to be at maximum, under the constraint that the internal energy and the volume cannot change, dE = 0 = dV. On the other hand, the third isolation constraint  $dN_j = 0$  does not hold any more, since the components may transform into one another. The total number of atoms of one species, however, does not change. Hence, from the chemical reaction (2.179), we obtain the constraint,

$$2dN_{\rm H_2} = dN_{\rm O_2} = -2dN_{\rm H_2O} \ . \tag{2.184}$$

Inserting all the constraints into Eq. (2.183) we get,

$$dS^{\rm iso} = -\frac{1}{T} \left[ -\mu_{\rm H_2} - \frac{1}{2}\mu_{\rm O_2} + \mu_{\rm H_2O} \right] dN_{\rm H_2O} \equiv -\frac{A}{T} dN_{\rm H_2O} .$$
 (2.185)

The linear combination of chemical potentials in brackets is called *affinity* for the reaction (2.179). If temperature, pressure, and composition of the gas mixture are known, then the chemical potential of the components and hence the affinity can be computed.

The affinity can be positive or negative, depending on the chemical potentials of the reactants and products. The third law of thermodynamics, however, requests that for any process  $dS^{\rm iso} > 0$ , so that in Eq. (2.185) the affinity and  $dN_{\rm H_2O}$  must have opposite signs. In other words, the affinity decides in which direction a chemical reaction will take place. A state of equilibrium is reached, when  $dS^{\rm iso} = 0$ , which implies A = 0. The chemical reaction comes to a halt, when the sum of the chemical potentials of the reactants and products are equal, and this condition may require an excess of reactants or products, as illustrated in Fig. 2.9.

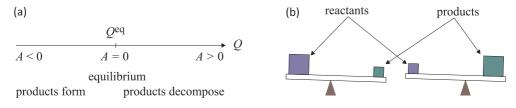


Figure 2.9: (a) Direction of a chemical reaction as a function of affinity. (b) The equilibrium of a chemical reaction may be on the left or right side.

In order to induce chemical reactions, the first thing to do is to mix the components, i.e. make a solution. As stated earlier, what is usually reported in experimental studies of solutions are the activities of the components. In order to express the affinity in terms of activities of the components, we stress Eq. (2.92) saying,

$$\mu_j = \mu_j^0 + R_{\rm g} T \ln a_j = \tilde{G}_j^0 + R_{\rm g} T \ln a_j , \qquad (2.186)$$

where  $\tilde{G}_j^0$  is the molar Gibbs free energy of component j, when it is in its reference state. Let us now consider an arbitrary chemical reaction,

$$p P + q Q \longrightarrow x X + y Y$$
, (2.187)

for which,

$$A = \mu_{\text{product}} - \mu_{\text{reactants}} = x\mu_{\rm X} + y\mu_{\rm Y} - p\mu_{\rm P} - q\mu_{\rm Q}$$
(2.188)  
$$= x\tilde{G}_{\rm X}^{0} + y\tilde{G}_{\rm Y}^{0} + p\tilde{G}_{\rm P}^{0} + q\tilde{G}_{\rm Q}^{0} + R_{\rm g}T \left[x\ln a_{\rm X} + y\ln a_{\rm Y} - p\ln a_{\rm P} - q\ln a_{\rm Q}\right]$$
$$\equiv \Delta G^{0} + R_{\rm g}T\ln \frac{a_{\rm X}^{x}a_{\rm Y}^{y}}{a_{\rm P}^{p}a_{\rm Q}^{q}} ,$$

where the abbreviation  $\Delta G^0$  comprises the four Gibbs free energy terms and describes the change in Gibbs free energy upon complete conversion of p moles of P and q moles of Q in their standard states into x moles of X and y moles of Y in their standard states. The quotient in the logarithm is called the ratio of activities for the reaction,

$$Q \equiv \frac{a_{\rm X}^x a_{\rm Y}^g}{a_{\rm P}^p a_{\rm Q}^q} \ . \tag{2.189}$$

As already mentioned, a reaction will go on until the system reaches equilibrium,

$$A = 0 = \Delta G^0 + R_{\rm g} T \ln Q^{\rm eq} . \qquad (2.190)$$

**Example 29** (Synthesis of water): Let us consider a gas mixture composed of  $\eta_{\rm H_2} = 0.01 \,\mathrm{mol}, \,\eta_{\rm O_2} = 0.03 \,\mathrm{mol}, \,\mathrm{and} \,\eta_{\rm H_2O} = 0.96 \,\mathrm{mol}$  at atmospheric pressure. At 700 °C the reaction (2.179) liberates the Gibbs free energy  $\Delta G^0 = -440 \,\mathrm{kJ}$ . The equilibrium constant can be calculated from (2.190),

$$Q^{\rm eq} = e^{-\Delta G^0/R_{\rm g}T} \approx 4.2 \times 10^{23}$$

The large value of  $Q^{eq}$  means that the equilibrium is far on the side of the products, in this case H<sub>2</sub>O.

A gas mixture may be considered an ideal solution, so that the activities of their components are given by their molar fractions,

$$Q = \frac{a_{\rm H_2O}^2}{a_{\rm 2H_2}^2 a_{\rm O_2}} = \frac{\eta_{\rm H_2O}^2}{\eta_{\rm 2H_2}^2 \eta_{\rm O_2}} \approx 3.1 \times 10^5 \; .$$

Although this value is also very large, it is still much smaller than in equilibrium,  $Q/Q_{\rm eq} \approx 7.2 \times 10^{-19}$ . Hence, in the reaction process, the 0.01 mol of hydrogen will be completely used up. However, there is an excess of oxygen in the system, as only 0.005 mol are used. Hence, the final composition will be  $\eta_{\rm H_2} \approx 0$ ,  $\eta_{\rm O_2} = 0.025$  mol, and  $\eta_{\rm H_2O} = 0.97$  mol. Note also that the total number of moles is reduced to  $\eta_{\rm H_2} + \eta_{\rm O_2} + \eta_{\rm H_2O} = 0.995$  mol.

### 2.5.2 Multi-variant chemical reactions in the gas phase

The general strategy for determining the equilibrium composition in a multi-variant reacting system makes use of the independent conditions for chemical equilibrium and conservation laws for the number of atoms of every involved element. For a single-phase system with J components and K different atomic elements,  $\mathfrak{A}_{kj}$  denotes the number of atoms of a given species k bound in a molecule representing the j-th component of the mixture. For example, if k = H and  $j = H_2O$  then  $\mathfrak{A}_{kj} = 2$ .

The strategy can be summarized in the following sequence of calculations:

- 1. Identify the types j of molecules involved and their numbers  $N_j^{\text{in}}$  (or moles or molar fractions) before a chemical reaction is initiated.
- 2. Determine the chemical structure of each type of molecules j in terms of numbers of atoms  $\mathfrak{A}_{kj}$  of each element k.

### 2.5. REACTING SYSTEMS

3. Calculate the total number of atoms of each atomic element in the system from,

$$\mathcal{A}_k = \sum_{j=1}^J \mathfrak{A}_{kj} N_j^{\text{in}} \quad \forall k = 1, ..., K .$$
(2.191)

- 4. The numbers of atoms per species  $\mathfrak{A}_{kj}$  and the chemical composition of the mixture  $N_j$  change when the atoms reorganize into different molecules through chemical reactions (labeled r = 1, ..., R). Thus, in parallel, we need to identify all R possible chemical reactions transforming a group of molecules  $\{j_r\}$  into a group  $\{j'_r\}$ , and vice versa, with  $j_r, j'_r = 1, ..., J$  labeling the types of molecules.
- 5. The numbers of molecules are controlled by equilibrium conditions associated to every possible chemical reaction. As stated in Eq. (2.180), there are R = J K independent reactions in this system, and each reaction has its equilibrium condition,

$$\Delta G_r^0 = -R_{\rm g} T \ln Q_r^{\rm eq} = -N_{\rm A} k_{\rm B} T \ln \frac{\prod_{j'_r} a_{j'_r}^{\rm eq}}{\prod_{j_r} a_{j_r}^{\rm eq}}$$
(2.192)

$$\stackrel{\text{ideal}}{\longrightarrow} -N_{\text{A}}k_{\text{B}}T\ln\frac{\prod_{j'_{r}}\eta_{j'_{r}}^{\text{eq}}}{\prod_{j_{r}}\eta_{j_{r}}^{\text{eq}}} = -N_{\text{A}}k_{\text{B}}T\ln\frac{\prod_{j'_{r}}N_{j'_{r}}^{\text{eq}}}{\prod_{j_{r}}N_{j_{r}}^{\text{eq}}} \quad \forall r = 1, ..., R ,$$

for an ideal solution <sup>6</sup>. Thus, each of the equilibrium constants  $Q_r^{\text{eq}}$  ruling a chemical reaction r is related to the composition of the system through a non-linear equation.

6. The number of atoms  $\mathcal{A}_k$  of a given atomic element is conserved and does not change with time during the reaction process. Hence, the K equations (2.191) also hold after chemical equilibrium is reached. Together with R equations (2.192) we obtain a sufficient set of K + R = J equations,

$$\sum_{j=1}^{J} \mathfrak{A}_{kj} N_j^{\text{eq}} = \mathcal{A}_k \qquad \forall k = 1, ..., K$$

$$\sum_{j'_r} \ln N_{j'_r}^{\text{eq}} - \sum_{j_r} \ln N_{j_r}^{\text{eq}} = -\frac{\Delta G_r^0}{R_{\text{g}}T} \qquad \forall r = 1, ..., R$$
(2.193)

for the J unknown values  $N_j^{\text{eq}}$ . Note that, while the first equations are linear in the values  $N_j^{\text{eq}}$ , the second equations are non-linear.

Note, that the equilibrium composition of the mixture depends on the initial composition that the system had while it was still isolated, but only via the *numbers* of atoms of all involved atomic elements, no matter how these were distributed among the molecular components before these were mixed. The task is to express the final composition  $N_i^{\text{eq}}$  as a function of the  $\mathcal{A}_k$  and the  $Q_r^{\text{eq}}$ . Do the Exc. 2.5.3.1 and 2.5.3.2.

**Example 30** (*Chemical equilibrium of a gas mixture*): A gas mixture has the following initial composition,

*	-	-	$H_2O$		-	-	(2.194)
initial molar fraction $\eta_j^{\text{in}}$	0.05	0.05	0.15	0.25	0.40	0.10	(2.194)

<sup>&</sup>lt;sup>6</sup>In this notation, the product have to be taken over all individual molecules of a reaction. For instance, the two water molecules of the reaction (2.179) are represented by different  $j_r$ .

and the goal is to find the equilibrium composition at 600 °C. We start setting up the equations (2.191),

$$\begin{pmatrix} \mathcal{A}_{\mathrm{C}} \\ \mathcal{A}_{\mathrm{O}} \\ \mathcal{A}_{\mathrm{H}} \end{pmatrix} = \begin{pmatrix} 0 & 0 & 0 & 1 & 1 & 1 \\ 0 & 2 & 1 & 1 & 2 & 0 \\ 2 & 0 & 2 & 0 & 0 & 4 \end{pmatrix} \begin{pmatrix} N_{\mathrm{H}_{2}} \\ N_{\mathrm{O}_{2}} \\ N_{\mathrm{H}_{2}\mathrm{O}} \\ N_{\mathrm{CO}} \\ N_{\mathrm{CO}_{2}} \\ N_{\mathrm{CH}_{4}} \end{pmatrix} , \qquad (2.195)$$

which hold at any time before and after the reactions. Therefore, before the reaction, we have,

$$\mathcal{A}_{\rm C} = (1\eta_{\rm CO}^{\rm in} + 1\eta_{\rm CO_2}^{\rm in} + 1\eta_{\rm CH_4}^{\rm in})N_{\rm tot}^{\rm in} = 0.75N_{\rm tot}^{\rm in}$$
  
$$\mathcal{A}_{\rm O} = (2\eta_{\rm O_2}^{\rm in} + 1\eta_{\rm H_2O}^{\rm in} + 1\eta_{\rm CO}^{\rm in} + 2\eta_{\rm CO_2}^{\rm in})N_{\rm tot}^{\rm in} = 1.30N_{\rm tot}^{\rm in}$$
(2.196)

$$\mathcal{A}_{\rm H} = (2\eta_{\rm H_2}^{\rm in} + 2\eta_{\rm H_2O}^{\rm in} + 4\eta_{\rm CH_4}^{\rm in})N_{\rm tot}^{\rm in} = 0.80N_{\rm tot}^{\rm in}$$

with  $N_j^{\text{in}} = \eta_j^{\text{in}} N_{\text{tot}}^{\text{in}}$  and the total number of molecules,

$$N_{\rm tot}^{\rm in} = N_{\rm H_2}^{\rm in} + N_{\rm O_2}^{\rm in} + N_{\rm H_2O}^{\rm in} + N_{\rm CO}^{\rm in} + N_{\rm CO_2}^{\rm in} + N_{\rm CH_4}^{\rm in} .$$
(2.197)

After the reaction, we have,

$$\mathcal{A}_{\rm C} = (1\eta_{\rm CO}^{\rm eq} + 1\eta_{\rm CO_2}^{\rm eq} + 1\eta_{\rm CH_4}^{\rm eq})N_{\rm tot}^{\rm eq} \qquad \stackrel{!}{=} 0.75N_{\rm tot}^{\rm in}$$

$$\mathcal{A}_{\rm O} = (2\eta_{\rm O_2}^{\rm eq} + 1\eta_{\rm H_2O}^{\rm eq} + 1\eta_{\rm CO}^{\rm eq} + 2\eta_{\rm CO_2}^{\rm eq})N_{\rm tot}^{\rm eq} \stackrel{!}{=} 1.30N_{\rm tot}^{\rm in}$$
(2.198)

$$\mathcal{A}_{\rm H} = (2\eta_{\rm H_2}^{\rm eq} + 2\eta_{\rm H_2O}^{\rm eq} + 4\eta_{\rm CH_4}^{\rm eq})N_{\rm tot}^{\rm eq} \qquad \stackrel{!}{=} 0.80N_{\rm tot}^{\rm in}$$

with  $N_j^{\rm eq}=\eta_j^{\rm eq}N_{\rm tot}^{\rm eq}$  and a different total number of molecules,

$$N_{\rm tot}^{\rm eq} = N_{\rm H_2}^{\rm eq} + N_{\rm O_2}^{\rm eq} + N_{\rm H_2O}^{\rm eq} + N_{\rm CO}^{\rm eq} + N_{\rm CO_2}^{\rm eq} + N_{\rm CH_4}^{\rm eq} .$$
(2.199)

The equations now read,

$$\eta_{\text{H}_{2}}^{\text{eq}} + \eta_{\text{O}_{2}}^{\text{eq}} + \eta_{\text{H}_{2}\text{O}}^{\text{eq}} + \eta_{\text{CO}}^{\text{eq}} + \eta_{\text{CO}_{2}}^{\text{eq}} + \eta_{\text{CH}_{4}}^{\text{eq}} = 1 \qquad (2.200)$$

$$\eta_{\text{CO}}^{\text{eq}} + \eta_{\text{CO}_{2}}^{\text{eq}} + \eta_{\text{CH}_{4}}^{\text{eq}} = 0.75 \frac{N_{\text{tot}}^{\text{in}}}{N_{\text{tot}}^{\text{eq}}}$$

$$2\eta_{\text{O}_{2}}^{\text{eq}} + \eta_{\text{H}_{2}\text{O}}^{\text{eq}} + \eta_{\text{CO}}^{\text{eq}} + 2\eta_{\text{CO}_{2}}^{\text{eq}} = 1.30 \frac{N_{\text{tot}}^{\text{in}}}{N_{\text{tot}}^{\text{eq}}}$$

$$2\eta_{\text{H}_{2}}^{\text{eq}} + 2\eta_{\text{H}_{2}\text{O}}^{\text{eq}} + 4\eta_{\text{CH}_{4}}^{\text{eq}} = 0.80 \frac{N_{\text{tot}}^{\text{in}}}{N_{\text{tot}}^{\text{eq}}} .$$

Now, with J = 6 and K = 3 we have R = J - K = 3 independent reactions,

$$\begin{array}{cccc} 2 \operatorname{H}_2 + \operatorname{O}_2 & \longleftrightarrow 2 \operatorname{H}_2 \operatorname{O} & (\mathrm{i}) \\ 2 \operatorname{CO} + \operatorname{O}_2 & \longleftrightarrow 2 \operatorname{CO}_2 & (\mathrm{ii}) & . \end{array} (2.201) \\ \operatorname{CH}_4 + 2 \operatorname{O}_2 & \longleftrightarrow 2 \operatorname{H}_2 \operatorname{O} + \operatorname{CO}_2 & (\mathrm{iii}) \end{array}$$

The standard free energy for these reactions at the specified temperature are,

$$\Delta G_{\rm i}^0 = -404.2 \,\text{kJ} \quad , \quad \Delta G_{\rm iii}^0 = -414.5 \,\text{kJ} \quad , \quad \Delta G_{\rm iii}^0 = -797.9 \,\text{kJ} \; . \; (2.202)$$

The corresponding equilibrium constants, assuming an ideal gas mixture so that the activities are equal to the molar fractions, are,

$$\frac{(\eta_{\rm H_2O}^{\rm eq})^2}{(\eta_{\rm H_2O}^{\rm eq})^2 \eta_{\rm O_2}^{\rm eq}} = Q_{\rm i}^{\rm eq} \quad , \quad \frac{(\eta_{\rm CO_2}^{\rm eq})^2}{(\eta_{\rm CO}^{\rm eq})^2 \eta_{\rm O_2}^{\rm eq}} = Q_{\rm ii}^{\rm eq} \quad , \quad \frac{(\eta_{\rm H_2O}^{\rm eq})^2 \eta_{\rm CO_2}^{\rm eq}}{\eta_{\rm CH_4}^{\rm eq} (\eta_{\rm O_2O}^{\rm eq})^2} = Q_{\rm iii}^{\rm eq} .$$
(2.203)

With (2.200) and (2.203) there are thus seven equations for the six unknown equilibrium molar fractions and the ratio of total numbers of molecules before and after the reactions  $N_{\text{tot}}^{\text{in}}/N_{\text{tot}}^{\text{eq}}$ , that can be solved numerically. A MATLAB code which is available here, yields,

### 2.5.3 Exercises

### 2.5.3.1 Ex: Final composition of an ideal gas mixture

An ideal gas at 1000 K has the following composition,

molecular componentCO
$$CO_2$$
 $O_2$ initial molar fraction  $\eta_i^{in}$ 0.500.380.12

a. Compute the affinity for the reaction,

$$\mathrm{CO} + \frac{1}{2} \mathrm{O}_2 \longleftrightarrow \mathrm{CO}_2$$
.

b. Calculate the molecular composition after the reaction.

### 2.5.3.2 Ex: Hydrogen concentration in a metal

The concentration of hydrogen  $c_{\rm H}$ , which is dissolved in a metal in the form of H atoms, depends on the pressure P of the H<sub>2</sub> gas around the metal.

a. How are the chemical potentials  $\mu_{\rm H}$  and  $\mu_{\rm H_2}$  related?

b. Express the chemical potential in terms of its partial pressure in the gas phase.

c. Describing the hydrogen dissolved in the metal as an ideal solution, express the chemical potential in terms of its concentration.

d. Finally, determine the relationship between concentration and pressure.

## 2.6 Classification of thermodynamic phase transitions

The old *Ehrenfest classification* [29] calls a phase transition of  $n^{th}$  order if the derivative  $\partial^n \mu / \partial T^n$  is discontinuous. Thus BEC of a trapped ideal gas is a first-order phase transition, because the chemical potential suddenly changes its slope at  $T_c$ .

The modern *Landau classification* distinguishes two types of phase transitions in homogeneous systems: First-order phase transitions exhibit a discontinuity in the

order parameter, while for continuous phase transitions the order parameter does not make jumps.

First order phase transitions are characterized by 1. equilibrium between phases (liquid-gas, liquid-solid), 2. discontinuous entropy, therefore latent heat, 3. at least one derivative of a thermodynamic potential is discontinuous. The two phases coexist at the transition point. E.g. at T = 0 °C in a closed system water and ice coexist.

Continuous phase transitions are characterized by 1. no equilibrium, 2. no latent heat, but often discontinuous heat capacity, 3. first order derivatives are all continuous, but second order is discontinuous. There is no phase coexistence at the critical point. E.g. at  $T = T_c$  there no condensate; only below  $T_c$ .

### 2.6.1 Solid-liquid-vapor

In the case of the *liquid-vapor transition* the two phases are only quantitatively distinct, but have the same symmetry. Therefore, a discontinuity of the thermodynamic potentials is required to reveal the phase transition.

In the case of the *solid-liquid transition* the two phases are qualitatively distinct due to different symmetries. We do not need a discontinuity to distinguish the phases. Landau's theory holds for this class of transitions. It establishes a relationship between symmetry considerations and physical characteristics by introducing the notion of the *order parameter* and *free energy*.

### 2.6.2 Bose-Einstein condensation

Is the observed Bose-Einstein condensation in trapped gases really a phase transition? A homogeneous gas has strong fluctuations near  $T_c$  that can heavily be influenced by interactions, which could result in phase domains. In contrast, a trapped gas is quite robust near  $T_c$  due to the modification of the density of states for small energies by the trapping potential, which make the interaction less important (see stabilization of attractive gases). However,  $T_c$  is not precisely defined and far from  $T_c$  interactions become very important (Thomas-Fermi limit).

The dynamics of phase transition is rules by a competition between internal energy which tries to minimize itself and entropy which tries to maximize itself.

## 2.7 Materials

### 2.7.1 Electrons in solids

### 2.7.1.1 Types of solids

In contrast to a gas, which in most cases consists of isolated particles, the interparticle interaction plays a dominant role in crystals. Solids, or more specifically crystals, are classified according to the predominant type of binding. 1. Molecular binding is responsible for the solidification of binary gases like O<sub>2</sub>. Here, fluctuating dipole moments inducing dipole moments in neighboring molecules lead to van der Waals attractive forces on the order of  $E_{\text{bind}} \simeq 10^{-2} \,\text{eV}$  going like  $r^{-7}$ . 2. Ionic binding gives rise to periodic structures alternating positive and negative charges, as in NaCl. 3. Covalent binding is directional. This directionality determines the crystalline structure, such as in graphite and diamonds. In those three binding types there are no free electrons and hence no conductance. However, covalently bound crystals can sometimes be semiconductors or transparent. 4. Metallic binding is a limit of covalent binding, in which the valence electrons, which shared by all atoms, overrule the repulsion between the ions. The ionic lattice is immersed in a gas of free electrons. The ions have filled shells and are spherically symmetric. The electrons can easily absorb light, which makes the crystal opaque. The type of binding is studied via X-ray diffraction, via the dielectric properties, etc..

### 2.7.1.2 Band model

The number of orbitals in the isolated atoms forming the crystal gives the number of states available to the free electron gas. The exchange interaction of the fermionic electrons lifts the degenerescence (generalization of the  $H_2$  molecule) and gives rise to a band structure. The electronic localization determines the width of the band: very delocalized electrons move in large bands. The interatomic distance also influences the band width. The closer the atoms the stronger the interaction, the larger the bands.

Bands connecting to different orbital may finally overlap. Note that the  $m_l$  degeneracy is lifted because spherical symmetry is broken by the crystal  $[E(3s) \neq E(3p)]$ .

### 2.7.1.3 Electrical conductance

Electrons can only move in presence of a sufficient number of unpopulated states, even under the influence of an external force. If no states are available the crystals becomes isolating. Overlapping filled and empty bands reserve many states and allow for good conductance.

If the Fermi energy  $E_{\rm F}$  lies between a completely filled conducting band and an empty valence band. The crystal is isolating. However, at T > 0, if the forbidden band is narrow as in the case of semiconductors (for Si  $\Delta E \simeq 1 \, {\rm eV}$ ), the gap may be bridged by thermal excitations.

The electrons collide with crystal impurities, defects and phonons. While the velocity of the electrons is about  $\bar{v} \simeq 10^7$  cm/s, the short mean free path  $\lambda$  limits the drift velocity to  $v_{\rm d} \simeq 10^{-2}$  cm/s. The Lorentz force eE/m accelerates the electrons between successive collisions occurring at a rate  $\bar{v}/\lambda$ , such that

$$\frac{j}{ne} = v_{\rm d} = \frac{eE}{m} \times \frac{\lambda}{\bar{v}} , \qquad (2.205)$$

where j is the current density and ne the charge density. The fact that  $\bar{v}$  and  $\lambda$  do not depends on the electric field is known as Ohm's law. The mobility  $\mu \equiv v_d/E$  allows to write the electrical conductance as

$$\rho^{-1} = n_{-}e_{-}\mu_{-} + n_{+}e_{+}\mu_{+} . \qquad (2.206)$$

The value and sign of the Hall coefficient 1/ne can be measured by the Hall effect. It is positive if the conductance occurs primarily through holes and negative if it occurs through electrons.

### 2.7.1.4 Semiconductors

There is an intrinsic temperature-dependent conductivity (for Si  $\rho(600 \text{ K})/\rho(300 \text{ K}) \approx 10^9$ ). Extrinsic conductivity can be induced by photoexcitation or doping. E.g. Ar/Ga in a Ge crystal has one weakly bound electron more/less than required to fit into the lattice. This generates discrete energy levels slightly below the conducting/above the valence band,  $\min(E_c) - E_n, E_p - \max(E_v) \simeq 0.01 \text{ eV}$ .

The Fermi energy  $E_{\rm F}$  is the energy, where half of the electrons are below that. In an isolator is between  $\max(E_{\rm v})$  and  $\min(E_{\rm c})$ . In the presence of doping  $E_{\rm F}$  is shifted by the additional amount of electrons/holes toward  $E_{\rm n}, E_{\rm p}$ . If *n* and *p*-doped materials are combined, electrons drift from the *n* to the *p* region, such as to minimize energy and obtain a uniform  $E_{\rm F}$  across the hole crystal.

Thermally excited electrons may drift and recombine with holes. The junction is maintained by a steady flux in a dynamic equilibrium. An external voltage can higher/lower the barrier, because the potential drops mostly near the junction, where the resistance is highest. In this case the thermal current is not equilibrated, the diode either blocks or opens. The electrons move to try to rectify  $E_{\rm F}$ .

A transistor is a series of junctions in npn of pnp configuration. The base-emitter current can be used to switch a collector-emitter current by injecting electrons. A tunnel diode acts like a normal diode except that when the bands come closer together within the junction (at low voltages in conduction polarization), electrons may pass by tunneling from the conducting into the valence band. This flow gradually stops when  $E_{\rm F}$  is leveled (for zero voltage). Tunneling currents react much faster than thermal drift currents.

### 2.7.2 Plasmas

### 2.7.2.1 Debye length

Consider a mixture of charges + and -, that is, a *plasma*. Energy seeks to be minimized by local compensation of charge imbalance. However, thermal motion spoils perfect homogeneity. That is, if on the one hand, looking at large scales, the environment seems neutral and homogeneous, at small scales there may be charge imbalances producing potential sites with exponentially decreasing ranges,

$$\frac{1}{\lambda_D} = \frac{1}{\lambda_{D-}} + \frac{1}{\lambda_{D+}} = \frac{ne^2}{\varepsilon_0} \left( \frac{1}{k_{\rm B}T_+} + \frac{1}{k_{\rm B}T_-} \right) . \tag{2.207}$$

The *Debye length* naturally enters the thermodynamic description of large systems of mobile charges. We consider a system of 2 different species of charges  $q_{\pm}$  and  $n_{\pm}(\mathbf{r})$  at locations  $\mathbf{r}$ . According to the so-called *primitive model*, these charges are distributed in a continuous medium characterized only by its relative static permittivity,  $\varepsilon_r$ . This distribution of charges through the medium generates an electric potential  $\Phi(\mathbf{r})$  that satisfies the *Poisson equation*:

$$\varepsilon \nabla^2 \Phi(\mathbf{r}) = -q_+ n_+(\mathbf{r}) - q_- n_-(\mathbf{r}) - \rho_E(\mathbf{r}) , \qquad (2.208)$$

where  $\varepsilon \equiv \varepsilon_r \varepsilon_0$ ,  $\varepsilon_0$  is the dielectric constant, and  $\rho_E$  is the charge density outside the medium (logically, not spatially).

#### 2.7. MATERIALS

The mobile charges do not only generate  $\Phi(\mathbf{r})$ , but also are moved according to the associated Coulomb force,  $-q_{\pm}\nabla\Phi(\mathbf{r})$ . Assuming the system to be in thermodynamic equilibrium with a heat reservoir at an absolute temperature T, the concentrations of discrete charges,  $n_{\pm}(\mathbf{r})$ , can be considered as thermodynamic averages (ensemble average) and the associated electrical potential as a thermodynamic mean field. With these assumptions, the concentration of species j is described by the Boltzmann distribution,

$$n_{\pm}(\mathbf{r}) = n_{\pm}^{0} e^{-q_{\pm} \Phi(\mathbf{r})/k_{\rm B}T} , \qquad (2.209)$$

where  $n_j^0$  is the mean field concentration of the charge species j.

Identifying the instantaneous concentrations and the potentials in the Poisson equation with their mean-field counterparts in the Boltzmann distribution, we obtain the Poisson-Boltzmann equation:

$$\varepsilon \nabla^2 \Phi(\mathbf{r}) = -q_+ n_+^0 e^{-q_+ \Phi(\mathbf{r})/k_{\rm B}T} - q_- n_-^0 e^{-q_- \Phi(\mathbf{r})/k_{\rm B}T} - \rho_E(\mathbf{r}) .$$
(2.210)

Solutions of this nonlinear equation are known for simple systems. Solutions for more general systems can be obtained in the high-temperature (or low-coupling) limit,  $q_j \Phi(\mathbf{r}) \ll k_{\rm B}T$ , by Taylor expansion of the exponential,

$$e^{-q_{\pm}\Phi(\mathbf{r})/k_{\mathrm{B}}T} \approx 1 - \frac{q_{\pm}\Phi(\mathbf{r})}{k_{\mathrm{B}}T}$$
 (2.211)

This approximation gives the linearized Poisson-Boltzmann equation,

$$\varepsilon \nabla^2 \Phi(\mathbf{r}) = \left(\frac{n_+^0 q_+^2}{k_{\rm B} T} + \frac{n_-^0 q_-^2}{k_{\rm B} T}\right) \Phi(\mathbf{r}) - n_+^0 q_+ - n_-^0 q_- - \rho_e(\mathbf{r})$$
(2.212)

also known as *Debye-Hückel equation*. The second term on the right side disappears for electrically neutral systems. The term in parentheses divided by  $\varepsilon$ , has the unit  $1/m^2$ . By a dimensional analysis, it leads to a definition of a characteristic length scale,

$$\lambda_D = \left(\frac{\varepsilon k_{\rm B} T}{n_+^0 q_+^2 + n_-^0 q_-^2}\right)^{1/2} \tag{2.213}$$

usually called *Debye-Hückel length*. Being the only characteristic length scale of the Debye-Hückel equation,  $\lambda_D$  defines the scale of variations in the potential and the concentrations of the charged species. All charged species contribute to the Debye-Hückel length in the same manner regardless of the charge signal. For an electrically neutral system, the Poisson equation is,

$$\nabla^2 \Phi(\mathbf{r}) = \lambda_D^{-2} \Phi(\mathbf{r}) - \frac{\rho_e(\mathbf{r})}{\varepsilon} . \qquad (2.214)$$

To illustrate the Debye shielding, the potential produced by an external point-like charge  $\rho_e = Q\delta(\mathbf{r})$  is,

$$\Phi(\mathbf{r}) = \frac{Q}{4\pi\varepsilon r} e^{-r/\lambda_D} \ . \tag{2.215}$$

The bare Coulomb potential is exponentially shielded by the medium over a distance corresponding to the Debye length.

The length of Debye-Hückel can be expressed in terms of the length of Bjerrum  $\lambda_B$  as,

$$\lambda_D = \left(4\pi\lambda_B \sum_{j=1}^N n_j^0 z_j^2\right)^{-1/2} , \qquad (2.216)$$

where  $z_j = q_j/e$ .

### 2.7.2.2 Typical values

In plasmas in space, where the electron density is small, the Debye's length can reach macroscopic values.

system	density	electronic temp.	magn.field	Debye length
	$n_e \ ({\rm m}^{-3})$	$T(\mathbf{K})$	B(T)	$\lambda_D(m)$
solar core	$10^{32}$	$10^{7}$	-	$10^{-11}$
Tokamak	$10^{20}$	$10^{8}$	10	$10^{-4}$
gas discharge	$10^{16}$	$10^{4}$	-	$10^{-4}$
ionosphere	$10^{12}$	$10^{3}$	$10^{-5}$	$10^{-3}$
magnetosphere	$10^{7}$	$10^{7}$	$10^{-8}$	$10^2$
solar wind	$10^{6}$	$10^{5}$	$10^{-9}$	10
interstellar medium	$10^{5}$	$10^{4}$	$10^{-10}$	10
intergalactic medium	1	$10^{6}$	-	$10^{5}$

### 2.7.2.3 Length of Debye in a plasma

In a plasma, the background medium may be treated as the vacuum ( $\varepsilon_r = 1$ ), and the length of Debye is,

$$\lambda_D = \sqrt{\frac{\varepsilon_0 k_{\rm B}/q_e^2}{n_e/T_e + \sum_j z_j^2 n_j/T_j}} , \qquad (2.217)$$

where  $T_{\pm}$  are the temperatures of the electrons and ions,  $n_{-}$  is the density of the electrons and  $n_{+}$  that of the atomic species j, with positive ionic charge  $z_{+}q_{e}$ . The ion term is often neglected, giving,

$$\lambda_D = \sqrt{\frac{\varepsilon_0 k_{\rm B} T_e}{n_e q_e^2}} , \qquad (2.218)$$

although this is valid only, when the mobility of ions is negligible on the time scale of the process.

### 2.7.3 Exercises

## 2.8 Further reading

H.M. Nussenzveig, Edgar Blucher (2014), Curso de Fisica Basica: Fluidos, Vibrações e Ondas, Calor - vol 2 [ISBN]

## Chapter 3

# Appendices to 'Thermodynamics'

## 3.1 Data tables

### 3.1.1 Material data

The following table shows the specific latent heats (SLH) and change of phase temperatures (at standard pressure) of some common fluids and gases:

Substance	SLH of fusion	melting point	SLH of vaporization	boiling point
	(kJ/kg)	$(^{\circ}C)$	(kJ/kg)	$(^{\circ}C)$
ethyl alcohol	108	-114	855	78.3
ammonia	332.17	-77.74	1369	-33.34
carbon dioxide	184	-78	574	-78.46
helium			21	-268.93
hydrogen	58	-259	455	-253
lead	23.0	327.5	871	1750
strontium	0.72	777	12.6	1377
methane	59	-182.6	511	-161.6
oxygen	13.9	-219	213	-183
silicon	1790	1414	12800	3265
water	334	0	2264.705	100

The specific latent heat of condensation of water in the temperature range from -25 °C to 40 °C is approximated by the following empirical cubic function. For sublimation and deposition from and into ice, the specific latent heat is almost constant in the temperature range from -40 °C to 0 °C and can be approximated by the following empirical quadratic function:

$$L_{\text{water}}(T) \simeq \left[ 2500.8 - 2.36 \frac{T}{\circ \text{C}} + 0.0016 \left( \frac{T}{\circ \text{C}} \right)^2 - 0.00006 \left( \frac{T}{\circ \text{C}} \right)^3 \right] \text{J/g}$$
(3.1)  
$$L_{\text{ice}}(T) \simeq \left[ 2834.1 - 0.29 \frac{T}{\circ \text{C}} - 0.004 \left( \frac{T}{\circ \text{C}} \right)^2 \right] \text{J/g} .$$

### 3.1.2 Vacuum technology

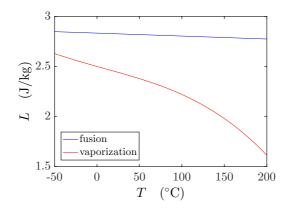


Figure 3.1: (code) Specific latent heat of fusions and condensation of water.

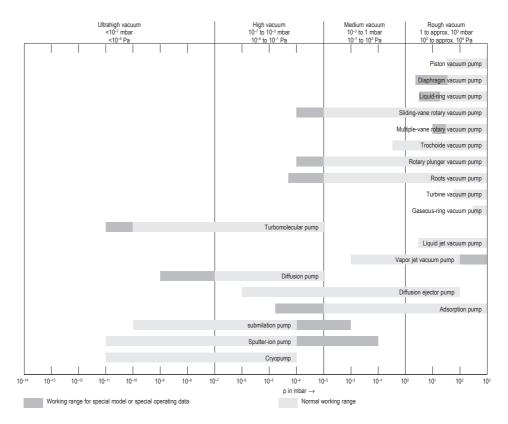
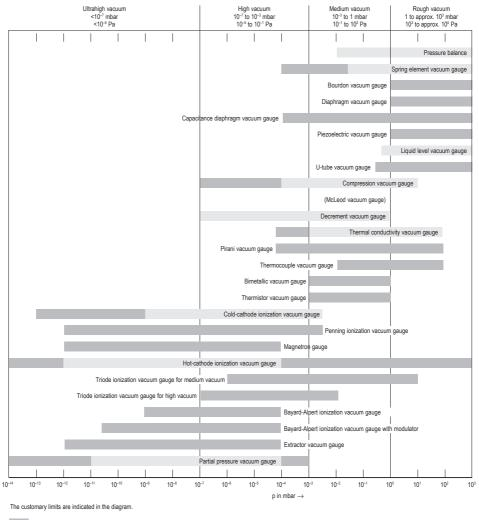


Figure 3.2: Types of vacuum pumps, their typical pumping speed and operational pressure range [35].



Working range for special models or special operating data

Figure 3.3: Types of vacuum gauges and their operational pressure range [35].

## Part II

# Statistical Physics and Atomic Quantum Fields

## Preface

All thermodynamic quantities studied in Chp. 1 (extensive or intensive) are quasicontinuous, i.e. macroscopic. The laws of thermodynamics found to rule the behavior of large systems were discovered empirically via experimental observations. The nature of the laws is thus phenomenological, i.e. not derived from first principles. Until now we totally neglected the fact that matter (gases, fluid, or solids) is composed of microscopic elementary particles (atoms or molecules). Instead, the properties of matter have been resumed in material parameters, such as heat capacity and compressibility. Nevertheless, it already became clear that the behavior of a system is somehow related to the properties of the particles that compose it. E.g. the degrees of freedom of a molecule that can be excited have an influence on the heat capacity of a gas composed of these molecules; the Joule-Thomson effect is due to intermolecular forces; and what we experience as heat, is actually an outward manifestation of molecular and atomic motion, as we already pointed out in Sec. 1.1.2. Tracing back macroscopic properties and phenomena to microscopic models bears a formidable potential of deepening our level of understanding thermodynamic systems. It may even provide insight into the physical meaning of mysterious or elusive phenomenological concepts such as entropy production. Last not least, it may allow for a derivation of material parameters from first principles.

An atomistic description acknowledges the fact that matter is quantized into small portions called molecules <sup>1</sup>. Each molecule is understood as a (not necessarily rigid) body characterized by its center-of-mass coordinates, but also its rotations or internal vibrations. With typically  $10^{23}$  atoms in just one liter of air the task of describing the *microstate* by all its coordinates is hopeless. The mathematical discipline that provides the tools capable of handling such big numbers is *statistics*, and the primary tool supplied for the purpose is the concept of the *distribution function*. The idea is to lump atoms having similar properties together to classes, e.g. energy levels. The distribution function then simply reports the number of particles in each class, which dramatically reduces the amount of information. The task of *statistical thermodynamics* is now the description of a thermodynamic state in terms of a distribution function function and *Gibbs* provided a solid microscopic foundation of phenomenological thermodynamics.

In chapter 4 we develop the foundations of statistical mechanics and establish the link to phenomenological thermodynamics with special attention to the role the quantum statistical nature of the particles under study.

<sup>&</sup>lt;sup>1</sup>The 'quantization' of matter is not to be understood in the quantum mechanical sense. Nevertheless, the particles themselves are generally microscopic and, under certain circumstances, may behave following rules dictated by quantum mechanics. This can lead to macroscopically observable phenomena studied in the area of quantum statistics, as we will learn in Chp. 4.2.

## Chapter 4

# Statistical thermodynamics

We will begin this chapter with a calculation of the *Boltzmann distribution* of microstates over the macrostates in Sec. 4.1 and introduce the concept of *partition function*, from which all macroscopic state functions may be computed. As applications of this algorithm we will revisit the ideal gas and the Einstein model of a crystalline solid.

## 4.1 Microstates, macrostates, and entropy

### 4.1.1 Probabilities of microstates and the partition function

We consider a unary thermodynamic system composed of a very large number N of identical (albeit distinguishable) particles, each one sufficiently specified by a set of numbers (coordinates and internal quantum numbers). The list combining the sets of all particles completely describes the microstate of the system. It changes if a single number of just one particle is changed. The microstate also changes when we just exchange two particles, although the physics of the system cannot change if the particles are identical. Clearly, the macrostate of a system is invariant upon particle exchange.

On the other hand, the number of macrostates we attribute to a system depends on the information we want to gather. For example, we could split the volume occupied by a gas into two parts,  $V_1$  and  $V_2$ , and call macrostate the situation when a specific number  $N_1$  of particles is in volume  $V_1$ , no matter which particles. Or we could classify the particles by their velocities and prepare a histogram. Any distribution of the particles over the possible velocity classes leading to the exact same histogram would then belong to the same macrostate.

In general, the microstates outnumber the macrostates by many orders of magnitude such that, when a system evolves along a thermodynamic process, it moves through a large number of microstates. And since, a priori, all microstates have the same probability, the likeliness of a macrostate is just the number of microstates it encompasses. Let 1, 2, ..., j, ..., r denote the possible single-particle states that the system has to offer,  $n_j$  the number of particles being in the single-particle state j, and  $\{n_1, n_2, ..., n_j, ..., n_r\}$  the actual macrostate. The number of microstates contributing to the same macrostate is easily found by combinatorial analysis,

$$W_{\{n_j\}} = \frac{N!}{n_1! n_2! \dots n_r!} = N! \prod_{j=1}^r \frac{1}{n_j!}$$
(4.1)

with the total number of particles  $N = n_1 + n_2 + ... + n_r$ . The total number of possible microstates is obviously  $r^N$ . Hence, the probability to encounter the system in a particular macrostate is <sup>1</sup>,

$$\mathfrak{P}_{\{n_j\}} = \frac{W_{\{n_j\}}}{r^N} = N! \prod_{j=1}^r \frac{1}{n_j! r^{n_j}} .$$
(4.2)

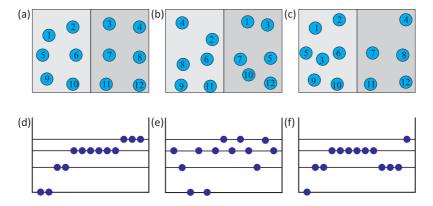


Figure 4.1: Illustration of micro- and macrostates with identical indistinguishable particles: (a-c) Distribution of 12 particles over 2 boxes. (d-f) Distribution of 13 particles over 4 energy levels. All schemes show different microstates, but only the schemes (a) and (b), respectively, (d) and (e) correspond to same macrostates.

Of all possible macrostates, there will be one containing the largest number of microstates, and the probability to encounter the system in this macrostate is highest. Examination of  $\mathfrak{P}_{\{n_j\}}$  for a variety of macrostates  $\{n_j\}$  reveals that the probability distribution is sharply peaked, and that macrostates deviating only slightly are already very unlikely. The most probable state is now interpreted as the *state of equilibrium*, and this hypothesis forms the basis for connecting phenomenological thermodynamics to an atomistic statistical description.

The equilibrium condition for highest probability in the statistical description is similar to the request for highest entropy in phenomenological thermodynamics, which suggests that both concepts are connected. But while the entropy is additive (the entropies of subsystems sum up to a global entropy), the number of macrostates is multiplicative. This led Boltzmann to his famous hypothesis,

$$S = k_{\rm B} \ln W \quad . \tag{4.3}$$

Do the Excs. 4.1.7.1 to 4.1.7.7.

<sup>1</sup>For r = 2 we just obtain the binomial distribution,  $\mathfrak{P}_{\{n_j\}} = \binom{N}{n_j} \left(\frac{1}{r}\right)^{n_j} \left(1 - \frac{1}{r}\right)^{N-n_j}$ , obviously satisfying  $\sum_{n_j=0}^N \mathfrak{P}_{\{n_j\}} = 1$ .

### 4.1.2 Equilibrium in statistical thermodynamics

Evaluating Eq. (4.3) involves computation of large factorials, which is a challenging numerical task. Fortunately, large factorials can be very well approximated by *Stirling's formula*,

$$\ln n! \simeq n \ln n - n . \tag{4.4}$$

With this formula we can simplify Eq. (4.3),

$$S = k_{\rm B} \ln \frac{N!}{\prod_{j=1}^{r} n_j!} \simeq k_{\rm B} (N \ln N - N) - k_{\rm B} \sum_{j=1}^{r} (n_j \ln n_j - n_j)$$
(4.5)  
=  $k_{\rm B} N \ln N - k_{\rm B} \sum_{j=1}^{r} n_j \ln n_j = -k_{\rm B} \sum_{j=1}^{r} n_j \ln \frac{n_j}{N} .$ 

This expression allows to compute the entropy of any macrostate of the system.

To find the equilibrium macrostate  $\{n_1, n_2, ..., n_j, ..., n_r\}_{eq}$  in the atomistic description, we have to maximize the entropy (4.5). That is, we have to evaluate the total differential of entropy in the direction of changes  $\{dn_1, dn_2, ..., dn_j, ..., dn_r\}$  of the macrostate under the constraint  $N = \sum_{j=1}^r n_j$ ,

$$dS = \sum_{j=1}^{r} \left(\frac{\partial S}{\partial n_j}\right) dn_j + \left(\frac{\partial S}{\partial N}\right) dN = -k_{\rm B} \sum_{j=1}^{r} \left(1 + \ln\frac{n_j}{N}\right) dn_j + k_{\rm B} \sum_{j=1}^{r} \frac{n_j}{N} dN , \quad (4.6)$$

yielding,

$$dS = -k_{\rm B} \sum_{j=1}^{r} \ln \frac{n_j}{N} \, dn_j \, \left. \right.$$
(4.7)

Application of the equilibrium criterion requires isolation from the environment, which sets constraints to the entropy evaluation in terms of particle and energy exchange,

$$N = \sum_{j=1}^{r} n_j \quad \text{and} \quad E = \sum_{j=1}^{r} \varepsilon_j n_j , \qquad (4.8)$$

or equivalently  $^2$ ,

$$dN = \sum_{j=1}^{r} dn_j = 0$$
 and  $dE = \sum_{j=1}^{r} \varepsilon_j dn_j = 0$ . (4.9)

Here,  $\varepsilon_j$  is the energy of the single-particle state j occupied with  $n_j$  particles.

The maximum of the entropy function (4.5) under the constraints (4.9) can be found using the technique of Lagrange multipliers, which consists in solving the equation

$$0 = dS - \alpha k_{\rm B} \, dN - \beta k_{\rm B} \, dE = k_{\rm B} \sum_{j=1}^{r} \left( -\ln \frac{n_j}{N} - \alpha - \beta \varepsilon_j \right) dn_j \tag{4.10}$$

<sup>2</sup>Note that  $d\varepsilon_j = 0$ , if the energy levels do not vary along a thermodynamic process, only their population with particles.

for arbitrary factors  $\alpha$  and  $\beta$ . This implies,

$$\frac{n_j}{N} = e^{-\alpha} e^{-\beta\varepsilon_j} , \qquad (4.11)$$

for j = 1, 2, ..., r. The Lagrange multiplier  $\alpha$  can readily be eliminated using the normalization constraint (4.8)(i),

$$1 = \sum_{j=1}^{r} \frac{n_j}{N} = e^{-\alpha} \sum_{j=1}^{r} e^{-\beta \varepsilon_j} , \qquad (4.12)$$

leaving us with,

$$\frac{n_j}{N} = \frac{e^{-\beta\varepsilon_j}}{\sum_{j=1}^r e^{-\beta\varepsilon_j}} .$$
(4.13)

The denominator is called the canonical *partition function*,

$$\Xi_{\rm cn} \equiv \sum_{j=1}^{r} e^{-\beta\varepsilon_j} = e^{\alpha} .$$
(4.14)

To determine the Lagrange multiplier  $\beta$ , we compare the expressions obtained for the entropy variations in statistical and phenomenological thermodynamics. Solving (4.10) by dS and substituting  $\alpha$  taken from (4.14) we get,

$$dS = -k_{\rm B} \sum_{j=1}^{r} \ln \frac{e^{-\beta\varepsilon_j}}{\Xi_{\rm cn}} \ dn_j = k_{\rm B} \sum_{j=1}^{r} \left(\beta\varepsilon_j + \ln\Xi_{\rm cn}\right) dn_j = k_{\rm B}\beta \ dE + k_{\rm B} \ln\Xi_{\rm cn} \ dN \ .$$

$$(4.15)$$

And from (1.157) we get,

$$dS = \frac{1}{T}dE + \frac{P}{T}dV - \frac{\mu}{T}dN , \qquad (4.16)$$

where  $\mu$  is the chemical potential per atom and dV = 0, since we assumed in this derivation, that every atom has access to the whole volume of the system. A comparison of the expressions (4.15) and (4.16) then yields,

$$\beta = \frac{1}{k_{\rm B}T}$$
 and  $\alpha = -\beta\mu = \ln \Xi_{\rm cn}$ . (4.17)

Substitution into (4.13) and (4.14) finally yields,

$$\frac{n_j}{N} = \frac{1}{\Xi_{\rm cn}} e^{-\varepsilon_j/k_{\rm B}T} \quad \text{with} \quad \Xi_{\rm cn} = \sum_{j=1}^r e^{-\varepsilon_j/k_{\rm B}T} \quad . \tag{4.18}$$

This expression is known as *Boltzmann distribution*  $^{3,4,5}$ .

### 4.1.3 Thermodynamic potentials in canonical ensembles

We wish now to express all state functions of the system in terms of the partition function (4.14). To this end we begin calculating the Helmholtz free energy using the expressions for the total energy (4.8)(ii) and the entropy (4.5),

$$F = E - TS = \sum_{j=1}^{r} n_j \varepsilon_j + k_{\rm B} T \sum_{j=1}^{r} n_j \ln \frac{e^{-\beta \varepsilon_j}}{\Xi_{\rm cn}} = -k_{\rm B} T \ln \Xi_{\rm cn} .$$
(4.19)

Hence,  $\Xi_{\rm cn} = e^{-\beta F}$  and,

$$\frac{n_j}{N} = e^{\beta(F - \varepsilon_j)} \tag{4.20}$$

confirming the role of the free energy (1.66) for normalization of the canonical probability distribution.

The entropy function can now be expressed by the coefficient relation (1.77)(ii),

$$S = -\left(\frac{\partial F}{\partial T}\right)_{V} = k_{\rm B} \ln \Xi_{\rm cn} + k_{\rm B} T \left(\frac{\partial \ln \Xi_{\rm cn}}{\partial T}\right)_{V} , \qquad (4.21)$$

the internal energy becomes,

$$E = F + TS = k_{\rm B} T^2 \left(\frac{\partial \ln \Xi_{\rm cn}}{\partial T}\right)_V , \qquad (4.22)$$

and the heat capacity (1.75)(ii),

$$C_V = \left(\frac{\partial E}{\partial T}\right)_V = 2k_{\rm B}T \left(\frac{\partial \ln \Xi_{\rm cn}}{\partial T}\right)_V + k_{\rm B}T^2 \left(\frac{\partial^2 \ln \Xi_{\rm cn}}{\partial T^2}\right)_V .$$
(4.23)

Note that for now we always consider fixed volumes, dV = 0. To compute the remaining thermodynamic potentials, V, H, G, and  $C_P$ , we would need to generalize

 $<sup>^{3}</sup>$ We obtained the Boltzmann distribution from a microcanonical derivation, but since the Boltzmann distribution holds for any ensemble of classical particles, we can use it to derive the distribution function for canonical ensembles.

<sup>&</sup>lt;sup>4</sup>A system of non-interacting particles can be separated into independent parts. If such a system is described by a canonical ensemble, then each part can be seen as a system unto itself and described by a canonical ensemble having the same temperature as the whole. In this way, the canonical ensemble provides exactly the Maxwell-Boltzmann statistics for systems of any number of particles. In comparison, the justification of the Boltzmann distribution from the microcanonical ensemble only applies for systems with a large number of particles, that is, in the thermodynamic limit. The Boltzmann distribution itself is one of the most important tools in applying statistical mechanics to real systems, as it dramatically simplifies the study of systems that can be separated into independent parts (e.g. particles in a gas, electromagnetic modes in a cavity, etc.).

 $<sup>{}^{5}</sup>$ In a system of strongly interacting particles, it is usually not possible to find a way to separate the system into independent subsystems as done in the Boltzmann distribution. In these systems it is necessary to resort to using the full expression of the canonical ensemble in order to describe the thermodynamics of the system when it is thermostatted to a heat bath. The *Ising model*, which is a widely discussed toy model for the phenomena of ferromagnetism, is one of the simplest models showing a phase transition.

the partition function to include pressure dependence. We will show this in Sec. 4.1.6 at the example of an ideal gas.

In summary, the state of thermodynamic equilibrium is characterized by the fact the particles are distributed over the available energy levels according to the exponential function (4.11). Once the energy levels are known for a system, the partition function and all the thermodynamic potentials can be calculated. We will now study the algorithm at three examples.

### 4.1.4 Two-level systems

Let us consider a system consisting of only two allowed energy levels  $\varepsilon_j = 0, \varepsilon$ , that is, we set the energy of the ground state to zero. This system is relevant for atomic system in equilibrium with radiation fields driving electronic transitions between excitation levels. The Boltzmann partition function and the population (4.18) then become,

$$\Xi_{\rm cn} = \sum_{j=1}^{r} e^{-\beta\varepsilon_j} = 1 + e^{-\beta\varepsilon} \quad , \tag{4.24}$$

$$\frac{n_1}{N} = \frac{1}{\Xi_{\rm cn}} = \frac{1}{1 + e^{-\beta\varepsilon}} \qquad , \qquad \frac{n_2}{N} = \frac{e^{-\beta\varepsilon}}{\Xi_{\rm cn}} = \frac{e^{-\beta\varepsilon}}{1 + e^{-\beta\varepsilon}} \ . \tag{4.25}$$

In particular, the ratio between populations of consecutive levels is,  $n_2/n_1 = e^{-\beta\varepsilon}$ . At low temperature,  $k_{\rm B}T \ll \varepsilon$ , the excited state population is negligibly small, while at high temperature,  $k_{\rm B}T \gg \varepsilon$ , both energy levels have almost the same population. Do the Exc. 4.1.7.8.

With the partition function it is easy to evaluate the potentials,

$$F = -Nk_{\rm B}T\ln\Xi_{\rm cn} = -Nk_{\rm B}T\ln(1+e^{-\beta\varepsilon})$$

$$S = Nk_{\rm B}\ln\Xi_{\rm cn} + Nk_{\rm B}T\left(\frac{\partial\ln\Xi_{\rm cn}}{\partial T}\right)_{V} = Nk_{\rm B}\ln(1+e^{-\beta\varepsilon}) + \frac{N\varepsilon}{T}\frac{e^{-\beta\varepsilon}}{1+e^{-\beta\varepsilon}}$$

$$E = Nk_{\rm B}T^{2}\left(\frac{\partial\ln\Xi_{\rm cn}}{\partial T}\right)_{V} = N\varepsilon\frac{e^{-\beta\varepsilon}}{1+e^{-\beta\varepsilon}}$$

$$C_{V} = 2Nk_{\rm B}T\left(\frac{\partial\ln\Xi_{\rm cn}}{\partial T}\right)_{V} + Nk_{\rm B}T^{2}\left(\frac{\partial^{2}\ln\Xi_{\rm cn}}{\partial T^{2}}\right)_{V} = \frac{N\varepsilon^{2}}{k_{\rm B}T^{2}}\frac{e^{-\beta\varepsilon}}{(1+e^{-\beta\varepsilon})^{2}}.$$
(4.26)

### 4.1.5 Einstein-Debye model of solids

According to the equipartition theorem, every atom has three degrees of freedom due to its translational motion. Describing a solid simply as a conjunction of N atoms bound by a common potential, we expect the total energy and the specific heat following the *Dulong-Petit law*,

$$E = 3Nk_{\rm B}T$$
 resp.  $C_V = \left(\frac{\partial E}{\partial T}\right)_V = 3Nk_{\rm B}$ , (4.27)

for all solids regardless of temperature.

It was observed, however, that the specific heat of solids decreases like  $C_V \propto T^3$ as T approaches zero. Einstein proposed an alternative model treating the N atoms as three-dimensional harmonic oscillators vibrating in a lattice. Indeed, many solids are crystalline, which means that they arrange in a periodic structure, in the simplest case a cubic lattice, where each atom has six neighbors arranged along Cartesian coordinates, as illustrated in Fig. 4.2. The interatomic bonds are described by springs storing energies like a quantized 3D harmonic oscillator,

$$\varepsilon_j = (j + \frac{3}{2})\hbar\omega \ . \tag{4.28}$$

The normal-mode frequency  $\omega$  is related to the spring constant of the atomic bond and the atomic mass.

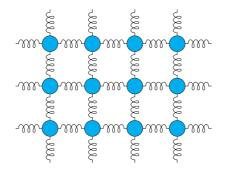


Figure 4.2: Einstein's model of a solid.

The energy spectrum (4.28) completely defines the model. The partition function is,

$$\Xi_{\rm cn} = \sum_{j=1}^{r} e^{-\beta\varepsilon_j} = e^{-3\beta\hbar\omega/2} \sum_{j=1}^{r} e^{-\beta\hbar\omega j} \simeq e^{-3\beta\hbar\omega/2} \sum_{j=0}^{\infty} e^{-\beta\hbar\omega j} = \frac{e^{-3\beta\hbar\omega/2}}{1 - e^{-\beta\hbar\omega}} .$$
(4.29)

The discrete energies  $n\hbar\omega$  are identified with quasi-particles called *phonons*. The quantum nature of atoms does not matter, they just provide the medium supporting the phonons.

With the partition function it is easy to evaluate the potentials,

$$F = -Nk_{\rm B}T\ln\Xi_{\rm cn} = \frac{3N\hbar\omega}{2} + 3Nk_{\rm B}T\ln\left(1 - e^{-\beta\hbar\omega}\right)$$
(4.30)  

$$S = Nk_{\rm B}\ln\Xi_{\rm cn} + Nk_{\rm B}T\left(\frac{\partial\ln\Xi_{\rm cn}}{\partial T}\right)_{V} = -3Nk_{\rm B}\ln\left(1 - e^{-\beta\hbar\omega}\right) + \frac{3N\hbar\omega}{T}\frac{1}{e^{\beta\hbar\omega} - 1}$$
  

$$E = Nk_{\rm B}T^{2}\left(\frac{\partial\ln\Xi_{\rm cn}}{\partial T}\right)_{V} = \frac{3N\hbar\omega}{2}\frac{e^{\beta\hbar\omega} + 1}{e^{\beta\hbar\omega} - 1}$$
  

$$C_{V} = 2Nk_{\rm B}T\left(\frac{\partial\ln\Xi_{\rm cn}}{\partial T}\right)_{V} + Nk_{\rm B}T^{2}\left(\frac{\partial^{2}\ln\Xi_{\rm cn}}{\partial T^{2}}\right)_{V} = -3Nk_{\rm B}\left(\frac{\hbar\omega}{k_{\rm B}T}\right)^{2}\frac{e^{\beta\hbar\omega}}{(e^{\beta\hbar\omega} - 1)^{2}}$$

### 4.1.5.1 Debye model

In his model Einstein applied Planck's law on the distribution of energy in electromagnetic radiation, which treats radiation as a gas of *photons*, to the energy distribution of atomic vibrations in a solid, treating them as a gas of *phonons* in a box (the box being the solid). Most of the steps of the calculation are identical, as both are examples of a massless bosonic gas with linear dispersion relation.

Following the Bose-Einstein statistics, we must replace in (4.27),

$$k_{\rm B}T \longrightarrow \frac{\hbar\omega}{e^{\hbar\omega/k_{\rm B}T} - 1}$$
, (4.31)

yielding,

$$E = \frac{3N\hbar\omega}{e^{\beta\hbar\omega} - 1} \quad \text{resp.} \quad C_V = 3Nk_{\rm B} \left(\frac{\hbar\omega}{k_{\rm B}T}\right)^2 \frac{e^{\hbar\omega/k_{\rm B}T}}{(e^{\hbar\omega/k_{\rm B}T} - 1)^2} , \quad (4.32)$$

in accordance with (4.30).

Still, the disappearance of the specific heat at low temperatures,

$$C_V \simeq \frac{3N(\hbar\omega)^2}{k_{\rm B}T^2} e^{-\hbar\omega/(k_{\rm B}T)} , \qquad (4.33)$$

which is related to the finite localization energy of harmonic oscillators, does not describe experimental observations very well, and the model had to be refined by Debye, later on.

While Einstein assumed monochromatic lattice vibrations, *Debye's* approach was to allow a *spectrum* of vibrational frequencies. With the density-of-states,

$$\rho(\nu)d\nu = \frac{4\pi V}{v^3}\nu^2 d\nu , \qquad (4.34)$$

where v is the velocity of sound propagation and  $\omega = 2\pi\nu$ , the formula is totally equivalent to the density-of-states for photons in a cavity. Assuming that there is an upper bound  $\nu_m$  for the vibrational frequencies, we normalize as  $3N_0 = \int_0^{\nu_m} \rho(\nu) d\nu$ . The energy now is <sup>6</sup>,

$$E = \int_0^{\nu_m} \frac{\hbar\omega}{e^{\hbar\omega/k_{\rm B}T} - 1} \frac{4\pi V}{v^3} \nu d\nu = 9Nk_{\rm B} \frac{T^4}{\theta^3} \int_0^{\theta/T} \frac{x^3 dx}{e^x - 1} .$$
(4.35)

The *Debye temperature*  $\theta = h\nu_m/k_{\rm B}$  is characteristic for the metal. The derivative is then,

$$C_{V} = 9Nk_{\rm B} \left[ 4 \left( \frac{T}{\theta} \right)^{3} \int_{0}^{\theta/T} \frac{x^{3} dx}{e^{x} - 1} - \frac{\theta}{T} \frac{1}{e^{\theta/T} - 1} \right] .$$
(4.36)

At low temperatures this formula reproduces the *Debye law*,

$$C_V \simeq 9Nk_{\rm B} \left[ 4\left(\frac{T}{\theta}\right)^3 \int_0^\infty \frac{x^3 dx}{e^x - 1} - \frac{\theta}{Te^{\theta/T}} \right] = \frac{12\pi^4}{5} Nk_{\rm B} \left(T/\theta\right)^3 . \tag{4.37}$$

<sup>&</sup>lt;sup>6</sup>The fact that the electron gas also has a heat capacity is neglected.

### 4.1.6 Maxwell-Boltzmann distribution of ideal gases

Here we consider a gas composed of identical monoatomic particles enclosed in a box of volume  $V = \int_V d^3r$ . The energy of every atom is just its kinetic energy associated with its flight through space,

$$\varepsilon = \frac{m}{2}v^2 = \frac{m}{2}v_x^2 + \frac{m}{2}v_y^2 + \frac{m}{2}v_z^2 .$$
(4.38)

Since the phase space of atomic motion is continuous, the partition function is now calculated as an integral,

$$\Xi_{\rm cn} = \int_{\mathbb{R}^3} \int_{\mathbb{R}^3} e^{-\beta \varepsilon} d^3 r d^3 v \qquad (4.39)$$
$$= V \int_0^\infty 4\pi v^2 e^{-\beta m v^2/2} dv = V \left(\frac{2\pi k_{\rm B} T}{m}\right)^{3/2} \,.$$

We will see later how to generalize the procedure in the presence of an inhomogeneous trapping potential  $U(\mathbf{r})$ . Insertion of the kinetic energy (4.38) generates the well-known *Maxwell-Boltzmann distribution*,

$$\frac{n(\varepsilon)}{N} = \frac{1}{\Xi_{\rm cn}} e^{-\beta m v^2/2} \,, \tag{4.40}$$

which will be studied in Excs. 4.1.7.9 to 4.1.7.16.

The potentials are easily calculated,

$$F = -Nk_{\rm B}T\ln\Xi_{\rm cn} = -Nk_{\rm B}T\left(\ln V + \frac{3}{2}\ln\frac{2\pi k_{\rm B}T}{m}\right)$$
(4.41)  

$$S = Nk_{\rm B}\ln\Xi_{\rm cn} + Nk_{\rm B}T\left(\frac{\partial\ln\Xi_{\rm cn}}{\partial T}\right)_{V} = Nk_{\rm B}\left(\ln V + \frac{3}{2} + \frac{3}{2}\ln\frac{2\pi k_{\rm B}T}{m}\right)$$
  

$$E = Nk_{\rm B}T^{2}\left(\frac{\partial\ln\Xi_{\rm cn}}{\partial T}\right)_{V} = \frac{3}{2}Nk_{\rm B}T$$
  

$$C_{V} = 2Nk_{\rm B}T\left(\frac{\partial\ln\Xi_{\rm cn}}{\partial T}\right)_{V} + Nk_{\rm B}T^{2}\left(\frac{\partial^{2}\ln\Xi_{\rm cn}}{\partial T^{2}}\right)_{V} = \frac{3}{2}Nk_{\rm B} .$$

Furthermore,

$$P = -\left(\frac{\partial F}{\partial V}\right)_T = \frac{Nk_{\rm B}T}{V} . \tag{4.42}$$

### 4.1.6.1 Inclusion of vibrational and rotational degrees of freedom

If the gas under consideration is composed of molecules, energy may be stored in rotations of the molecules about some axis passing through their center of mass. The atoms composing the molecules may vibrate against each other. And finally, the motion of electrons within the molecules contribute to the internal energy of a gas. The development of models accounting for these energy contributions allows to compute heat capacities which, compared to experimental measurements, provide insight in the molecular structure, as we have seen at the example of the Einstein-Debye model.

In the case of ideal molecular gases, the treatment of vibrational and rotational degrees of freedom is similar to that of the translational degrees of freedom as long as the corresponding energies can be brought into the form  $\frac{b_{\alpha}}{2}v_{\alpha}^2$ , where  $\alpha$  labels the degree of freedom,  $v_{\alpha}$  is the velocity of the respective motion, and  $b_{\alpha}$  the mass or inertial moment. The partition function then needs to be calculated with the complete spectrum (see [12], p.155),

$$E = \sum_{\alpha} \frac{b_{\alpha}}{2} v_{\alpha}^2 . \tag{4.43}$$

### 4.1.7 Exercises

### 4.1.7.1 Ex: Probabilities

In a game, 5 ideal dices are rolled.

a. What is the probability that exactly two of these dices show the number one?b. What is the probability that at least one dice shows the number one?

### 4.1.7.2 Ex: Probabilities

With what probability have out of a. 1000 random numbers between 1 and 100 exactly five the value 50;

b. 100 two people on birthday January 1st.

### 4.1.7.3 Ex: Probabilities

What is the probability that you inhale at least one molecule that Julius Caesar exhaled during his last breath (Tu quoque, Brute, fili mi!)? Assume a breathing volume of 1 liter and an atmosphere height of approximately h = 10 km. Assume the density of the atmosphere is approximately homogeneous.

### 4.1.7.4 Ex: Idiots roulette

A Bavarian, a Swabian and an East Frisian play Russian roulette together, each according to their own rules. The Bavarian inserts two cartridges into the drum of a six-shot revolver, sets the drum in a rapid rotation, aims at his own head and pulls the trigger once. The Swabian puts a cartridge in the revolver and pulls the trigger twice, the East Frisian puts a cartridge in the revolver, pulls the trigger once, turns the drum a second time and pulls the trigger again. What is the chance of survival of the three crazy people?

### 4.1.7.5 Ex: Students roulette

A student writes a multiple choice test in physics. It consists of 18 tasks. For each task, only one of the four proposed solutions is correct. Since he does not understand much about the topic, he trusts his luck and checks the possible solutions by chance. What is the probability that the student meets the minimum requirement of 8 correct answers?

### 4.1.7.6 Ex: Slot machine

A slot machine consists of three concentric rings. Each ring is evenly divided into 10 sections and the sections in each ring are labeled with letters from 'a' to 'j'. By pressing the start button, the three rings start to rotate independently. If the lock button is pressed, the rings brake independently of one another and three letters appear side by side in the viewing window. With three 'a' you win, with two 'a' there is a free spin.

a. Calculate the probability for one free spin per game.

b. What is the probability of getting exactly 3 free spins in 10 games?

c. What is the probability of winning at least once in 10 games?

### 4.1.7.7 Ex: Binomial distribution

Two drunks stagger on the x-axis. Starting from the origin, they take a step to the right or to the left with the same probability. The steps take place synchronously, and the steps of both people are the same and constant. Determine the probability that they will meet again after N steps.

### 4.1.7.8 Ex: Simple model for a solid

Consider a system of N atomic particles at a temperature T. The individual atoms can only be in one of two states. Either in state  $|0\rangle$  at the energy  $\varepsilon_0 = 0$  or in state  $|1\rangle$  at energy  $\varepsilon_1 = \varepsilon$ . Apart from this energy  $\varepsilon_i$  the atoms have no kinetic or other energies.

a. Choosing the Boltzmann distribution, determine the population  $n_i$ , that is, the probability that a certain atom is in state  $|i\rangle$ . How should the normalization be chosen?

b. Determine the statistical mean  $\bar{\varepsilon}$  for the energy of one atom. Which value results for  $k_{\rm B}T = \varepsilon$ ? What is the expression for the total energy E of N atoms?

c. Calculate the population  $n_1(T_j)$  to find a certain atom at the energy  $\varepsilon$  for four different temperatures:  $k_{\rm B}T_j = 0.1 \times j\varepsilon$  for j = 1, 2, 3, 4. Also calculate the energy per atom  $E(T_j)/N$  of the entire system at these temperatures.

d. Find an expression for the heat capacity C of this N-atom system. Note: For this system, the total energy is identical to the thermal energy.

e. Calculate the heat capacities  $C_j$  especially for the temperatures  $T_j$  from subtask (c). What does the result have to do with 'freezing degrees of freedom'?

### 4.1.7.9 Ex: Velocity distribution

The Maxwellian velocity distribution or Boltzmann distribution of a one-dimensional ideal gas of identical particles of mass m at temperature T is,

$$f(v)dv = \sqrt{\frac{m}{2\pi k_{\rm B}T}}e^{-mv^2/2k_{\rm B}T}dv \ .$$

This gives the average kinetic energy for each molecule of  $\langle E_{\rm kin} \rangle = \frac{1}{2} k_{\rm B} T$ . According to the equipartition theorem, Maxwell's velocity distribution of a three-dimensional gas is given by  $f(v_x) dv_x f(v_y) dv_y f(v_z) dv_z$ .

a. Write down the velocity distribution explicitly and determine the average kinetic energy of a molecule in the three-dimensional gas at temperature T.

Determine the average absolute velocity  $\langle v \rangle = \langle |\mathbf{v}| \rangle$  and compare  $\langle v \rangle^2$  with  $\langle v^2 \rangle$  for the three-dimensional case.

c. What is the number of particles F(v)dv with an absolute velocity  $v = |\mathbf{v}|$  in the range v and v + dv.

d. Consider a gas made of rubidium atoms (m = 87u) and sketch F(v) for temperatures between 100 K and 300 K.

e. Consider the rubidium gas at room temperature (T = 300 K). What is the proportion of molecules whose average velocity  $\langle v \rangle$  is greater than 1000 m/s?

# 4.1.7.10 Ex: Maxwell-Boltzmann distribution

Calculate the number of particles in an ideal homogeneous gas having velocities slower than  $2v_{\rm rms}.$ 

### 4.1.7.11 Ex: Maxwell-Boltzmann distribution

Using the Maxwell-Boltzmann distribution f(v) and the following formulas, calculate the velocities  $\bar{v} \equiv \int_0^\infty v f(v) v^2 dv$  and  $v_{\rm rms} \equiv \sqrt{v^2}$ :

$$\int_0^\infty x^n e^{-x^2} dx = \frac{1}{2} \Gamma(\frac{n+1}{2}) = \begin{cases} \frac{(2k-1)!!\sqrt{\pi}}{2^{k+1}} & \text{for} \quad n=2k\\ \frac{k!}{2} & \text{for} \quad n=2k+1 \end{cases}$$

#### 4.1.7.12 Ex: Mean velocity in a gas

The average velocity of the molecule in an ideal gas is 500 m/s. If the gas maintains the same temperature and the molecular masses are doubled, what will be the new average velocity?

#### 4.1.7.13 Ex: Evaporation

a. A three-dimensional homogeneous gas consisting of  $N = 10^8$  rubidium atoms (mass m = 87u) has the temperature  $T = 100 \,\mu\text{K}$ . How many atoms are faster on average than  $v_1 = 10 \,\text{cm/s}$ ?

b. Now suppose that all atoms with a velocity  $v > v_1$  were suddenly removed. After some time, a new thermal equilibrium is established due to collisions. What is the temperature of the gas now?

# 4.1.7.14 Ex: Trapped gases

The density distribution of a rubidium gas in a three-dimensional harmonic potential can be expressed by,

$$n(\mathbf{r})d^3r = n_0 e^{-U(\mathbf{r})/k_{\rm B}T} d^3r$$
,

where  $U(\mathbf{r}) = \frac{m}{2}\omega^2 r^2$ . Numerical values: m = 87u and  $\omega = 2\pi \cdot 50$  Hz.

a. Determine the size of the gas cloud  $(1/\sqrt{e}$  full width of the distribution) at a given temperature  $T = 100 \,\mu\text{K}$ .

b. Determine the maximum density  $n_0$  of the gas when  $N = \int n(\mathbf{r}) d^3r = 10^8$  is the total number of atoms.

c. The effective volume is defined by  $V_{\text{eff}} = N/n_0$ . How many atoms are in the effective volume?

### 4.1.7.15 Ex: Trapped gases

Calculate the internal energy and heat capacity of an ideal gas stored in a harmonic trap by explicit tracing over the density operator  $\rho = e^{-\beta \varepsilon - \beta U}$ , and compare the result with a free gas.

#### 4.1.7.16 Ex: Trapped gases

An ultracold gas made of  $10^8$  rubidium atoms (mass number 87) is trapped in a three-dimensional potential of the form  $U(r) = \frac{m}{2}\omega^2 r^2$  with the oscillation frequencies  $\omega/2\pi = 100$  Hz.

a. Assume the spatial distribution function for the atoms to be  $n(\mathbf{r}) = n_0 e^{-U(r)/k_{\rm B}T}$ . What is its width at  $1/\sqrt{e}$  of the maximum height? How does the width of the distribution function change when the number of atoms is doubled?

b. The trap potential is suddenly switched off. The atoms are robbed of their potential energy, while their kinetic energy leads to the ballistic expansion of the cloud. 20 ms after switching off the trapping potential, a  $1/\sqrt{e}$  width of  $\bar{r}_a = 0.2$  mm is experimentally measured for the distribution of the expanded atomic cloud. What was the temperature of the atomic cloud in the trap?

**Help:** Assume that the final size of the atomic cloud is much larger than the size of the trap. Neglect collisions between the atoms.

# 4.2 Quantum statistics

Considering a closed isolated system in a fixed volume (NVE-ensemble where E, N, V = const) we have derived in Sec. 4.1.1 the partition function for *microcanonical ensembles*, from which we obtained in Sec. 4.1.2 the *Boltzmann distribution* function.

The combinatorial derivation of the number of microstates contributing to the same macrostate (4.1) was based on the observation, that all particles constituting the system were identical, but distinguishable. The expression (4.1) is just the multinomial coefficient, i.e. the number of ways of arranging N items into r boxes, the *j*-th box holding  $n_j$  items, ignoring the permutation of items in each box. The problem, however, is that quantum mechanics postulates that identical particles are indistinguishable, and this has an impact on the numbers of states available upon permutation. Consequently, the partition function (4.1) needs to be corrected.

The problems ultimately results from the fact that *phase space* is quantized. If this weren't the case, the cells' size could be chosen so small that they admit at most one particle. Then quantum statistics would not apply, the system would be classical <sup>7</sup>.

<sup>&</sup>lt;sup>7</sup>The problem with undistinguishability is that it is not a classical concept and thus cannot be mapped immediately to classical computers, which will always need to know in which of its bits the information on what particle is stored. Bluring this information requires some trick, which is rather easy to implement in the symmetrization and more cumbersome in the case of (anti-)symmetrization. On the other hand, undistinguishability can be mapped to quantum computers.

# 4.2.1 Wavefunction symmetrization and detailed balance

We learn in quantum mechanics, that (anti-)symmetrization of the total wavefunction of a multiparticle system leads to Bose-enhancement (Pauli blocking). Consider a product state of two particles 1 and 2,  $\Psi_{\alpha} = \psi_{\alpha}(1)\psi_{\beta}(2)$ , and symmetrize it to

$$\Psi_{s,a} = \frac{1}{\sqrt{2}} [\psi_{\alpha}(1)\psi_{\beta}(2) \pm \psi_{\alpha}(2)\psi_{\beta}(1)] .$$
(4.44)

Now assume that the single particle wavefunctions do completely overlap,

$$\alpha = \beta \implies |\Psi_{o,s,a}|^2 = (s+1) |\psi_{\alpha}(1)|^2 |\psi_{\beta}(2)|^2 ,$$
 (4.45)

where s = 0 for Boltzmann particles (called *boltzons* here for simplicity), s = 1 for bosons, and s = -1 for fermions. Generalized to arbitrary numbers of particles we state: If n bosons (fermions) are in state  $\Psi$ , the probability for another bosons (fermions) to joint this state is 1 + sn times the probability without (anti-) symmetrization.

An intuitive derivation of the *quantum statistical* distribution function is based on the postulate of *detailed balance*. Let us consider the most fundamental process in physics, which is the collision between two particles initially in states 1 and 4 ending up in two other states 2 and 3 [see Fig. 4.3(a)]. All four states j are initially occupied with populations  $n_j$ . The detailed balance postulate claims that equality of the rates  $R_{14\rightarrow23}$  for two particles to change their states and the rate for the inverse process  $R_{23\rightarrow14}$  is a sufficient condition for thermal equilibrium. Using the bosonic enhancement (fermionic suppression) factor derived above, the postulate can be formulated,

$$R_{14\to23} = |M_{14,23}|^2 n_1 n_4 (1+sn_2)(1+sn_3) =$$

$$R_{23\to14} = |M_{14,23}|^2 n_2 n_3 (1+sn_1)(1+sn_4) ,$$
(4.46)

where  $M_{14,23}$  is the matrix element of the collision process. Hence,

$$\frac{n_1}{1+sn_1}\frac{n_4}{1+sn_4} = \frac{n_2}{1+sn_2}\frac{n_3}{1+sn_3} \ . \tag{4.47}$$

Energy conservation requires,

$$\varepsilon_1 + \varepsilon_4 = \varepsilon_2 + \varepsilon_3 \ . \tag{4.48}$$

In a canonical ensemble in thermal equilibrium the population distribution among the levels must be a unique function of their energies,

$$n_j = f(\varepsilon_j) \ . \tag{4.49}$$

To satisfy Eqs. (4.47) and (4.48) f must have the functional form,

$$f(\varepsilon_j) = \frac{1}{Ce^{\beta\varepsilon_j} - s} , \qquad (4.50)$$

where C is an arbitrary constant introduced to satisfy some normalization constraints. This can be verified easily by plugging the formula (4.50) into the Eq. (4.47).

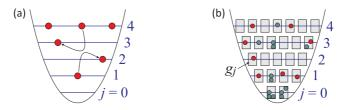


Figure 4.3: (a) Detailed balance entails thermal equilibrium. (b) Subdivision of energy levels j in subboxes  $g_j$ . Red circles are fermions and green particles bosons.

# 4.2.2 Microcanonical ensembles of indistinguishable particles

# 4.2.2.1 Boltzons

In order to hold for indistinguishable particles, the partition function (4.1) must be generalized allowing for the possibility that there is more than one way to put  $n_j$ particles into the box j. If the j-th box has a 'degeneracy', that is, it has  $g_j$  'subboxes' with the same energy  $\varepsilon_j$ , such that any way of filling the j-th box where the number in the sub-boxes is changed is a distinct way of filling the box, then in order to get the right number of macrostates, the number of ways of filling the j-th box must be increased by the number of ways of distributing the  $n_j$  objects in the  $g_j$  sub-boxes. The number of ways of placing  $n_j$  distinguishable objects in  $g_j$  sub-boxes is  $g_j^{n_j}$ , since any particle can go into any of the  $g_j$  boxes. Thus the number of ways  $W_{\{n_j\}}$  that a total of N particles can be classified into energy levels according to their energies, while each level j having  $g_j$  distinct states such that the j-th level accommodates  $n_j$ particles is,

$$W_{\{n_j\}} = N! \prod_{j=1}^r \frac{g_j^{n_j}}{n_j!} .$$
(4.51)

In analogy to the procedure outlined in Sec. 4.1.2 we derive the Boltzmann distribution by first taking the logarithm from (4.52) and then simplifying it using Stirling's formula (5.1),

$$\ln W = \ln N! + \sum_{j} [n_j \ln g_j - \ln n_j!] \simeq \ln N! + \sum_{j} [n_j \ln \frac{g_j}{n_j} + n_j] , \qquad (4.52)$$

then calculating the differential,

$$d\ln W = \sum_{j} \left(\frac{\partial \ln W}{\partial n_j}\right) dn_j = \sum_{j} \ln \frac{g_j}{n_j} dn_j .$$
(4.53)

introducing Lagrange multipliers  $\alpha$  and  $\beta$  and minimizing the functional,

$$f(\{n_j\}) \equiv \ln W + \alpha (N - \sum_j n_j) + \beta (E - \sum_j \varepsilon_j n_j) .$$
(4.54)

Relating the condition,

$$0 = df(n_j) = d\ln W - \alpha \sum_j dn_j - \beta \sum_j \varepsilon_j dn_j = \sum_j \left( \ln \frac{g_j}{n_j} - \alpha - \beta \varepsilon_j \right) dn_j \quad (4.55)$$

via the Boltzmann hypothesis (4.16) to entropy,

$$dS = \frac{1}{T}dE + \frac{P}{T}dV - \frac{\mu}{T}dN = k_{\rm B}\beta \, dE + k_{\rm B}\alpha \, dN = k_{\rm B} \, d\ln W \,, \qquad (4.56)$$

we identify the Lagrange multipliers,

$$\beta = \frac{1}{k_{\rm B}T}$$
 and  $\alpha = -\frac{\mu}{k_{\rm B}T}$ , (4.57)

and finally obtain the Boltzmann distribution by setting the parenthesis in (4.55) to zero,

$$n_j = \frac{g_j}{e^{\beta(\varepsilon_j - \mu)}}$$
(4.58)

This is basically the same result as the Boltzmann distribution derived in (4.18) except for the appearance of the degeneracy factor  $g_i$ .

#### 4.2.2.2 Bosons

Boltzmann's fundamental equation (4.3) relates the thermodynamic entropy S to the logarithm of the number of microstates  $W_{\{n_j\}}$ . It was pointed out by Gibbs however, that the above expression (4.51) does not yield an extensive entropy, and is therefore faulty <sup>8</sup>. This problem is known as the *Gibbs paradox*. The problem is that the particles considered by the above equation are not indistinguishable. In other words, for two particles (*i* and *j*) in two energy sublevels the population represented by [i, j] is considered distinct from the population [j, i], while for indistinguishable particles, they are not. Indeed, bosons have anti-symmetric wavefunctions, fermions have symmetric ones. Boltzons have all wavefunctions as eigenfunctions. In the limit of high temperatures all particles behave like boltzons.

Let us a system with a given one-particle energy spectrum  $\varepsilon_j$ . Now, every energy level labeled by j and containing  $n_j$  particles is discretized into a number of  $g_j$  subboxes degenerate with respect to energy (i.e. all having the same energy  $\varepsilon_j$ ), but distinguished by some other quantum number [see Fig. 4.3(b)].

For bosons, each level  $g_j$  can hold arbitrarily many of the  $n_j$  particles. If we carry out the argument for indistinguishable particles, we are led to the expression for the

<sup>8</sup>This can be seen as follows: Consider two identical systems, r' = r and  $g'_{j'} = g_j$ , with atom numbers  $N = \sum_j n_j$  and  $N' = \sum_j n'_j$ . The partition function for boltzons is not multiplicative,

$$(N+N')!\prod_{j=1}^{r}\frac{g_{j}^{n_{j}}}{n_{j}!}\neq N!\prod_{j=1}^{r}\frac{g_{j}^{n_{j}}}{n_{j}!}\times N'!\prod_{j=1}^{r}\frac{g_{j}^{n_{j}'}}{n_{j}'!}$$

while for fermions it is. To see this we set  $n'_{j'} \equiv n_{r+j}$  for j' = r+j and j = 1, ..., r. Then,

$$\prod_{j=1}^{2r} \binom{g_j}{n_j} = \prod_{j=1}^r \binom{g_j}{n_j} \times \prod_{j=1}^r \binom{g_j}{n'_j} \,.$$

The same argument holds for bosons. A critical discussion of the above statements can be read in [30].

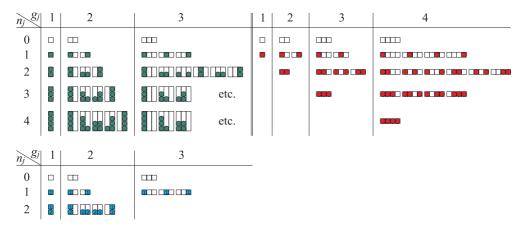


Figure 4.4: Distribution of  $n_j$  bosons (green), fermions (red), and boltzon (blue) over  $g_j$  boxes the number of possibilities being, respectively,  $\binom{n_j+g_j-1}{n_j}$ ,  $\binom{g_j}{n_j}$ , and  $\frac{N!g_j^{n_j}}{n_j!}$ .

partition function for bosons <sup>9</sup>,

$$W_{\{n_j\}} = \prod_{j=1}^r \binom{n_j + g_j - 1}{n_j}.$$
(4.59)

Analogously to (4.52) we calculate the logarithm using Stirling's formula,

$$\ln W = \sum_{j} \left[ \ln(n_j + g_j - 1)! - \ln n_j! - \ln(g_j - 1)! \right]$$

$$\simeq \sum_{j} \left[ n_j \ln \frac{g_j - 1 + n_j}{n_j} + (g_j - 1) \ln \frac{g_j - 1 + n_j}{g_j - 1} \right] ,$$
(4.60)

the differential,

$$d\ln W = \sum_{j} \left(\frac{\partial \ln W}{\partial n_j}\right) dn_j = \sum_{j} \ln \frac{n_j + g_j - 1}{n_j} dn_j , \qquad (4.61)$$

and obtain the condition,

$$0 = df(n_j) = d \ln W - \alpha \sum_j dn_j - \beta \sum_j \varepsilon_j dn_j$$

$$= \sum_j \left( \ln \frac{n_j + g_j - 1}{n_j} - \alpha \sum_j -\beta \sum_j \varepsilon_j \right) dn_j$$
(4.62)

with the same Lagrange multipliers. This yields the Bose-Einstein distribution,

$$n_j = \frac{g_j - 1}{e^{\beta(\varepsilon_j - \mu)} - 1}$$
(4.63)

<sup>&</sup>lt;sup>9</sup>Note that this partition function converges toward the one for boltzons for  $g_j \gg n_j \gg 1$ , which can be seen by simplifying it using the Stirling formula.

The Boltzmann distribution follows from this Bose-Einstein distribution for temperatures well above absolute zero, implying that  $g_j \gg 1$ . The Boltzmann distribution also requires low density, implying that  $g_j \gg n_j$ . Under these conditions, we may use Stirling's approximation (5.1) for the factorial:  $N! \approx N^N e^{-N}$ .

#### 4.2.2.3 Fermions

For fermions, each level  $g_j$  can hold at most one of the  $n_j$  particles, which implies that necessarily  $g_j > n_j$  [see Fig. 4.3(b)]. Let us consider a single energy level j. The first of the  $n_j$  particles has the choice between  $g_j$  boxes. Since no box can be filled with more than one particle, the second particle has only  $g_j - 1$  boxes at its disposal, and so on until all particles have been assigned. This corresponds to  $g_j!/n_j!$  possible choices. However, we still need to respect the indistinguishability requirement. The overcounting can be removed by dividing by  $(g_j - n_j)!$ . The procedure is now repeated with all energy levels j, which leads to the partition function for fermions,

$$W_{\{n_j\}} = \prod_{j=1}^r \binom{g_j}{n_j} \,. \tag{4.64}$$

Again we calculate the logarithm using Stirling's formula,

$$\ln W = \sum_{j} \left[ \ln g_{j}! - \ln n_{j}! - \ln(g_{j} - n_{j})! \right]$$

$$\simeq \sum_{j} \left[ n_{j} \ln \frac{g_{j} - n_{j}}{n_{j}} - g_{j} \ln \frac{g_{j} - n_{j}}{g_{j}} \right] ,$$
(4.65)

the differential,

$$d\ln W = \sum_{j} \left(\frac{\partial \ln W}{\partial n_j}\right) dn_j = \sum_{j} \ln \frac{g_j - n_j}{n_j} dn_j .$$
(4.66)

and obtain the condition,

$$0 = df(n_j) = d\ln W - \alpha \sum_j dn_j - \beta \sum_j \varepsilon_j dn_j \qquad (4.67)$$
$$= \sum_{j=1}^r \left( \ln \frac{g_j - n_j}{n_j} - \alpha - \beta \varepsilon_j \right) dn_j ,$$

with the same Lagrange multipliers. This yields the Fermi-Dirac distribution for  $g_j \gg 1$ ,

$$n_j = \frac{g_j}{e^{\beta(\varepsilon_j - \mu)} + 1}$$
(4.68)

Do the Exc. 4.2.6.1.

#### 4.2.2.4 Thermodynamic potentials for bosons and fermions

Using the abbreviation s = +1 for bosons, s = -1 for fermions, and s = 0 for boltzons the distribution function can be expressed as,

$$n_j = \frac{g_j}{e^{\beta(\varepsilon_j - \mu)} - s}$$
(4.69)

The chemical potential  $\mu$  is fixed by the boundary conditions,

$$N = \sum_{j=1}^{r} n_j \quad \text{and} \quad E = \sum_{j=1}^{r} \varepsilon_j n_j , \qquad (4.70)$$

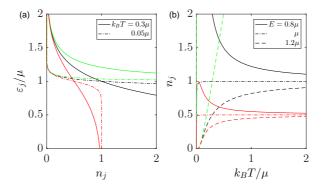


Figure 4.5: (code) Quantum statistical weight (4.50) for fermions (red dash-dotted line), bosons (green dashed line), and boltzons (black solid line). (a) Weight  $n_j$  as a function of level energy  $\varepsilon_j$  for two different temperatures (solid and dash-dotted lines). (b) Weight  $n_j$ as a function of temperature for various level energy  $\varepsilon_j$  (solid, dash-dotted, and dashed).

With this, knowing the energy spectrum  $\varepsilon_i$  and the distribution of states  $g_j$  of the system, we are able to calculate all thermodynamic potentials. E.g. the entropy reads,

$$S = k_{\rm B} \ln W_{\{n_j\}} = k_{\rm B} \sum_j \left[ n_j \ln \left( s + \frac{g_j}{n_j} \right) + sg_j \ln \left( 1 + s\frac{n_j}{g_j} \right) \right]$$

$$= k_{\rm B} \sum_j \left[ \frac{sg_j\beta(\varepsilon_j - \mu)}{1 - se^{-\beta(\varepsilon_j - \mu)}} + sg_j \ln \left( e^{\beta(\varepsilon_j - \mu)} - s \right) \right] .$$

$$(4.71)$$

The Bose-Einstein and the Fermi-Dirac distribution both have many applications in quantum mechanics, e.g. for the explanation of the blackbody radiation, the heat capacity of metals, the laser, the Bose-Einstein condensation, and much more. In fact, these distributions must be used whenever quantum statistical effects are important. Prominent examples of systems where a quantum statistical treatment is crucial are electrons in metals and ultracold quantum gases. We will discuss the latter in Secs. 4.3 and 4.4.

# 4.2.3 Density-of-states in a trapping potential

An important boundary condition for the discussion of the quantum statistics of gases is that the atoms are often confined in trapping potentials. Suspended in space far from massive walls, they escape the perturbative influence of the environment. This however implies, that the system becomes inhomogeneous, which means that the number of states available to the atoms varies in space. In order to prepare subsequent evaluations of thermodynamic potentials, let us first characterize this spatial dependence by introducing the concept of the density-of-states.

In three dimensions the Hamiltonian of a trapped atoms is,

$$\hat{H} = -\frac{\hbar^2}{2m}\nabla^2 + U(\mathbf{r}) . \qquad (4.72)$$

As the wavefunction is localized, the spectrum of possible energies organizes into discrete levels, and the atoms are allocated in populations of these levels. Such multidimensional systems are often degenerate, which means that the same total energy can be realized with different sets of quantum numbers <sup>10</sup>. The way an atomic cloud accommodates itself inside a trapping potential is governed by the density of available states. We now introduce the *density-of-states*  $\eta(\epsilon)$  for an arbitrary potential via,

$$\int \eta(\varepsilon)d\varepsilon \equiv \frac{1}{(2\pi)^3} \int d^3r d^3k = \frac{(2m)^{3/2}}{(2\pi)^2\hbar^3} \int d^3r \int d\varepsilon \sqrt{\varepsilon - U(\mathbf{r})} , \qquad (4.73)$$

with the substitution  $k = \sqrt{\frac{2m}{\hbar^2} [\varepsilon - U(\mathbf{r})]}.$ 

As an example, let us consider a box potential of volume V. In this case, the expression (4.72) simply yields,

$$\eta(\varepsilon) = \frac{(2m)^{3/2}}{(2\pi)^2 \hbar^3} \int_V d^3 r \sqrt{\varepsilon} = \frac{(2m)^{3/2}}{(2\pi)^2 \hbar^3} V \sqrt{\varepsilon} \qquad (\text{box potential}) . \tag{4.74}$$

In the following we derive the density-of-states for the case of an harmonic oscillator potential. More general potentials are discussed in the Excs. 4.2.6.2 and 4.2.6.3.




Figure 4.6: Artists's view of phase space cells in a trapping potential in two dimensions.

<sup>&</sup>lt;sup>10</sup>This can be checked easily with separable potentials, such as the rectangular 3D box potential or the 3D harmonic oscillator, where the same energy  $E = E_x + E_y + E_z$  can be reached with different combinations of  $E_x$ ,  $E_y$ , and  $E_z$ .

#### 4.2. QUANTUM STATISTICS

Example 31 (*Density-of-states for a cylindrical harmonic oscillator potential*): Let us consider a cylindrical harmonic oscillator,

$$U(\mathbf{r}) = \frac{m}{2}\omega_r^2 r^2 + \frac{m}{2}\omega_z^2 z^2 \quad \text{where} \quad r^2 = x^2 + y^2 , \qquad (4.75)$$

which can also be given in the form,

$$U(\mathbf{r}) = \frac{m}{2}\omega_r^2 \rho^2 \quad \text{where} \quad \rho^2 = x^2 + y^2 + \lambda^2 z^2 \quad \text{with} \quad \lambda = \frac{\omega_z}{\omega_r} . \quad (4.76)$$

We also define the mean oscillation frequency,

$$\bar{\omega} = (\omega_r^2 \omega_z)^{1/3} = \lambda^{1/3} \omega_r . \qquad (4.77)$$

The single-particle levels of this Hamiltonian are,

$$\varepsilon_{n_x n_y n_z} = \hbar \omega_x n_x + \hbar \omega_y n_y + \hbar \omega_z n_z , \qquad (4.78)$$

where the coefficients  $n_j$  with j = x, y, z are integer numbers. For the cylindrical

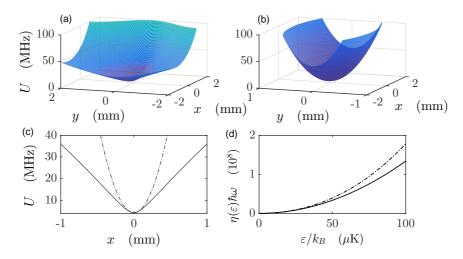


Figure 4.7: (code) (a) The figure shows two dimensions of a Ioffe-Pritchard type magnetic trapping potential (characterized by being approximately linear at large distances from the center and harmonic near the center). (b) Harmonic approximation (most experimentally feasible potentials are approximately harmonic near the center). (c) One-dimensional cut through the potential of (a,b). (d) Density-of-states for a harmonic (dotted line) and a Ioffe-Pritchard type potential (solid line).

harmonic trap defined in (4.74), we find with a little help from Dr. Bronstein [6],

$$\eta(\varepsilon) = \frac{(2m)^{3/2}}{(2\pi)^2 \hbar^3} \int d^3 r \sqrt{\varepsilon - \frac{m}{2} \omega_r^2 \rho^2}$$

$$= \frac{1}{(2\pi)^2} \frac{8\varepsilon^2}{(\hbar\bar{\omega})^3} \int_{-1}^{1} d\tilde{x} \int_{-\sqrt{1-\tilde{x}^2}}^{\sqrt{1-\tilde{x}^2}} d\tilde{y} \int_{-\sqrt{1-\tilde{x}^2-\tilde{y}^2}}^{\sqrt{1-\tilde{x}^2-\tilde{y}^2}} d\tilde{z} \sqrt{1-\tilde{x}^2-\tilde{y}^2-\tilde{z}^2} .$$
(4.79)

The resolution of the integral gives,

$$\eta(\varepsilon) = \frac{\varepsilon^2}{2(\hbar\bar{\omega})^3} \qquad \text{(harmonic potential)} . \tag{4.80}$$

#### 4.2.3.1 Application to the microcanonical partition function

Let us now come back to the distribution functions for ideal quantum gases introduced in Sec. 4.2.2. In the *thermodynamic limit*,  $N \to \infty$ , the distribution of states is assumed so dense, that it can be expressed by a continuous density,

$$\begin{aligned}
\varepsilon_{j} & \longrightarrow & \varepsilon = \varepsilon_{\mathbf{r},\mathbf{p}} \\
g_{j} & \longrightarrow & \eta(\varepsilon) \\
& \frac{1}{e^{\beta(\varepsilon_{j}-\mu)}-s} & \longrightarrow & \frac{1}{e^{\beta(\varepsilon-\mu)}-s} \equiv w_{T,\mu}(\varepsilon) \\
n_{j} & = & \frac{g_{j}}{e^{\beta(\varepsilon_{j}-\mu)}-s} & \longrightarrow & \eta(\varepsilon)w_{T,\mu}(\varepsilon) \\
& & \sum_{j} g_{j} & \longrightarrow & \int \eta(\varepsilon)d\varepsilon = \frac{1}{(2\pi)^{3}} \int d^{3}rd^{3}k \\
N & = & \sum_{j} n_{j} & \longrightarrow & \int \eta(\varepsilon)w_{T,\mu}(\varepsilon)d\varepsilon \\
E & = & \sum_{j} \varepsilon_{j}n_{j} & \longrightarrow & \int \varepsilon\eta(\varepsilon)w_{T,\mu}(\varepsilon)d\varepsilon
\end{aligned}$$
(4.81)

where s = 0 stands for the 'Boltzmann', s = -1 for the 'Bose-Einstein', and s = +1 for the 'Fermi-Dirac' distributions derived in (4.58), (4.63), and (4.68). We also introduced the symbol  $w_{T,\mu}$  to denote the statistical distribution function,

$$w_{T,\mu}(\mathbf{r},\mathbf{p})d^3rd^3p = \eta(\varepsilon)w_{T,\mu}(\varepsilon)d\varepsilon$$
(4.82)

In the following sections we will calculate all system variables based on the expressions (4.91) in the thermodynamic limit.

# 4.2.4 Grand canonical ensembles of ideal quantum gases

Let us now derive the statistics for physical conditions satisfied by a *grand canonical ensemble*, which is a good model for many systems in which the particle number is not conserved. A deeper discussion of the relation to the *canonical ensemble* and the role of the chemical potential will be provided in the last part of this section.

Supposing that the particles of a system do *not interact*, it is possible to compute a series of single-particle stationary states, each of which represents a separable part that can be included into the total quantum state of the system. Let us call these single-particle stationary states 'orbitals' in order to avoid confusion with the total manybody state. Every orbital represents a smallest possible cell in quantized phase space and has a distinct set of quantum numbers and may be occupied by several particles or be empty. In this sense, each orbital forms a separate grand canonical ensemble by itself, one so simple that its statistics can be immediately derived. Focusing on just one orbital labeled j, the total energy for a microstate of N particles in this orbital will be  $E = N\varepsilon_j$ , where  $\varepsilon_j$  is the characteristic energy level of that orbital. The grand potential for the orbital is given by <sup>11</sup>,

$$\Omega = -k_{\rm B}T \ln \Xi_{\rm gc} \quad \text{with} \quad \Xi_{\rm gc} = \sum_{\rm microstates} e^{\beta(\mu N - E)} , \qquad (4.83)$$

which is required for the microstates' probabilities to add up to 1, similarly to the procedure for canonical ensemble in (4.20).

In quantum mechanics the orbitals are understood as the eigenstates  $|\psi_m\rangle$  of a single-particle Hamiltonian,

$$\hat{h}_m = \frac{\hat{\mathbf{p}}_m^2}{2m} + V_{\text{trap}}(\hat{\mathbf{r}}_m) , \qquad (4.84)$$

with m = 1, ..., N, whose spectrum is  $\varepsilon_m = \langle \psi_m | \hat{h}_m | \psi_m \rangle$ . That is, every single particle is completely characterized by the quantum number  $m^{12}$ . A microstate  $|\Psi_k\rangle$  is now identified as an eigenstate of the total many-particle Hamiltonian,

$$\hat{H} = \sum_{m=1}^{N} \hat{h}_m \quad \text{with} \quad |\Psi_k\rangle = \prod_{m=1}^{N} |\psi_m\rangle_k .$$
(4.85)

The request that the particles do not interact makes the system separable. The density operator and the grand canonical partition function are [10],

$$\hat{\rho} = \frac{e^{-\beta(\hat{H}-\mu\hat{N})}}{\Xi_{\rm gc}} \quad \text{and} \quad \Xi_{\rm gc} = e^{-\beta\Omega} = \operatorname{Tr} e^{-\beta(\hat{H}-\mu\hat{N})} \,, \tag{4.86}$$

obviously satisfying  $\operatorname{Tr} \hat{\rho} = 1$ . For the grand canonical ensemble the basis states of the total Hamiltonian  $\hat{H}$  are all microstates composed of many particles, and the operators  $\hat{N}$  and  $\hat{\rho}$  can be expressed in the same basis.

We now migrate from the single-particle product state basis  $\{|\Psi_k\rangle\}$  to a Fock state basis assigning a given number of particles  $n_j$  to every possible energy level  $\varepsilon_j$ , where  $j = 1, \ldots, \infty$ , as illustrated in Fig. 4.8,

$$|\Psi_k\rangle \longrightarrow |n_1, n_2, \dots, n_j, \dots\rangle$$
 (4.87)

I.e. we replace the distribution of microstates by a distribution of populations  $\{n_j\}$  among the energy levels. Since the energy and particle numbers are separately conserved, the corresponding operators commute,

$$[\hat{H}, \hat{N}] = 0 , \qquad (4.88)$$

and therefore it is possible to find a complete basis of simultaneous eigenstates,

$$\hat{H}|\dots n_j\dots\rangle = E|\dots n_j\dots\rangle$$
 with  $\hat{N}|\dots n_j\dots\rangle = N|\dots n_j\dots\rangle$  (4.89)

<sup>&</sup>lt;sup>11</sup>In case of multi-species ensembles, the potentials add up like  $\mu_1 N_1 + \mu_2 N_2 + \dots$ 

<sup>&</sup>lt;sup>12</sup>In practice, a set of several quantum numbers may be required.

with,

$$E = \sum_{j=0}^{\infty} \varepsilon_j n_j$$
 and  $N = \sum_{j=0}^{\infty} n_j$ . (4.90)

This means that the number of particles is a conserved quantity and that  $\hat{H}$  and  $\hat{N}$  can be simultaneously diagonalized.

We can now evaluate the partition function (4.86),

$$\Xi_{\rm gc} = \sum_{k \in \{\rm microstates\}} \langle \Psi_k | e^{-\beta(\hat{H} - \mu \hat{N})} | \Psi_k \rangle$$

$$= \sum_{\{n_j\}} \langle \dots n_j \dots | e^{-\beta(\hat{H} - \mu \hat{N})} | \dots n_j \dots \rangle = \sum_{\{n_j\}} e^{-\beta(E - \mu N)} .$$
(4.91)

The density operator in this new basis is,

$$\hat{\rho} = \sum_{\{n_j\}} \frac{|\dots n_j \dots \rangle e^{-\beta(E-\mu N)} \langle \dots n_j \dots |}{\sum_{\{n_j\}} e^{-\beta(E-\mu N)}} .$$
(4.92)

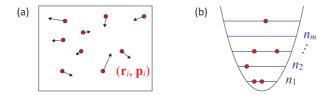


Figure 4.8: (a) Ensemble of N particles with different positions and velocities. (b) Distribution of the particles over the spectrum of allowed energies.

Using the conditions (4.90), the partition function becomes,

$$\Xi_{\rm gc} = \sum_{n_1, n_2, \dots} \langle \dots n_j \dots | e^{-\beta(\hat{H} - \mu \hat{N})} | \dots n_j \dots \rangle$$

$$= \sum_{n_1} \langle n_1 | e^{-\beta(n_1 \hat{h}_1 - n_1 \mu)} | n_1 \rangle \sum_{n_2} \langle n_2 | e^{-\beta(n_2 \hat{h}_2 - n_2 \mu)} | n_2 \rangle \times \dots \equiv \prod_{j=1}^{\infty} \Xi_j ,$$
(4.93)

where in the last step we defined a *partial* partition sum,

~

$$\Xi_j \equiv \sum_{n_j} e^{-\beta(\varepsilon_j n_j - \mu n_j)} , \qquad (4.94)$$

accounting for all possible populations of a particular energy level  $\varepsilon_j$ . Analogously, the density operator becomes,

$$\hat{\rho} = \frac{e^{-\beta(H-\mu N)}}{\Xi_{\rm gc}} = \frac{1}{\Xi_{\rm gc}} e^{-\beta\left(\sum_{\{n_j\}} (\varepsilon_j - \mu)\hat{n}_j\right)}$$

$$= \frac{1}{\Xi_{\rm gc}} e^{-\beta(\varepsilon_1 - \mu)\hat{n}_1} e^{-\beta(\varepsilon_2 - \mu)\hat{n}_2} \times \ldots = \prod_{j=1}^{\infty} \hat{\rho}_j .$$

$$(4.95)$$

#### 4.2. QUANTUM STATISTICS

Note, that breaking down the exponential of a sum of operators,  $e^{-\sum \hat{n}_j}$ , into a product of exponentials of that operators,  $\prod e^{-\hat{n}_j}$ , is only possible because the operators commute,  $[\hat{n}_k, \hat{n}_j] = 0$ , which is only the case for non-interacting particles. In the last step we defined,

$$\hat{\rho}_j \equiv \frac{e^{-\beta(\varepsilon_j - \mu)\hat{n}_j}}{\Xi_j} = |n_j\rangle \frac{e^{-\beta(\varepsilon_j - \mu)}}{\Xi_j} \langle n_j| .$$
(4.96)

The problem with this expression is, that the global wavefunction  $|\Psi\rangle$  has not yet been (anti-)symmetrized according the particles' bosonic or fermionic nature. For bosons,  $n_j$  may be any non-negative integer and each value of  $n_j$  counts as one microstate due to the indistinguishability of particles. For fermions, the Pauli exclusion principle allows only two microstates for the orbital (occupation of 0 or 1), giving a two-term series <sup>13</sup>, The partial partition sum (4.94) can thus be evaluated,

$$\Xi_{j} = \begin{cases} \sum_{n_{j}=0}^{\infty} e^{-\beta(n_{j}\varepsilon_{j}-n_{j}\mu)} = \frac{1}{1-e^{-\beta(\varepsilon_{j}-\mu)}} & \text{for bosons} \\ \sum_{n_{j}=0}^{1} e^{-\beta(n_{j}\varepsilon_{j}-n_{j}\mu)} = 1 + e^{-\beta(\varepsilon_{j}-\mu)} & \text{for fermions} \end{cases}$$
(4.97)

Hence,

$$\Xi_{\rm gc} = \prod_{j=1}^{\infty} (1 - se^{-\beta(\varepsilon_j - \mu)})^{-s} \,, \tag{4.98}$$

where s = 1 for bosons and s = -1 the lower for fermions.

The grand canonical potential per microstate becomes,

$$\Omega_j = -k_{\rm B}T \ln \Xi_j = sk_{\rm B}T \ln(1 - se^{-\beta(\varepsilon_j - \mu)}) . \qquad (4.99)$$

Considering again the entire system, the total Landau grand potential is found by adding up the  $\Omega_j$  for all orbitals,

$$\Omega = \sum_{j=1}^{\infty} \Omega_j \ . \tag{4.100}$$

In any case the value  $^{14}$ 

$$n_j = -\frac{\partial \Omega_j}{\partial \mu} = \frac{1}{e^{\beta(\varepsilon_j - \mu)} - s} \equiv w_{T,\mu}(\varepsilon_j)$$
(4.101)

 $^{13}$ Here, we introduce the statistics of indistinguishable particles *ad hoc*. The same result is obtained automatically introducing field operators satisfying bosonic or fermionic commutation rules. Indeed, we can rewrite the Hamiltonian and the number operator of any non-interacting system like [45],

$$\hat{H} = \sum_{\{n_j\}} \varepsilon_j \hat{a}_j^\dagger \hat{a}_j \quad \text{ and } \quad \hat{N} = \sum_{\{n_j\}} \hat{a}_j^\dagger \hat{a}_j \ ,$$

where  $\hat{a}_j^{\dagger}$  and  $\hat{a}_j$  are the particle creation and annihilation operators introduced in the occupation number representation.

<sup>14</sup>Note the absence of the degeneracy factor  $g_j$  in comparison to the formula (4.69), which is simply due to the fact that here we only consider a potential with non-degenerate eigenstates. The degeneracy factor  $g_j$  can, however, simply added *ad hoc*. gives the thermodynamic average number of particles on the orbital: the *Fermi-Dirac distribution* for fermions, and the *Bose-Einstein distribution* for bosons.

The problem is completely analogous to Planck's treatment of blackbody radiation, where the Bose-Einstein distribution function followed as a corollary from the Boltzmann statistics in thermal equilibrium and Planck's quantization hypothesis,  $E = N\varepsilon_j$ .

# 4.2.4.1 Grand potential and ensemble averages

Evaluating partial derivatives of the function  $\Omega(\mu, V, T)$ , looking up the relations (1.161), we find for the averages of numbers of particles, the Gibbs entropy, the average pressure, and the average energy,

$$1 = \operatorname{Tr} \hat{\rho}$$

$$N = \langle \hat{N} \rangle = \operatorname{Tr} \hat{\rho} \hat{N} = -\left(\frac{\partial \Omega}{\partial \mu}\right)_{T,V}$$

$$S = k_{\mathrm{B}} \operatorname{Tr} \hat{\rho} \ln \hat{\rho} = -\left(\frac{\partial \Omega}{\partial T}\right)_{\mu,V} . \quad (4.102)$$

$$P = -\left(\frac{\partial \Omega}{\partial V}\right)_{T,\mu}$$

$$E = \langle \hat{H} \rangle = \operatorname{Tr} \hat{\rho} \hat{H} = TS + \mu N + \Omega$$

We will derive Eq. (4.102)(iii) in Exc. 4.2.6.4.

**Example 32** (*Calculation of ensemble averages*): Thermodynamic fluctuations can be calculated via the variances in energy and particle numbers. Starting from,

$$-\beta\Omega = \ln \Xi_{\rm gc} = \ln \operatorname{Tr} e^{-\beta(H-\mu N)} \tag{4.103}$$

it is easy to show, that,

$$\begin{aligned} \frac{\partial \Xi_{\rm gc}}{\partial \mu} &= \beta \operatorname{Tr} \hat{N} e^{-\beta(\hat{H}-\mu\hat{N})} = \beta \Xi_{\rm gc} \langle \hat{N} \rangle \\ -\beta \frac{\partial \Omega}{\partial \mu} &= \frac{\operatorname{Tr} \hat{N} e^{-\beta(\hat{H}-\mu\hat{N})}}{\Xi_{\rm gc}} = \beta \langle \hat{N} \rangle \\ -\frac{\partial^2 \Omega}{\partial \mu^2} &= \frac{\Xi_{\rm gc} \frac{\partial}{\partial \mu} \operatorname{Tr} \hat{N} e^{-\beta(\hat{H}-\mu\hat{N})} - \operatorname{Tr} \hat{N} e^{-\beta(\hat{H}-\mu\hat{N})} \frac{\partial}{\partial \mu} \Xi_{\rm gc}}{\Xi_{\rm gc}^2} = \beta (\langle \hat{N}^2 \rangle - \langle \hat{N} \rangle^2) \;. \end{aligned}$$

Hence, the particle number fluctuations are,

$$\Delta \hat{N} = \langle \hat{N}^2 \rangle - \langle \hat{N} \rangle^2 = -\frac{1}{\beta} \frac{\partial^2 \Omega}{\partial \mu^2} = k_{\rm B} T \frac{\partial \langle \hat{N} \rangle}{\partial \mu} . \qquad (4.105)$$

Similarly,

$$\left(\Delta\hat{H}\right)^{2} = \left\langle\hat{H}^{2}\right\rangle - \left\langle\hat{H}\right\rangle^{2} = k_{\rm B}T^{2}\frac{\partial\langle\hat{H}\rangle}{\partial T} + k_{\rm B}T\mu\frac{\partial\langle\hat{H}\rangle}{\partial\mu} , \qquad (4.106)$$

as will be verified in Exc. 4.2.6.5.

#### 4.2. QUANTUM STATISTICS

If different species are present, it is interesting to calculate correlations in fluctuations [34]. The covariances of particle numbers and energy are then,

$$\langle N_1 N_2 \rangle - \langle N_1 \rangle \langle N_2 \rangle = k_{\rm B} T \frac{\partial \langle \hat{N}_2 \rangle}{\partial \mu_1} = k_{\rm B} T \frac{\partial \langle \hat{N}_1 \rangle}{\partial \mu_2}$$

$$\langle \hat{N}_1 \hat{H} \rangle - \langle \hat{N}_1 \rangle \langle \hat{H} \rangle = k_{\rm B} T \frac{\partial \langle \hat{H} \rangle}{\partial \mu_1} .$$

$$(4.107)$$

From the above expressions, it can be seen that the function  $\Omega$  has the *exact* differential,

$$d\Omega = -S \, dT - \langle \hat{N} \rangle d\mu - P \, dV \;. \tag{4.108}$$

Substituting the relationship  $(4.102)(\mathbf{v})$  for E into the exact differential of  $\Omega$ , an equation similar to the *first law of thermodynamics* is found, except that some quantities only appear as averages,

$$d\langle \hat{H} \rangle = T \, dS + \mu \, d\langle \hat{N} \rangle - P \, dV \,. \tag{4.109}$$

### 4.2.4.2 Meaning of chemical potential

The key behind second quantization is to remove the restriction that the number of particles is fixed. Instead, the theory is built around the idea of Fock space, where the number of particles is not fixed. This is highly advantageous when dealing with manybody systems. This same idea, when extended to finite temperatures, is what we call the grand canonical ensemble. What we want is to consider some finite temperature density matrix  $\hat{\rho} \sim e^{-\beta \hat{H}}$ , where the number of particles is not fixed, but can fluctuate [34].

However, letting it fluctuate arbitrarily would make no physical sense. Instead, the basic idea of the grand canonical ensemble is to impose that the number of particles in the system is only fixed on average. That is, we impose that,

$$\langle \hat{N} \rangle = N \ . \tag{4.110}$$

In some systems, the number of particles does indeed fluctuate. This happens, for instance, in chemical solutions: if we look at a certain region of a liquid, the number of molecules there is constantly fluctuating due to molecules moving in and out from other regions. Of course, in many other systems, the number of particles is fixed. However, even in these cases, pretending it can fluctuate may still give good answers for large N (thermodynamic limit). The reason is that, as we have seen above, the variance of  $\hat{N}$  scales as,

$$\Delta \hat{N} \propto \sqrt{N} , \qquad (4.111)$$

which is small. Hence, when N is large, the grand canonical ensemble will give accurate answers, even if the number of particles is not actually allowed to fluctuate. This is the idea behind *ensemble equivalence*: we are allowed to use an ensemble where the number of particles fluctuates, even though it actually doesn't, because in the thermodynamic limit the fluctuations are small.

Because of  $[\hat{H}, \hat{N}] = 0$  the eigenvalues of  $\hat{N}$  are good quantum numbers alongside the eigenvalues of  $\hat{H}$ . We can now arrange the common eigenvectors of E and N in such a way as to sort the eigenvalue sets (N, E) by total atom numbers, such that  $\hat{H}$  is divided in sectors with well-defined N. In other words,  $\hat{H}$  is block diagonal, and there are no terms connecting sectors with different N. The eigenvalues E are thus labeled by two indices E(N, m), where m labels the quantum states within each sector,

Suppose now that the system is in thermal equilibrium with exactly N particles, which corresponds to a *canonical* ensemble. As resumed in Tab. 1.4, the conditions for equilibrium are then obtained minimizing the Helmholtz free energy, dF = 0, and the corresponding *canonical* density operator and partition function are,

$$\hat{\rho}_{\rm cn} = \frac{e^{-\beta \hat{H}}}{\Xi_{\rm cn}(N)} \quad , \quad \Xi_{\rm cn}(N) = \sum_{m \in \text{sector}} e^{-\beta E(N,m)} \quad , \quad F = -k_{\rm B}T \, \ln \Xi_{\rm cn}(N) \; .$$

$$(4.113)$$

This is a constrained sum, since we are only summing over that sector that has exactly N particles. This constraint makes it notoriously difficult to compute the sum in practice solving a Schrödinger equation with  $\hat{H}$ .

Instead, in the grand canonical ensemble we allow the number of particles to fluctuate but only fix them on average (4.110). To accomplish this we had to introduce a new parameter  $\mu$ , called the chemical potential, so that the grand canonical equilibrium state is transformed to,

$$\rho_{\rm gc} = \frac{e^{-\beta(\hat{H}-\mu\hat{N})}}{\Xi_{\rm gc}} \quad , \qquad \Xi_{\rm gc} = \operatorname{Tr} e^{-\beta(\hat{H}-\mu\hat{N})} \quad , \quad \Omega = -k_{\rm B}T \, \ln \Xi_{\rm gc} \; . \quad (4.114)$$

Apparently, the chemical potential enters by shifting the Hamiltonian,

$$\hat{H} \to \hat{H} - \mu \hat{N}$$
 (4.115)

As resumed in Tab. 1.4, in grand canonical ensembles the conditions for equilibrium are obtained minimizing the Landau energy,  $d\Omega = d(F - \mu N) = 0$ . To obtain the energy spectrum in the case of fluctuating particle numbers, we need to solve a manybody Schrödinger equation (such as the Gross-Pitaevski equation) with the Hamiltonian substituted by  $\hat{\Omega} = \hat{H} - \mu \hat{N}$  [15].

The logic behind  $\mu$  is twofold. When the number of particles is allowed to fluctuate, the value of  $\mu$  is fixed externally (like the temperature). As a consequence the number of particles  $\langle \hat{N} \rangle = N(\mu, T)$  is interpreted as a function of  $\mu$  and T. Conversely, if the

number of particles N is fixed, then  $\mu = \mu(N, T)$  is to be interpreted as a function of N and T, which is to be determined as the solution of the implicit equation,

$$\langle \hat{N} \rangle = \frac{\operatorname{Tr} \hat{N} e^{-\beta(\hat{H} - \mu \hat{N})}}{\operatorname{Tr} e^{-\beta(\hat{H} - \mu \hat{N})}} = N .$$
(4.116)

Relevant cases in which the number of particles is not conserved are:

- Chemical reactions can convert one type of molecule to another; if reactions occur then the  $N_i$  must be defined such that they do not change during the chemical reaction.
- In high energy particle physics, ordinary particles can be spawned out of pure energy, if a corresponding antiparticle is created. Then, neither the number of particles nor antiparticles are conserved, only their difference.
- In a system composed of multiple compartments that share energy but do not share particles it is possible to set the chemical potentials separately for each compartment, for example, when a capacitor composed of two isolated conductors is charged by applying a difference in electron chemical potential.
- In some slow quasi-equilibrium situations it is possible to have distinct populations of the same kind of particle in the same location, which are each equilibrated internally but not with each other.
- The grand canonical ensemble is particularly useful for developing the *thermo-dynamics of large ideal trapped quantum gases*. While the phenomenon of BEC can be derived in any ensemble (in Sec. 4.2.2 we derived the bosonic partition function from the detailed balanced assumption using combinatorial arguments), when the dynamics of a condensate is the subject under study, it is often useful to consider it as a separate system being in thermal and chemical equilibrium with a reservoir. The role of a reservoir is played by the thermal cloud, which always coexists with the condensate and which exchanges particles and energy with it.

In order for a particle number to have an associated chemical potential, it must be conserved during the internal dynamics of the system, and only able to change when the system exchanges particles with an external reservoir. If the particles can be created out of energy during the dynamics of the system, then an associated  $\mu N$ term must not appear in the probability expression for the grand canonical ensemble, i.e. we require  $\mu = 0$  for that kind of particle. Such is the case for *photons in a black cavity*, which can be annihilated or created due to absorption and emission on the cavity walls (see Exc. 4.2.6.6)<sup>15</sup>.

<sup>&</sup>lt;sup>15</sup>Note that photons in a highly reflective cavity can be conserved and caused to have a non-zero chemical potential  $\mu$ .

#### 4.2.4.3 Comparison of canonical and grand canonical ensembles

The *canonical ensemble* is used to represent the possible microstates of a mechanical system in thermal equilibrium with a heat bath at a fixed temperature. The system can exchange energy with the heat bath, so that the states of the system will differ in total energy. The principal thermodynamic variable of the canonical ensemble, determining the probability distribution of states, is the absolute temperature T. The ensemble typically also depends on mechanical variables, such as the number of particles N in the system and the system's volume V, each of which influence the nature of the system's internal states.

The canonical ensemble assigns a probability  $\mathfrak{P}_{cn}(E)$  to each distinct microstate given by the following exponential,

$$\mathfrak{P}_{\rm cn}(E) = e^{\beta(F-E)} = \frac{1}{\Xi_{\rm cn}} e^{-E/(k_{\rm B}T)} \quad \text{with} \quad \Xi_{\rm cn} = e^{-F/(k_{\rm B}T)} \,, \qquad (4.117)$$

where E is the total energy of the microstate and  $\Xi_{cn}$  the canonical partition function.

In quantum mechanics the density operator and partition function are,

$$\hat{\rho}_{cn} = e^{\beta(F-\hat{H})} = \frac{e^{-\beta\hat{H}}}{\Xi_{cn}} = \frac{1}{\Xi_{cn}} \sum_{k} |\psi_k\rangle e^{\beta(F-E_k)} \langle\psi_k| 
\Xi_{cn} = \operatorname{Tr} e^{-\beta\hat{H}} = e^{-\beta F} = \sum_{k} e^{-\beta E_k}$$
(4.118)

The Helmholtz free energy F is constant for the ensemble. However, the probabilities and F will vary if different N, V, T are selected. The free energy F serves two roles: first, it provides a normalization factor for the probability distribution (the probabilities, over the complete set of microstates, must add up to one); second, many important ensemble averages can be directly calculated from the function F(N, V, T).

The canonical ensemble is the ensemble that describes the possible states of a system that is in thermal equilibrium with a heat bath. It applies to systems of any size; while it is necessary to assume that the heat bath is very large (i.e. take a macroscopic limit), the system itself may be small or large.

The condition that the system is mechanically isolated is necessary in order to ensure it does not exchange energy with any external object besides the heat bath. In general, it is desirable to apply the canonical ensemble to systems that are in direct contact with the heat bath, since it is that contact that ensures the equilibrium. In practical situations, the use of the canonical ensemble is usually justified either (1) by assuming that the contact is mechanically weak, or (2) by incorporating a suitable part of the heat bath connection into the system under analysis, so that the connection's mechanical influence on the system is modeled within the system.

When the total energy is fixed but the internal state of the system is otherwise unknown, the appropriate description is not the canonical ensemble but the microcanonical ensemble. For systems where the particle number is variable (due to contact with a particle reservoir), the correct description is the grand canonical ensemble.

The *grand canonical ensemble* is used to represent the possible microstates of a system of particles that are in thermal and chemical equilibrium with a reservoir.

#### 4.2. QUANTUM STATISTICS

The system is said to be open in the sense that the system can exchange energy and particles with a reservoir, so that various possible states of the system can differ in both their total energy and total number of particles. The system's volume, shape, and other external coordinates are kept the same in all possible states of the system.

The thermodynamic variables of the grand canonical ensemble are chemical potential  $\mu$  and absolute temperature T. The ensemble is also dependent on mechanical variables such as volume V which influence the nature of the system's internal states. As each of these is assumed to be constant in the grand canonical ensemble, it is sometimes called the  $\mu VT$  ensemble.

The grand canonical ensemble assigns a probability  $\mathfrak{P}_{gc}(E)$  to each distinct microstate given by the following exponential <sup>16</sup>,

$$\mathfrak{P}_{\rm gc} = e^{\beta(\Omega + \mu N - E)} = \frac{1}{\Xi_{\rm gc}} e^{\beta(\mu N - E)} \quad \text{with} \quad \Xi_{\rm gc} = e^{-\beta\Omega} \,, \tag{4.119}$$

where N is the number of particles in the microstate and E is the total energy of the microstate.

The quantum mechanics the density operator and partition function are,

$$\hat{\rho}_{gc} = e^{\beta(\Omega + \mu \hat{N} - \hat{H})} = \frac{e^{-\beta(\hat{H} - \mu \hat{N})}}{\Xi_{gc}} = \frac{1}{\Xi_{gc}} \sum_{k} |\psi_{k}\rangle e^{\beta(\Omega + \mu n_{k} - E_{k})} \langle\psi_{k}| 
\Xi_{gc} = \operatorname{Tr} e^{-\beta(\hat{H} - \mu \hat{N})} = e^{-\beta\Omega} = \sum_{k} e^{\beta(\mu n_{k} - E_{k})} \qquad (4.120)$$

The grand potential  $\Omega$  is constant for the ensemble. However, the probabilities and  $\Omega$  will vary if different  $\mu$ , V, T are selected. The grand potential  $\Omega$  serves two roles: to provide a normalization factor for the probability distribution (the probabilities, over the complete set of microstates, must add up to one); second, many important ensemble averages can be directly calculated from the function  $\Omega(\mu, V, T)$ .

The grand canonical ensemble is the ensemble that describes the possible states of an isolated system that is in thermal and chemical equilibrium with a reservoir. The grand canonical ensemble applies to systems of any size, small or large; it is only necessary to assume that the reservoir with which it is in contact is much larger (i.e. to take the macroscopic limit).

The condition that the system is isolated is necessary in order to ensure it has welldefined thermodynamic quantities and evolution. In practice, however, it is desirable to apply the grand canonical ensemble to describe systems that are in direct contact with the reservoir, since it is that contact that ensures the equilibrium. The use of the grand canonical ensemble in these cases is usually justified either (1) by assuming that the contact is weak, or (2) by incorporating a part of the reservoir connection into the system under analysis, so that the connection's influence on the region of interest is correctly modeled. Alternatively, theoretical approaches can be used to model the influence of the connection, yielding an open statistical ensemble.

Another case in which the grand canonical ensemble appears is when considering a system that is large and thermodynamic (a system that is 'in equilibrium with

<sup>&</sup>lt;sup>16</sup>In the case where more than one kind of particle is allowed to vary in number, the probability expression generalizes to  $\mathfrak{P}_{gc} = e^{\beta(\Omega + \mu_1 N_1 + \mu_2 N_2 + \dots - E)}$ , where  $\mu_j$  is the chemical potential for the *j*-th kind of particles,  $N_j$  the number of that kind of particle in the microstate.

itself'). Even if the exact conditions of the system do not actually allow for variations in energy or particle number, the grand canonical ensemble can be used to simplify calculations of some thermodynamic properties. The reason for this is that various thermodynamic ensembles (microcanonical, canonical) become equivalent in some aspects to the grand canonical ensemble, once the system is very large. Of course, for small systems, the different ensembles are no longer equivalent even in the mean. As a result, the grand canonical ensemble can be highly inaccurate when applied to small systems of fixed particle number, such as atomic nuclei <sup>17</sup>.

Grand ensembles are apt for use when describing systems such as electrons in a conductor or photons in a cavity, where the shape is fixed but the energy and number of particles can easily fluctuate due to contact with a reservoir (e.g. an electrical ground or a dark surface, in these cases). The grand canonical ensemble provides a natural setting for an exact derivation of the Fermi-Dirac statistics or Bose-Einstein statistics for a system of non-interacting quantum particles.

# 4.2.5 Thermodynamic limit and Riemann's zeta function

The partition functions (4.59) resp. (4.64) for microcanonical and (4.98) for grand canonical ensembles are evaluated over discrete distributions of microstates. Also, in Sec. 4.2.3 we argued that, in view of the huge number of microstates, it is desirable to introduce continuous distribution functions,

$$\sum_{\mathbf{r},\mathbf{p}} \dots \longrightarrow h^{-3} \int d^3 r d^3 p \dots \longrightarrow h^{-3} \int d\varepsilon \eta(\varepsilon) \dots , \qquad (4.121)$$

which, for confined ensembles, can even be simplified using the concept of density-ofstates  $\eta(\varepsilon)$ . As long as we are deep in the thermodynamic limit,  $N \to \infty$ , we expect to obtain reliable results. Let us now do this exercise for an ideal quantum gas confined in a *box potential* of volume V, whose density-of-states is given by (4.74).

We begin with the request that the chemical potential satisfies the normalization condition,

$$N = \int w_{T,\mu}(\varepsilon)\eta(\varepsilon)d\varepsilon = \frac{V\sqrt{2m}}{(2\pi)^2\hbar^3} \int_0^\infty \frac{\sqrt{\varepsilon}d\varepsilon}{e^{\beta(\varepsilon-\mu)}\mp 1} .$$
(4.122)

Introducing the thermal de Broglie wavelength,

$$\lambda_{\rm th} \equiv \sqrt{\frac{2\pi\hbar^2}{mk_{\rm B}T}} , \qquad (4.123)$$

and defining the *fugacity*,

$$\boxed{Z \equiv e^{\beta \mu}}, \qquad (4.124)$$

and we may also write,

$$N = \frac{V}{\lambda_{\rm th}^3} \int_0^\infty \frac{\sqrt{x} dx}{Z^{-1} e^x \mp 1} .$$
 (4.125)

 $<sup>^{17}</sup>$ Note that even in the thermodynamic limit, in the presence of long range interactions, the ensembles may not be equivalent.

#### 4.2. QUANTUM STATISTICS

At this point, to simplify the notation, we introduce the *Bose function* and its integral representation,

$$g_{\xi}^{+}(Z) = \sum_{t=1}^{\infty} \frac{Z^{t}}{t^{\xi}} = \frac{1}{\Gamma(\xi)} \int_{0}^{\infty} \frac{x^{\xi-1} dx}{Z^{-1} e^{x} - 1} \equiv g_{\xi}(Z) , \qquad (4.126)$$

where  $\Gamma(\eta)$  denotes the Gamma function. Analogically, we can define the *Fermi* function via <sup>18</sup>,

$$g_{\xi}^{-}(Z) = \sum_{t=1}^{\infty} -\frac{(-Z)^{t}}{t^{\xi}} = \frac{1}{\Gamma(\xi)} \int_{0}^{\infty} \frac{x^{\xi-1} dx}{Z^{-1} e^{x} + 1} \equiv f_{\xi}(Z) .$$
(4.127)

For classical particles,

$$g_{\xi}^{0}(Z) = \frac{1}{\Gamma(\xi)} \int_{0}^{\infty} \frac{x^{\xi-1} dx}{Z^{-1} e^{x} + 0} = Z , \qquad (4.128)$$

because the integral just defined the Gamma function. That is, interestingly the classical function corresponding to the Bose or Fermi function is an *identity for all orders* of  $\xi$ . A particular value is the *Riemann zeta-function* defined as,

$$\zeta(\xi) = g_{\xi}^{+}(1) . \tag{4.129}$$

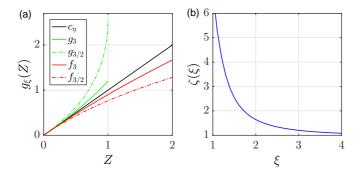


Figure 4.9: (code) (a) Bose and Fermi functions for box potentials  $(g_{3/2} \text{ and } f_{3/2})$  and for harmonic potentials  $(g_3 \text{ and } f_3)$ . Note that the Bose function is only defined between  $Z \in [0, 1]$ . Also shown is the Boltzmann limit (4.128). (b) Riemann function.

Note that for  $Z^{-1}e^x \gg 0$  all denominators in the expressions (4.126) or (4.128) converge to the classical limit, which is to say, that for highly excited atoms,  $\varepsilon - \mu \gg k_{\rm B}T$ , all quantum statistical effects disappear.

With all these definitions we can now rewrite the expression (4.125),

$$N = \frac{V}{\lambda_{\rm th}^3} g_{3/2}^{(s)}(Z) \, , \qquad (4.130)$$

<sup>&</sup>lt;sup>18</sup>When the context is clear, we will use the shorter notations  $g_{\xi}$  and  $f_{\xi}$  for Bose and Fermi functions, respectively.

where s = + for bosons, s = - for fermions, and s = 0 for boltzons. Apparently, we can identify the Bose/Fermi function as the thermal phase space density of an ideal gas,

$$\rho_{\rm th} \equiv \frac{N}{V} \lambda_{\rm th}^3 = g_{3/2}^{(s)}(Z) \ . \tag{4.131}$$

In a similar way we could now derive analytic expressions for all other thermodynamic potentials. We will, however, see in the next Sec. 4.3, that for ideal bosonic gases the result (4.130) must be corrected. The reason is rooted in a momentous quality of the Bose function, which is that it diverges for Z > 1, which limits the chemical potential to negative values.

# 4.2.6 Exercises

# 4.2.6.1 Ex: Quantum statistics

n particles are distributed over g>n different cells with the same probability. Calculate the probabilities

a. that there is exactly one particle in each one of the first n cells;

b. that there is no cell with more than one particle.

Use the three different assumptions that:

i. the particles are boltzons, i.e. they are identifiable and arbitrarily many particles can be assigned to each cell;

ii. the particles are bosons, i.e. they are NOT identifiable and arbitrarily many particles can be assigned to each cell;

iii. the particles are fermions, i.e. they are NOT identifiable and only a single particle may be assigned to each cell.

# 4.2.6.2 Ex: Density-of-states for non-harmonic potentials

Calculate the density-of-states for non-harmonic potentials,  $\hat{H} = \frac{\hbar^2 k^2}{2m} + \left|\frac{x}{2\bar{x}}\right|^p + \left|\frac{y}{2\bar{y}}\right|^l + \left|\frac{z}{2\bar{z}}\right|^q$  using Ref. [1]. Apply the result to a quadrupolar potential.

# 4.2.6.3 Ex: Electron gas model

A simple model for the behavior of electrons in a metal is the *Fermi gas model*. In this model the electrons move in a square well potential, a mean-field approach accounts globally for the periodic lattice of ions and the influence of all other electrons. The density-of-states and the electron density are the same as for blackbody radiation,

$$\begin{split} \rho(\varepsilon)d\varepsilon &= \frac{V(2m^3)^{1/2}}{\pi^2\hbar^3}\sqrt{\varepsilon}d\varepsilon \ ,\\ n(\varepsilon)\rho(\varepsilon)d\varepsilon &= \frac{1}{e^{(\varepsilon-\varepsilon_{\rm F})/k_{\rm B}T}+1}\rho(\varepsilon)d\varepsilon \ . \end{split}$$

Calculate the maximum energy at T = 0.

# 4.2.6.4 Ex: Entropy in the grand canonical ensemble

Derive the relationship  $S = k_{\rm B} {\rm Tr} \,\hat{\rho} \ln \hat{\rho}$ .

# 4.2.6.5 Ex: Energy fluctuation in grand canonical ensembles

Derive the expression (4.106).

# 4.2.6.6 Ex: Black-body radiation

Derive the thermodynamics of the phenomenon of *black-body radiation*.

a. Which is the appropriate thermodynamic ensemble, and why?

b. For a single mode of a cavity, calculate the partition function, the density operator, the total energy, and the Helmholtz free energy.

c. Generalize the results for an arbitrary black-body.

d. Introducing the density-of-states, calculate the energy density in the cavity as a function of temperature.

# 4.3 Condensation of an ideal Bose gas

The clearest manifestation of quantum statistical effects is probably the phenomenon of Bose-Einstein condensation (BEC) predicted by Bose and Einstein in 1926 [4]. With the achievement of BEC in a dilute gas of atomic rubidium in 1995, Cornell *et al.* [8] confirmed the theory. Quantum degeneracy in Fermi gases was also observed a bit later [13, 40]. In this and the subsequent section, we will present a quantum statistical theory of *ideal* quantum gases for the cases of bosons, respectively, fermions. Clearly, the theory is unable to grasp many phenomena observed in BECs and linked to interatomic interactions, such as superfluidity. These will be discussed elsewhere <sup>19</sup>.

# 4.3.1 Condensation of a gas confined in a box potential

At very low temperatures approaching T = 0, according to the Bose-Einstein distribution (4.101), we expect the atoms to pile up in the lowest energy state  $\varepsilon_{j=0} = 0$  of the trap,

$$n_0 \xrightarrow{\varepsilon_0 \to 0} w_{T,\mu}(0) = \frac{1}{e^{-\beta\mu} - 1} = \frac{1}{1/Z - 1} = N$$
, (4.132)

where we used the definition of the fugacity (4.124). In the thermodynamic limit,

$$Z = \frac{1}{1+1/N} \xrightarrow{N \to \infty} 1 , \qquad (4.133)$$

we find that the fugacity approaches unity. Thus, Z = 1 is the condition for a macroscopic ground state population.

Let us now calculate the ground state population at finite temperatures. For a free gas with energy spectrum,  $\varepsilon = p^2/2m$ , we derived the density-of-states  $\eta(\varepsilon)$ in (4.74)<sup>20</sup>. Using the occupation number  $w_{T,\mu}(\varepsilon)$  for the Bose-Einstein distribution (4.101) in the thermodynamic limit, we express the total number of atoms as we

<sup>&</sup>lt;sup>19</sup>See script on Quantum Mechanics applied to Atomic and Molecular Physics, Quantum and Atom Optics (2025).

 $<sup>^{20}</sup>$ We must, however, keep in mind that the state density approach is an approximation not valid for experiments with a limited number of atoms.

already did in Eq. (4.130),

$$N = \int_0^\infty w_{T,\mu}(\varepsilon)\eta(\varepsilon)d\varepsilon = \frac{V}{\lambda_{\rm th}^3}g_{3/2}(Z) \ . \tag{4.134}$$

The problem with the expression (4.134) now is, that the thermal de Broglie wavelength diverges for  $T \to 0$ , while the phase space density  $g_{3/2}(Z)$  is bounded between  $g_{3/2}(0) = 0$  and  $g_{3/2}(1) \approx 2.612$ , which we realize after a quick inspection of Fig. 4.9(a). Hence, according to this formula, even taking the largest possible value of the fugacity,  $Z \xrightarrow{T \to 0} 1$ , the number of atoms in the lowest energy state tends to 0,

$$N = \frac{V}{\lambda_{\rm th}^3} g_{3/2}(Z) < \left(\frac{mk_{\rm B}T}{2\pi\hbar^2}\right)^{3/2} V g_{3/2}(1) \xrightarrow{T \to 0} 0 .$$
(4.135)

This is obviously in contrast to the expectation of a large ground state population for  $T \rightarrow 0$ .

The reason is, that in the process of converting the sum to an integral (4.121), the density-of-states disappears as we approach the ground state, thus removing the ground state from the spectrum of energies that can be occupied. Einstein's idea to resolve the problem, was to explicitly maintain a discrete term accounting for the ground state population  $N_c$  and to add it to the expression (4.134),

$$N = N_{\rm c} + \frac{V}{\lambda_{\rm th}^3} g_{3/2}(Z) \ . \tag{4.136}$$

#### 4.3.1.1 Critical temperature and condensed fraction

We can use Eq. (4.136) to calculate the critical temperature  $T_c$  for Bose-Einstein condensation. Above the phase transition,  $T > T_c$ , the population is distributed over all states, each individual state being weakly populated; in particular, practically no atoms are condensed,  $N_c = 0$ . The critical temperature  $T_c$  is the lowest temperature where there are still no condensed atoms.

Below the critical temperature,  $T < T_c$ , the chemical potential is fixed by  $\mu = 0$ , and the fugacity reaches its maximum value, Z = 1. Above and at the critical temperature all atoms occupy excited states. Being a fixed parameter the total number of atoms N does not depend on temperature,

$$N = \frac{V}{\lambda_{\rm th}^3} g_{3/2}(Z) = \frac{V}{\lambda_{\rm c}^3} g_{3/2}(1) \quad \text{for } T \ge T_{\rm c} , \qquad (4.137)$$

with  $g_{3/2}(1) = 2.612$ . The first part of Eq. (4.137) holds for  $T \ge T_c$  and provides a mean of determining Z from temperature and total atom number. The second part of Eq. (4.137) holds at  $T = T_c$ . Resolving it by  $T_c$  we obtain,

$$k_{\rm B}T_{\rm c} = \frac{2\pi\hbar^2}{m} \left(\frac{N}{Vg_{3/2}(1)}\right)^{2/3} . \tag{4.138}$$

Below the critical temperature we need to add an additional term  $N_c$ . Resolving the full expression (4.136) by the fraction  $N_c/N$  of atoms condensed in the ground state

and substituting N from (4.137), we obtain,

$$\frac{N_{\rm c}}{N} = 1 - \frac{V}{N\lambda_{\rm th}^3} g_{3/2}(Z) = 1 - \frac{\lambda_{\rm c}^3}{\lambda_{\rm th}^3} \frac{g_{3/2}(Z)}{g_{3/2}(1)} = \begin{cases} 1 - \frac{\lambda_{\rm c}^2}{\lambda_{\rm th}^3} & \text{for } T \le T_{\rm c} \\ 0 & \text{for } T \ge T_{\rm c} \end{cases}$$
(4.139)

In summary we have,

$$\frac{N_{\rm c}}{N} = 1 - \left(\frac{\min(T, T_{\rm c}^{(3/2)})}{T_{\rm c}^{(3/2)}}\right)^{3/2} \quad \text{with} \quad k_{\rm B} T_{\rm c}^{(3/2)} = \frac{2\pi\hbar^2}{m} \left(\frac{N}{Vg_{3/2}(1)}\right)^{2/3} \left|. (4.140)\right|^{1/3}$$

The superscript (3/2) denotes the box potential shape of the trapping potential <sup>21</sup>. The abrupt occurrence of a finite occupation in a single quantum state at temperature below  $T_c^{(3/2)}$  indicates a spontaneous change in the system and a thermodynamic phase transition. Solve Exc. 4.3.4.1.

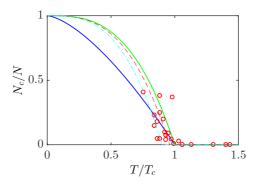


Figure 4.10: (code) Condensed fraction for an ideal Bose gas as a function of reduced temperature for a (blue) in a box potential and (green) in a harmonic trap. Red circles denote experimentally measured data points [25]. The red dashed line is a fit to the data. The cyan dash-dotted line is a theoretical curve taking into account finite size effects and interatomic interactions.

#### 4.3.1.2 Thermodynamic potentials in a grand canonical ensemble

In order to calculate the density-of-states, state equation, mean values in the grand canonical ensemble, we start from the definitions of the partition sum  $\Xi_{\rm gc}$  in Eq. (4.98) using the upper signs for bosons, the grand canonical potential  $\Omega$ , the fugacity Z, the density operator  $\hat{\rho}$ , and the trace,

$$\Xi_{\rm gc} \equiv \prod_{j=1}^{\infty} (1 \mp Z e^{-\beta \varepsilon_j})^{\mp 1} \quad \text{and} \quad \Omega \equiv -k_{\rm B} T \ln \Xi_{\rm gc} \quad \text{and} \quad Z \equiv e^{\beta \mu}$$

and 
$$\hat{\rho} \equiv \frac{e^{-\beta(H_N - \mu N)}}{\Xi_{\rm gc}}$$
 and  $\operatorname{Tr} \ldots \equiv \sum_j \langle \psi_j | \ldots | \psi_j \rangle$ . (4.141)

 $<sup>^{21}</sup>$ See Exc. 4.3.4.3 for an explanation of the notation.

The parameters  $\mu$ , V, T are held fixed. As we have seen, for large systems in the thermodynamic limit, the sum can be replaced by an integral, which, in turn, may be expressed by the Riemann zeta-function (see Secs. 4.2.5 and 5.1.2). The thermodynamic potentials and their expressions are summarized in the following table <sup>22</sup>.

Table 4.1: Thermodynamic potentials for an ideal Bose gas (upper signs) or Fermi gas (lower signs) trapped in a box potential.

		$\operatorname{Tr} \hat{\rho}$	$\ln\Xi_{\rm gc}$	$\sum_{j=1}^{\infty}$	$\lim_{N \to \infty}$
Ω			$-\frac{1}{\beta}\ln\Xi_{\rm gc}$	$\sum_{j} \frac{\ln(1 \mp Z e^{-\beta \varepsilon_j})}{\pm \beta}$	
$\mu$				$\frac{1}{\beta} \ln Z$	
1		$\operatorname{Tr} \hat{\rho}$			
$n_j$	$-\left(\frac{\partial\Omega_j}{\partial\mu}\right)_{T,V}$	$w_{T,\mu}$	$-\frac{1}{\beta}\frac{\partial}{\partial \varepsilon_j}\ln\Xi_{\rm gc}$	$\frac{1}{e^{\beta \varepsilon_j}/Z \mp 1}$	
	$-\left(\frac{\partial\Omega}{\partial\mu} ight)_{T,V}$	${ m Tr}\hat{N}\hat{ ho}$	$Z \frac{\partial}{\partial Z} \ln \Xi_{\rm gc}$		$rac{V}{\lambda_{ m th}^3}g_{3/2}^\pm + \left\{rac{1}{1/Z-1} ight\}$
$S/k_{\rm B}$	$-\left(\frac{\partial\Omega}{k_{\rm B}\partial T}\right)_{\mu,V}$	$\operatorname{Tr} \hat{\rho} \ln \hat{\rho}$	$\ln\Xi_{\rm gc}$	$\pm \sum_{j} \ln \frac{n_j e^{\beta \varepsilon_j}}{Z}$	$rac{5V}{2\lambda_{ m th}^3}g_{5/2}^\pm$
P	$-\left(\frac{\partial\Omega}{\partial V} ight)_{T,\mu}$		$\frac{1}{\beta V} \ln \Xi_{\rm gc}$		$rac{1}{eta\lambda_{ ext{th}}^3}g_{5/2}^\pm$
E	$TS+\mu N+\Omega$	$\operatorname{Tr} \hat{H} \hat{\rho}$	$-\frac{\partial}{\partial\beta}\ln\Xi_{\rm gc}$	$\sum_j n_j arepsilon_j$	$\frac{3k_{\rm B}TV}{2\lambda_{\rm th}^3}g_{5/2}^{\pm} \simeq \frac{3PV}{2}$
$C_V$	$\left(\frac{\partial E}{\partial T}\right)_{N,V}$				$rac{15V}{4\lambda_{ m th}^3}g_{5/2}^\pm$

With the particle number N we calibrate the chemical potential  $\mu$  at a given temperature T via,

$$N = \frac{V}{\lambda_{\rm th}^3} g_{3/2}(Z) \Longrightarrow Z = g_{3/2}^{-1} \left( \lambda_{\rm th}^3 N / V \right) , \qquad (4.142)$$

and knowing Z we can determine all thermodynamic potentials of the table 4.1. The internal energy with fixed volume is proportional to the pressure. Note that  $\lim_{N\to\infty} S = 0$  and  $\lim_{N\to\infty} C_V = 0$ . Do the Exc. 4.3.4.2.

The Bose-Einstein phase transition occurs at some critical temperature  $T_c$ . At high temperature  $T > T_c$  the ground state population vanishes. At low temperature  $T < T_c$ , we have to substitute in the above equations Z by 1. Since  $g_{3/2}$  is limited for Z = 0, ..., 1 the population balance must be equilibrated by an additional term describing the ground state population:

$$\frac{N}{V}\lambda_{\rm th}^{3} = \begin{cases} g_{3/2}^{+}(1) + \lambda_{\rm th}^{3}\frac{N_{\rm c}}{V} & \text{for} \quad T \leq T_{\rm c} \\ g_{3/2}^{+}(Z) & \text{for} \quad T \geq T_{\rm c} \end{cases}$$

$$\frac{P}{k_{\rm B}T}\lambda_{\rm th}^{3} = \begin{cases} g_{5/2}^{+}(1) & \text{for} \quad T \leq T_{\rm c} \\ g_{5/2}^{+}(Z) & \text{for} \quad T \geq T_{\rm c} \end{cases}$$
(4.143)

 $<sup>^{22}</sup>$ The red terms in {} brackets only hold for bosons, because the integrals diverge otherwise.

In the thermal Bose-gas phase,  $T \ge T_c$ , we get from (4.143) the state equation,

$$\left| \frac{PV}{Nk_{\rm B}T} = \frac{g_{5/2}^+(Z)}{g_{3/2}^+(Z)} \xrightarrow{T \to \infty} 1 \right|.$$
(4.144)

In the classical limit, obtained by noticing  $g_{\xi}^0(Z) = Z$ , follows the well-known classical ideal gas equation. In the Bose-condensate phase,  $T \leq T_c$ , using the definition of the critical temperature, we recover from (4.143) the equation of state (4.140).

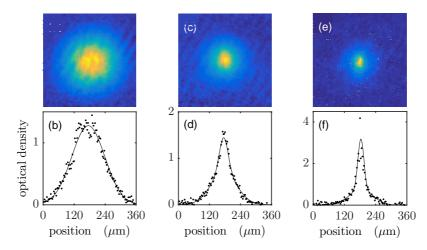


Figure 4.11: Ultracold <sup>87</sup>Rb gas at various temperatures (a,b)  $T > T_c$ , (c,d)  $T \simeq T_c$ , and (e,f)  $T < T_c$  measured in experiment [25]. The figures (a,c,e) are two-dimensional false color images of the momentum distribution. The figures (b,d,f) are cuts through the images.

# 4.3.2 Condensation of a harmonically confined gas

The critical temperature  $T_c$  can be significantly altered, when the atoms are confined to a spatially inhomogeneous potential. The critical temperature depends on the general shape and the tightness of the potential. Let us consider N particles of an ideal Bose gas distributed over several quantum states of an arbitrary potential. The occupation number  $w_{T,\mu}(\varepsilon)$  of particles at an energy level  $\varepsilon$  is still given by (4.101), the ground state energy is defined as zero. In the thermodynamic limit, the relation between the chemical potential and the total number of particles is still given by Eq. (4.142), with an adequate density-of-states  $\eta(\varepsilon)$ . The state density for an arbitrary confinement potential  $U(\mathbf{r})$  can be found by generalizing the calculation of the free gas case. The phase space volume between the energy surfaces  $\varepsilon$  and  $\varepsilon + d\varepsilon$ is proportional to the number of states in this energy range. However, the external potential limits the space available for the gas. For a harmonic potential (4.76) with the mean secular frequency  $\bar{\omega}$  the density-of-states  $\eta(\varepsilon)$  has already been calculated in Eq. (4.80). With this, we can analogically to (4.142) and (4.140), calculate,

$$N = N_{\rm c} + \int_0^\infty w_{T,\mu}(\varepsilon)\eta(\varepsilon)d\varepsilon \qquad (4.145)$$
$$= N_{\rm c} + \frac{1}{2(\hbar\bar{\omega})^3} \int_0^\infty \frac{\varepsilon^2 d\varepsilon}{e^{\beta(\varepsilon-\mu)} - 1} = N_{\rm c} + \left(\frac{k_{\rm B}T}{\hbar\bar{\omega}}\right)^3 g_3(Z) \ .$$

In the same way as for a potential well we find for a harmonic potential,

$$N_{\rm th} = \left(\frac{k_{\rm B}T}{\hbar\bar{\omega}}\right)^3 g_3(1) = N \left(\frac{T}{T_{\rm c}^{(3)}}\right)^3 , \qquad (4.146)$$

with  $g_3(1) = 1.202$ . Since  $N_c + N_{th} = N$ , the number of particles in the ground state is,

$$\frac{N_{\rm c}}{N} = 1 - \left(\frac{\min(T, T_{\rm c}^{(3)})}{T_{\rm c}^{(3)}}\right)^3 \quad \text{with} \quad k_{\rm B} T_{\rm c}^{(3)} = \hbar \bar{\omega} \left(\frac{N}{g_3(1)}\right)^{1/3}$$
(4.147)

The superscript (3) indicates the harmonic shape of the trap.

Fig. 4.10 traces the condensed fraction  $N_c/N$  measured as a function of the reduced temperature  $T/T_c^{(3)}$ . Experiments [25, 17] confirm Bose's ideal gas theory in the thermodynamic limit. A particularity of inhomogeneous trapping potentials is, that the condensed and the normal phase separate in position and in momentum space, simply because the condensed atoms occupy only the ground state, whose spatial extend is small and where the atoms have low velocity, while thermal atoms are distributed over all energy levels. Fig. 4.11 shows a measurement of velocity distributions of a cloud of atoms close to the critical temperature.

We note that smaller trapping volumes (or tighter potentials) increase the critical temperature  $T_c$ , thus allowing for quantum degeneracy at higher temperatures, which can be advantageous in experimentation. Also, at a given temperature, a strongly confining potential reduces the total minimum number of atoms required to reach condensation.

# 4.3.2.1 Energy and heat capacity

When the number of atoms is limited,  $N < \infty$ , we expect a slightly reduced critical temperature [22]. In addition, the repulsive interatomic interaction reduces the critical temperature [1]. As the effects are small, they are difficult to observe in experiments. However, measurements of other thermodynamic quantities such as energy and heat capacity [13, 17] showed significant deviations from the ideal gas behavior due to interaction effects.

The *heat capacity* quantifies the system's ability to secure its energy. In conventional systems, the heat capacity is typically either specified at constant volume or at constant pressure. With this specification heat capacities are extensive state variables. When crossing a phase transition, the temperature-dependent heat capacity measures the degree of change in the system above and below the critical temperature and provides valuable information about the general type of phase transition.

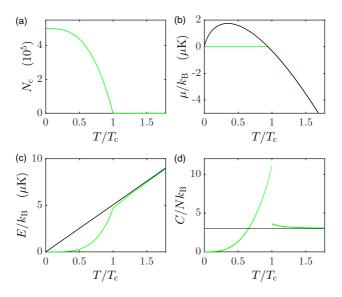


Figure 4.12: (code) Calculation of thermodynamic potentials as a function of temperature for a Bose gas (green lines) and a classical Boltzmann gas (black lines) of 500000 <sup>88</sup>Sr atoms trapped in a harmonic potential with secular frequency  $\omega_{\rm ho}/2\pi = 416$  Hz. (a) Chemical potential, (b) energy, (c) heat capacity per particle, and (d) total heat capacity. The critical temperature is  $T_{\rm c} = 1.7 \,\mu$ K.

Using (4.82) and (4.126), the total energy per particle is given by,

$$\frac{E}{N} = \frac{\int \varepsilon w_{T,\mu}(\mathbf{r}, \mathbf{p}) d^3 r d^3 p}{\int w_{T,\mu}(\mathbf{r}, \mathbf{p}) d^3 r d^3 p} = \frac{\int \varepsilon \eta(\varepsilon) (e^{\beta(\varepsilon-\mu)} - 1)^{-1} d\varepsilon}{\int \eta(\varepsilon) (e^{\beta(\varepsilon-\mu)} - 1)^{-1} d\varepsilon} = 3k_{\rm B} T \frac{g_4(Z)}{g_3(Z)} .$$
(4.148)

For a confined gas, volume and temperature are interdependent, and the concept of pressure is somewhat vague. In this case, we can not refer to the heat capacity at constant volume or pressure. However, one can define the heat capacity for a fixed number of particles,

$$C(T) = \left(\frac{\partial E(T)}{\partial T}\right)_N . \tag{4.149}$$

Fig. 4.12 shows the temperature dependence of some thermodynamic potentials for a harmonically trapped ultracold Bose gas. The discontinuity of the heat capacity at the critical temperature is known as  $\lambda$ -point. It interesting to note the rapid decrease of the heat capacity with temperature below  $T_c$ , which is absolutely not predicted by classical statistics. This obviously has important consequences for situations in which a Bose condensate of one species is to be used for sympathetic cooling of a gas of another species.

Calculating the second moments of the distributions obtained for the same density by time-of-flight of absorption images, we obtain the kinetic energy,

$$E_{\rm kin} = \int \frac{p^2}{2m} n(\mathbf{p}) d^3 p \;.$$
 (4.150)

For confined ideal gases, the virial theorem ensures  $E_{\rm kin} + E_{\rm pot} = 2E_{\rm kin}$ . For real gases, the repulsive energy of the mean field adds to this energy,  $E = E_{\rm kin} + E_{\rm pot} + E_{\rm self}$ . The sudden extinction of the trapping potential before time-of-flight takes away the potential energy  $E_{\rm pot}$  non-adiabatically. The kinetic energy and the self-energy of the condensate are fully converted into kinetic energy during ballistic expansion. It is this energy,  $p^2/2m = E_{\rm kin} + E_{\rm self}$ , which is sometimes called *release energy*, which is measured after ballistic expansion <sup>23</sup>. Fig. 4.13(right) shows a measurement of the release energy. Solve the Exc. 4.3.4.3.

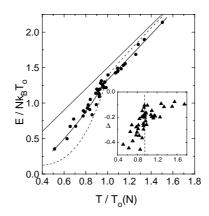


Figure 4.13: Measurement of the release energy [17].

#### 4.3.2.2 Micro- and grand canonical Bose-condensates

The decision which thermodynamic ensemble to use for a theoretical model depends on the experimental situation. The question is particularly interesting in the context of Bose-Einstein condensation: Here it is related to the question which state better describes a BEC: A Fock state characterized by a fixed atom number or a Glauber state, where the atom number is fluctuating.

The condensates experimentally produced in alkali gases consist of relatively small atom numbers between 1000 to  $10^7$ , so that the validity of the thermodynamic approximation and the use of the density-of-states approach has been questioned [22]. Also, the decision whether to use the grand canonical, the canonical or the microcanonical ensemble for calculating the thermodynamic quantities noticeably influences the results. Herzog and Olshanii [26] have shown that for small atom numbers on the order of 100 the canonical and grand canonical statistics lead to predictions on the condensed fraction that differ by up to 10% (see Fig. 4.10). On the other hand, they give the same results if the particle numbers are large. Which canonical statistics is more appropriate is not a trivial question and depends on the experimental setup and in particular on the time scale of the measurements. If we look at the sample

 $<sup>^{23}</sup>$ It is interesting to measure the heat capacity of a partially condensed cloud near the critical point and analyze the discontinuity, because it contains important information about interatomic interactions and finite-size effects ([9], Sec. 3.4). In addition, the classification of Bose-Einstein condensation as a phase transition depends very much on the behavior of the thermodynamic potential near the critical point [33, 29].

for short times, the number of condensed atoms will be fixed, and we can assume a canonical ensemble. For longer times, however, the atom number may be an equilibrium parameter depending on the contact of the sample with a reservoir, and the grand canonical statistics is better suited.

# 4.3.3 Density and momentum distribution for a Bose gas

Bose-Einstein condensates consist of atoms sharing a single quantum state. In inhomogeneous potentials, the condensate and the thermal fraction form spatially separated clouds, concentrated around the center of the potential and therefore very dense. For this reason, interatomic interaction effects generally dominate the density and momentum distribution of the condensed fraction. However, the non-condensed (or normal, or thermal) fraction is also subject to modifications due to the bosonic nature of the atoms. Since the density of the normal fraction is generally much smaller, these modifications are weak. In this section, we will only discuss these effects briefly, but we note that the calculations are analogous to the calculations for fermionic gases presented in Sec. 4.4.4.

For an ideal Bose gas the density and momentum distributions are expressed by Bose functions  $g_{3/2}(Z)$  [9]. For example, as will be derived in Exc. 4.3.4.4, the density and momentum distributions are,

$$n(\mathbf{x}) = \frac{1}{\lambda_{\rm th}^3} g_{3/2}(e^{-\beta[U(\mathbf{x})-\mu]})$$
  

$$n(\mathbf{k}) = \frac{a_{\rm ho}^6}{\lambda_{\rm th}^3} g_{3/2}(e^{\beta(\mu-\mathbf{p}^2/2m)})$$
(bosonic distribution functions) (4.151)

In the classical limit, we can calibrate the chemical potential by Eq. (4.142) for a box potential or by (4.145) for a harmonic potential,

$$g_{3/2}(e^{\beta\mu}) \to c_{3/2}(e^{\beta\mu}) = e^{\beta\mu} = \begin{cases} \frac{N}{V} \lambda_{\rm th}^3 & \text{(for a box potential)} \\ c_3(e^{\beta\mu}) = N \left(\frac{\hbar\bar{\omega}}{k_{\rm B}T}\right)^3 & \text{(for a harmonic potential)} \end{cases}$$

$$(4.152)$$

Hence, we obtain for the classical density distribution,

$$n(\mathbf{x}) = \frac{1}{\lambda_{\rm th}^3} c_{3/2} (e^{-\beta [U(\mathbf{x}) - \mu]}) = \frac{e^{\beta \mu}}{\lambda_{\rm th}^3} e^{-\beta U(\mathbf{x})}$$

$$= \begin{cases} \frac{N}{V} \Big|_{\mathbf{x} \in V} & \text{(for a box potential)} \\ N\sqrt{\frac{m\bar{\omega}^2}{2\pi k_{\rm B}T}^3} e^{-\beta m\bar{\omega}^2 x^2/2} & \text{(for a harmonic potential)} \end{cases}$$

$$(4.153)$$

Similarly, the momentum density distribution is given by,

$$n(\mathbf{k}) = \frac{a_{\rm ho}^6}{\lambda_{\rm th}^3} c_{3/2} (e^{\beta(\mu - p^2/2m)}) = \frac{a_{\rm ho}^6 e^{\beta\mu}}{\lambda_{\rm th}^3} e^{-\beta p^2/2m}$$
(4.154)  
= 
$$\begin{cases} \frac{N}{V} a_{\rm ho}^6 \big|_{\mathbf{x} \in V} e^{-\beta p^2/2m} & \text{(for a box potential)} \\ N\hbar^3 \sqrt{\frac{1}{2\pi m k_{\rm B} T}}^3 e^{-\beta p^2/2m} & \text{(for a harmonic potential)} \end{cases}$$

where we used the spatial extend of the ground state of the harmonic oscillator  $a_{\rm ho} = \sqrt{\hbar/m\omega}$ . We see that we recover the Maxwell-Boltzmann velocity distribution, as seen in Fig. 4.14,

$$n(\mathbf{v}) = n(\mathbf{k})\frac{m^3}{\hbar^3} = N\sqrt{\frac{m}{2\pi k_{\rm B}T}}^3 e^{-\beta mv^2/2} .$$
(4.155)

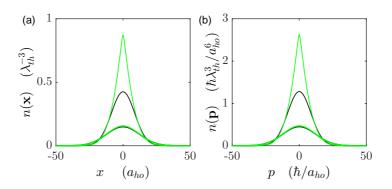


Figure 4.14: (code) (a) Density and (b) momentum distribution of a Bose gas (red) and a Boltzmann gas (green) at  $T = 1.1T_c$  (solid line) and at  $T = 2T_c$  (dotted line).

#### 4.3.3.1 Ballistic expansion

To describe the density distribution of an ultracold Bose-gas after a time-of-flight we replace in the second Eq. (4.151):  $\mathbf{k} = m\mathbf{r}/\hbar t_{\text{ToF}}$ . We obtain the density distribution,

$$n_{\rm ToF}(\mathbf{r}, t_{\rm ToF}) = \left(\frac{m}{\hbar t_{\rm ToF}}\right)^3 n(\mathbf{k} = m\mathbf{r}/\hbar t_{\rm ToF}) = \left(\frac{m}{\hbar t_{\rm ToF}}\right)^3 \frac{a_{\rm ho}^6}{\lambda_{\rm th}^3} g_{3/2}(e^{(\mu - mr^2/2t_{\rm ToF}^2)/k_{\rm B}T})$$
$$\xrightarrow{T \to \infty} \left(\frac{m}{\hbar t_{\rm ToF}}\right)^3 N\hbar^3 \sqrt{\frac{1}{2\pi m k_{\rm B}T}}^3 e^{-mr^2/2t_{\rm ToF}^2 k_{\rm B}T} = \frac{N}{(2\pi)^{3/2} r_{\rm rms}^3} e^{-r^2/2r_{\rm rms}^2} , \quad (4.156)$$

where we defined,

$$r_{\rm rms} \equiv \sqrt{\frac{k_{\rm B}T}{m}} t_{\rm ToF} \ . \tag{4.157}$$

This distribution does not directly depend on the potential  $U(\mathbf{r})$ , that is, the expansion is isotropic. In Exc. 4.3.4.4(b) we determine the time-of-flight density distribution of an ultracold Bose gas. For very long flight times (usually several 10 ms) the density resembles a Gaussian distribution [9]. Note however, that in interacting non-ideal gases the chemical potential does depend on the potential.

In a time-of-flight experiment, any deviation observed between the results (4.156) and (4.157) points towards an impact of quantum statistics. However, absorption images only record column densities, i.e. projections of the time-of-flight distribution on a plane, which tends to smear out the non-Gaussian features.

#### 4.3.3.2 Adiabatic compression

Adiabaticity of a process means reversibility, while the atom number is unchanged N = const and, hence, constant entropy S = const. According to Eq. (4.7) this implies an unchanged population distribution  $n_j = const$  and, consequently, energy distribution  $\beta \varepsilon_j / T = const$ . Therefore we get  $\beta \mu, \beta E = const$ , and the phase space density keeps unchanged, e.g. for a box potential  $\frac{N}{V}\lambda_{\rm th}^3 = const$ . The process of adiabatically compressing a harmonic trap therefore changes the temperature like  $T' = T\omega'/\omega$ . This is valid above and below the transition point.

**Example 33** (*Heat capacity measurement*): For an ideal Bose gas trapped in a harmonic potential the temperature dependence of the heat capacity at the threshold to condensation can easily be obtained as follows. The condensed fraction determines the chemical potential through,

$$N = N_0 + \left(\frac{k_{\rm B}T}{\hbar\omega}\right)^3 g_3(Z) , \qquad (4.158)$$

where  $Z(T) = e^{\mu/k_{\rm B}T}$  for a grand canonical ensemble. The condensed fraction vanishes above the critical temperature, the chemical potential vanishes below the critical temperature.  $(k_{\rm B}T/\hbar\omega)^3 = 2\pi (a_{\rm ho}/\lambda_{\rm th})^3$  denotes the normalized volume of a phase space cell. Knowing Z(T) from equation (4.158), we can calculate the total energy, the heat capacity and all the other thermodynamic potentials:

$$C_N = 12k_{\rm B} \left(\frac{k_{\rm B}T}{\hbar\omega}\right)^3 g_4(Z) - 9k_{\rm B}N\frac{g_3(Z)}{g_2(Z)} .$$
(4.159)

For an interacting Bose-gas we expect that the Eqs. (4.158) and (4.159) are not scrupulously obeyed. Indeed, the abrupt discontinuous change in the heat capacity at the phase transition to BEC, expected for ideal gases, is smeared out by atomic collisions [1].

For measuring the heat capacity of a gas we measure its temperature before and after a controlled experimental cycle including an adiabatic and a sudden variation, which transfers a quantifiable amount of energy to the system, as illustrated in Fig. 4.15. The measured heat capacity can then be compared to the theoretical model given by Eq. (4.159).

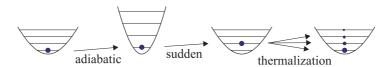


Figure 4.15: Population variation during a slow adiabatic compression followed by a sudden non-adiabatic decompression.

## 4.3.4 Exercises

#### 4.3.4.1 Ex: Monoatomic gas as a canonical ensemble

Consider a classical monoatomic gas made up of N non-interacting atoms of mass m confined in a container of volume V, at temperature T. The Hamiltonian correspond-

ing to an atom is given by  $\hat{H} = (\hat{p}_x^2 + \hat{p}_y^2 + \hat{p}_z^2)/2m$ .

a. Show that the atomic canonical partition function is  $\xi = V/\lambda_{\rm th}^3$ , where  $\lambda_{\rm th}$  is the thermal de Broglie wavelength defined in Eq. (4.123).

b. Using  $\xi$  of the previous item, obtain the system's partition function  $\Xi_{\rm cn}$  and the Helmholtz free energy F. Also obtain the free energy per atom f = F/N in the thermodynamic limit  $N \longrightarrow \infty$ ,  $V \longrightarrow \infty$ , such that v = N/V fixed.

c. Obtain internal energy E and the gas pressure p.

d. Calculate the chemical potential and entropy per atom in the thermodynamic limit, thus deriving the so-called *Sackur-Tetrode formula*.

#### 4.3.4.2 Ex: Thermodynamic quantities for a Bose gas trapped in a box

Derive all expressions for the entropy and the pressure of Tab. 4.1.

# 4.3.4.3 Ex: Generalization for arbitrary potentials in reduced dimensions

The calculation of the thermodynamic potentials can be generalized to arbitrary trapping potentials and dimensions [4, 16, 11, 2, 46, 18, 3, 22, 26, 32, 31, 38, 33, 37, 17]. To do so, we consider a generic power law potential confining an ideal Bose gas in  $\alpha$  dimensions,

$$U(\mathbf{r}) = \sum_{i=1}^{\alpha} \left| \frac{x_i}{a_i} \right|^{t_i}$$

and define a parameter describing the confinement power of the potential,

$$\xi = \frac{\alpha}{2} + \sum_{i=1}^{\alpha} \frac{1}{t_i} \; .$$

For example, for a three-dimensional potential,  $\alpha = 3$ . Now, for a 3D harmonic potential,  $\xi = 3$ , and for 3D box potential,  $\xi = 3/2$ .

a. Calculate the density-of-states  $\eta$  using the equation (4.72) employing Bose functions (4.126).

b. Prove the following expressions:

(bosonic potentials)

$$\begin{split} \frac{N_{\rm c}}{N} &= 1 - \left(\frac{\min(T,T_{\rm c})}{T_{\rm c}}\right)^{\xi} \\ \frac{E}{Nk_{\rm B}T} &= \xi \frac{g_{\xi+1}(Z)}{g_{\xi}(Z)} \left(\frac{\min(T,T_{\rm c})}{T_{\rm c}}\right)^{\xi} \\ \frac{S}{Nk_{\rm B}} &= \xi \frac{g_{\xi+1}(Z)}{g_{\xi}(Z)} - \beta\mu \\ \frac{C}{Nk_{\rm B}} &= \xi(\xi+1) \frac{g_{\xi+1}(Z)}{g_{\xi}(Z)} \left(\frac{\min(T,T_{\rm c})}{T_{\rm c}}\right)^{\xi} - \xi^2 \frac{g_{\xi}(Z)}{g_{\eta-1}(Z)} \frac{\max(T-T_{\rm c},0)}{T-T_{\rm c}} \\ \frac{C_{T>T_{\rm c}}}{Nk_{\rm B}} &= \xi(\xi+1) \frac{g_{\xi+1}(Z)}{g_{\xi}(Z)} - \xi^2 \frac{g_{\xi}(Z)}{g_{\xi-1}(Z)} \quad , \quad \frac{C_{T$$

#### 4.3.4.4 Ex: Time-of-flight distribution of a Bose-gas

a. Derive the formulae (4.151) describing the density and momentum distribution of an ultracold Bose-gas.

b. Calculate the time-of-flight distribution of a Bose-gas as a function of temperature (i) analytically for a harmonic potential and (ii) numerically for an arbitrary potential.

# 4.4 Quantum degeneracy of an ideal Fermi gas

Atoms are fermions or bosons, depending on whether their spin is integer or semiinteger. For example,  ${}^{87}$ Rb atoms with their total integer spin of F are bosons, while <sup>40</sup>K atoms having a half-integer spin are fermions. At high phase space densities, atoms have to figure out how they will organize their coexistence. Bosons encourage each other to occupy the same phase space cell, in contrast to the reluctant fermions, which prefer to follow Pauli's exclusion principle. The different behavior is described by different quantum statistics that determine how the phase space (i.e., the available energy levels) has to be filled by the atoms. The Bose-Einstein distribution is valid for bosons, the distribution of Fermi-Dirac for fermions and both asymptotically approach the Boltzmann distribution at high temperatures. We have seen that bosons undergo a phase transition and condense in the ground state when the temperature is reduced below a critical threshold. On the other hand, the fermions organize their phase space, so that their energy levels are arranged like a ladder. The impact of fermionic quantum statistics on a cold cloud of atoms were observed experimentally by DeMarco and Jin [13, 40]. They cooled a two-components Fermi gas of  $7 \times 10^5$  potassium atoms down to 300 nK, which corresponded to 60% of the atoms populating energy levels below the Fermi energy. The measured density distribution was found to deviate from the one expected for an ideal Boltzmann gas  $^{24}$ .

# 4.4.1 Chemical potential and Fermi radius for a harmonic trap

The phase space density for a *degenerate Fermi gas* in the thermodynamic limit has been derived in (4.127). We consider a cylindrically symmetric harmonic potential, as defined in (4.75), for which the density-of-states  $\eta(\varepsilon)$  has been calculated in (4.80). In the same way as for a Bose gas, the chemical potential of the Fermi gas must satisfy the normalization condition,

$$N = \int w_{T,\mu}(\varepsilon)\eta(\varepsilon)d\varepsilon = \frac{1}{2(\hbar\bar{\omega})^3} \int_0^\infty \frac{\varepsilon^2 d\varepsilon}{e^{\beta(\varepsilon-\mu)} + 1} = \left(\frac{k_{\rm B}T}{\hbar\bar{\omega}}\right)^3 f_3(Z) \ . \tag{4.160}$$

For low temperatures,  $\beta \mu \gg 1$ , we can use the Sommerfeld expansion of the Fermi function, which in first order gives  $f_{\xi}(e^x) \simeq x^{\xi}/\Gamma(\xi+1)$ , where x is a placeholder for  $\beta \mu$ ,  $\Gamma$  is the  $\Gamma$ -function, and  $\xi = 3$  for a harmonic potential. From this we immediately obtain the chemical potential at zero temperature defined as the *Fermi energy*,

$$E_{\rm F} \equiv \mu(T=0) = \hbar \bar{\omega} (6N)^{1/3}$$
, (4.161)

 $<sup>^{24}</sup>$ We note that meanwhile ultracold two-components Fermi gas have been demonstrated to form bosonic Cooper-pairs, similarly to the phenomena known as superconductivity in some metals and as superfluidity of the fermionic <sup>3</sup>He.

and from that the momentum of free particles and the Fermi radius,

$$K_{\rm F} \equiv \sqrt{\frac{2mE_{\rm F}}{\hbar^2}}$$
 and  $r_{\rm F} \equiv \sqrt{\frac{2E_{\rm F}}{m\omega_r^2}}$ ,  $z_{\rm F} = \sqrt{\frac{2E_{\rm F}}{m\omega_z^2}}$ . (4.162)

At low but non-zero temperatures,  $\varepsilon - \mu \ll k_{\rm B}T$ , we use the second order of the Sommerfeld expansion,

$$f_{\xi}(e^x) \simeq \frac{x^{\xi}}{\Gamma(\xi+1)} \left(1 + \frac{\pi^2 \xi(\xi-1)}{6x^2} + \dots\right) ,$$
 (4.163)

and obtain for the chemical potential the equation,  $0 = \mu^3 + (\pi k_{\rm B}T)^2 \mu - E_{\rm F}^3$ . The approximate solution of this equation, neglecting higher-order terms such as  $4\pi^6 k_{\rm B}^6 T^6 \ll 27 E_{\rm F}^6$ , is

$$\mu = E_{\rm F} \left[ 1 - \frac{\pi^2}{3} \left( \frac{k_{\rm B}T}{E_{\rm F}} \right)^2 \right] \,. \tag{4.164}$$

For highly excited atoms,  $\varepsilon - \mu \gg k_{\rm B}T$ , the Fermi function approaches the identity,  $f_{\xi}(Z) \xrightarrow{Z \to 0} Z$  (see Fig. 4.9), so that,

$$N = \left(\frac{k_{\rm B}T}{\hbar\bar{\omega}}\right)^3 e^{\beta\mu} = \left(\frac{k_{\rm B}T}{\hbar\bar{\omega}}\right)^3 (1 + \beta\mu + ...) , \qquad (4.165)$$
$$\mu = k_{\rm B}T \ln Z \simeq k_{\rm B}T \ln N \left[ \left(\frac{\hbar\bar{\omega}}{k_{\rm B}T}\right)^3 \right] = k_{\rm B}T \ln \frac{1}{6} \left(\frac{E_{\rm F}}{k_{\rm B}T}\right)^3 ,$$

where in the last step we substituted the definition of the Fermi energy. This means that highly excited fermions behave like a *Boltzmann gas*, which satisfies an ideal gas equation similar to that of classical particles in a box potential,

$$N = \left(\frac{k_{\rm B}T}{\hbar\bar{\omega}}\right)^3 . \qquad (\text{Boltzmann}) . \tag{4.166}$$

Fig. 4.16(a) shows calculations of the chemical potential for an ideal Fermi gas along with the chemical potentials of a Boltzmann gas and a Bose gas.

## 4.4.2 Energy

Using (4.82), the total energy per particle,  $E/N \equiv N^{-1} \int \varepsilon w_{T\mu} d^3x d^3k$ , is given by,

$$\frac{E}{N} = \frac{\int \varepsilon w_{T,\mu}(\mathbf{x}, \mathbf{k}) d^3 x d^3 k}{\int w_{T,\mu}(\mathbf{x}, \mathbf{k}) d^3 x d^3 k} = \frac{\int \varepsilon \eta(\varepsilon) \left(e^{\beta(\varepsilon-\mu)} + 1\right)^{-1} d\varepsilon}{\int \eta(\varepsilon) \left(e^{\beta(\varepsilon-\mu)} + 1\right)^{-1} d\varepsilon} = 3k_{\rm B} T \frac{f_4(Z)}{f_3(Z)} , \quad (4.167)$$

in analogy to the expression (4.148) holding for a Bose gas. Again using the Sommerfeld approximation, we see that for low temperatures,  $T \rightarrow 0$ , the energy is limited by [see Fig. 4.16(b)],

$$E = \frac{3}{\beta(\beta\hbar\bar{\omega})^3} f_4(e^{\beta\mu}) = \frac{3\mu^4}{4E_{\rm F}^3} \left(1 + \frac{2\pi^2}{(\beta\mu)^2} + \dots\right) \xrightarrow{T \to 0} \frac{3}{4} E_{\rm F} .$$
 (Fermi) (4.168)

Hence, the total energy per fermion does not vanish for  $T \to 0$ . The reason is that the atoms are forced to adopt states in the outermost regions of the harmonic trap.

For comparison, in the limit of high temperatures,  $T \to \infty$ , a classical gas has the energy per particle,

$$E = \frac{3}{\beta(\beta\hbar\bar{\omega})^3} f_4\left(f_3^{-1}\left(\frac{(\beta E_{\rm F})^3}{6}\right)\right) \simeq 3Nk_{\rm B}T \ . \tag{Boltzmann}$$
(4.169)

which is seen by taking the high temperature limit  $f_{\eta}(Z) \xrightarrow{Z \to 0} Z$  and extrapolating to all Z. This implies,  $E_1/E_{\rm F} \xrightarrow{T \to \infty} 3k_{\rm B}T/E_{\rm F}$ .

And for bosons we have,

$$E = 3Nk_{\rm B}T \frac{g_4(Z)}{g_3(Z)} \left(\frac{\min(T, T_{\rm c})}{T_{\rm c}}\right)^3 \simeq 2.7Nk_{\rm B}T \left(\frac{T}{T_{\rm c}}\right)^3 .$$
 (Bose) (4.170)

Hence, the total energy per boson decreases very rapidly for  $T \to 0$ . The reason is that the atoms are bosonically encouraged to pile up in the inner region of the harmonic trap.

## 4.4.3 Entropy and heat capacity

The entropy per particle  $S_1 = -\left(\frac{\partial\Omega}{\partial T}\right)_{\mu}$  can be calculated analogously to the Bose gas (see for example Excs. 4.3.4.2 and 4.3.4.3),

$$S_1 = 4k_{\rm B} \frac{f_4(Z)}{f_3(Z)} - \frac{\mu}{T} = \frac{4E_1}{3T} - \frac{\mu}{T} .$$
(4.171)

The heat capacity per particle  $C_1 = \left(\frac{\partial E_1}{\partial T}\right)_N$  is easily calculated using  $Zf'_{\eta}(Z) = f_{\eta-1}(Z)$ ,

$$C_{1} = 3k_{\rm B}\frac{f_{4}(Z)}{f_{3}(Z)} - \frac{3\mu}{T}\left(1 - \frac{f_{4}(Z)f_{2}(Z)}{f_{3}(Z)^{2}}\right) = \frac{E_{1}}{T} - \frac{3\mu}{T}\left(1 - \frac{f_{4}(Z)f_{2}(Z)}{f_{3}(Z)^{2}}\right) .$$
(4.172)

For fermions well below the Fermi temperature,  $T \rightarrow 0$ , using the Sommerfeld approximation, we calculate,

$$C_1 \xrightarrow{T \to 0} \frac{3\pi^2}{2} \frac{k_{\rm B}T}{T_{\rm F}}$$
. (Fermi) (4.173)

For high temperature T

$$C_1 \approx 3k_{\rm B}$$
. (Boltzmann) (4.174)

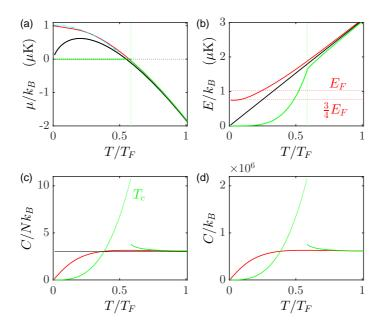


Figure 4.16: (code) Calculation of thermodynamic potentials for Bose (red), Fermi (green), and Boltzmann gases as a function of temperature for a given harmonic trapping potential. The gases are assumed to have same mass, same atom number N = 200000, and same trap frequencies  $\omega_{\rm ho}/2\pi = 200$  Hz. (a) Chemical potential, (b) energy, (c) heat capacity per particle, and (d) total heat capacity. The dotted magenta line in (a) shows the chemical potential calculated from the Sommerfeld approximation.

## 4.4.4 Density and momentum distribution for a Fermi gas

## 4.4.4.1 Spatial distribution

The density distribution is,

$$n(\mathbf{x}) = \int w_{T,\mu}(\mathbf{x}, \mathbf{k}) d^3 k = \frac{1}{(2\pi)^2} \int \frac{2k^2 dk}{e^{\beta[\hbar^2 k^2 / 2m + U(\mathbf{x}) - \mu]} + 1}$$
(4.175)  
$$= \frac{1}{(2\pi)^2} \left(\frac{2m}{\hbar^2}\right)^{3/2} \int \frac{\sqrt{\varepsilon} d\varepsilon}{e^{\beta[\varepsilon + U(\mathbf{x}) - \mu]} + 1} = \frac{1}{(2\pi)^2} \left(\frac{2m}{\beta\hbar^2}\right)^{3/2} \Gamma(3/2) f_{3/2}(e^{-\beta[U(\mathbf{x}) - \mu]})$$

such that,

$$n(\mathbf{x}) = \lambda_{\rm th}^{-3} f_{3/2}(e^{-\beta[U(\mathbf{x})-\mu]})$$
 (Fermi) . (4.176)

At low temperatures,  $T \to 0$ , we can apply the Sommerfeld expansion [7], which to first order gives  $\mu \to E_{\rm F}$ ,

$$n(\mathbf{x}) \approx \frac{1}{(2\pi)^2} \frac{\Gamma(3/2)}{\Gamma(5/2)} \left(\frac{2m}{\hbar^2} \left[\mu - U(\mathbf{x})\right]\right)^{3/2}$$

$$= \frac{1}{(2\pi)^2} \frac{2}{3} \left(\frac{2m}{\hbar^2}\right)^{3/2} \left(E_{\rm F} - \frac{m}{2}\omega_r^2 \rho^2\right)^{3/2} = \frac{8\lambda}{\pi^2} \frac{N}{R_{\rm F}^3} \left(1 - \frac{\rho^2}{R_{\rm F}^2}\right)^{3/2} .$$

$$(4.177)$$

At high temperatures,  $T \to \infty$ , we should recover the Boltzmann gas situation,

$$n(\mathbf{x}) = \lambda_{\rm th}^{-3} f_{3/2} (e^{-\beta [U(\mathbf{x}) - \mu]})$$

$$\approx \lambda_{\rm th}^{-3} N \left(\beta \hbar \bar{\omega}\right)^3 e^{-\beta U(\mathbf{x})} = \left(\frac{m\beta \bar{\omega}^2}{2\pi}\right)^{3/2} N e^{-\beta m (\omega_x^2 x^2 + \omega_y^2 y^2 + \omega_z^2 z^2)/2} .$$
(4.178)

It is easy to check that  $\int n(\mathbf{x}) d^3 \mathbf{x} = N$ . Introducing the peak density  $n_0$ , we obtain,

$$n(\mathbf{x}) = n_0 e^{-m\omega^2 \rho^2 / 2k_{\rm B}T} \qquad (\text{Boltzmann}) . \tag{4.179}$$

The *rms*-radius of the distribution is  $\sigma_j = \sqrt{k_{\rm B}T/m\omega_j^2}$ , which seems contrary to the above results,  $\frac{m}{2}\omega_j^2 \langle x_j^2 \rangle = k_{\rm B}T$ . In comparison,

$$n(\mathbf{x}) = \lambda_{\rm th}^{-3} g_{3/2} \left[ e^{\beta(\mu - U(\mathbf{x}))} \right] \qquad (\text{Bose gas above } T_{\rm c}) \ . \tag{4.180}$$

where  $\lambda_{\rm th} = \sqrt{2\pi\hbar^2/mk_{\rm B}T}$  and  $a_{\rm ho} = \sqrt{\hbar/m\bar{\omega}}$ .

## 4.4.4.2 Momentum distribution

The momentum distribution is,

$$\tilde{n}(\mathbf{k}) = \int w_{T,\mu}(\mathbf{x}, \mathbf{k}) d^3 x = \frac{1}{(2\pi)^2} \int \frac{r dr dz}{e^{\beta[\varepsilon(k) + m\omega_r^2 \rho^2/2 - \mu]} + 1}$$

$$= \frac{1}{(2\pi)^3} \int \frac{4\pi \rho^2 d\rho}{e^{\beta[\varepsilon + m\omega_r^2 \rho^2/2 - \mu]} + 1}$$

$$= \frac{1}{(2\pi)^2} \left(\frac{2}{\beta m\omega_r^2}\right)^{3/2} \int \frac{\sqrt{t} dt}{e^{\beta[\varepsilon + t - \mu]} + 1} = \frac{1}{(2\pi)^2} \left(\frac{2}{\beta m\omega_r^2}\right)^{3/2} \Gamma(3/2) f_{3/2}(e^{\beta(\mu - \varepsilon)}) ,$$
(4.181)

such that,

$$\boxed{\tilde{n}(\mathbf{k}) = \lambda_{\rm th}^{-3} a_{\rm ho}^6 f_{3/2}(e^{\beta(\mu-\varepsilon)})} \qquad (\text{Fermi}) .$$
(4.182)

At low temperatures,  $T \rightarrow 0$ ,

$$\tilde{n}(\mathbf{k}) \approx \frac{1}{(2\pi)^2} \left(\frac{2}{\beta m \omega_r^2}\right)^{3/2} \frac{\Gamma(3/2)}{\Gamma(5/2)} (\beta \left[\mu - \varepsilon\right])^{3/2}$$

$$\approx \frac{1}{(2\pi)^2} \left(\frac{2}{m \omega_r^2}\right)^{3/2} \frac{2}{3} \left(E_{\rm F} - \frac{\hbar^2 k^2}{2m}\right)^{3/2} = \frac{8}{\pi^2} \frac{N}{K_{\rm F}^3} \left(1 - \frac{k^2}{K_{\rm F}^2}\right)^{3/2} .$$
(4.183)

This can easily be integrated by dimensions,

$$\tilde{n}_{T\to0}(k_z) = \int_{-\infty}^{\infty} \int_{-\infty}^{\infty} \tilde{n}_{\rm cl}(\mathbf{k}) dk_x dk_y = \frac{8}{\pi^2} \frac{N}{K_{\rm F}^3} \int \int_{|k| \le K_{\rm F}} \left(1 - \frac{k^2}{K_{\rm F}^2}\right)^{3/2} dk_x dk_y$$
(4.184)

$$= \frac{8}{\pi^2} \frac{N}{K_{\rm F}^3} \int_0^{2\pi} \int_0^{\sqrt{K_{\rm F}^2 - k_z^2}} \left( 1 - \frac{k_z^2}{K_{\rm F}^2} - \frac{k_\rho^2}{K_{\rm F}^2} \right)^{3/2} k_\rho dk_\rho d\phi = \frac{16}{5\pi} \frac{N}{K_{\rm F}} \left( 1 - \frac{k_z^2}{K_{\rm F}^2} \right)^{5/2} \,.$$

It is easy to check  $\int_{-\infty}^{\infty} \tilde{n}_{T \to 0} dk_z = N$ , with Maple.

At high temperatures,  $T \to \infty$ , we should recover the Boltzmann gas situation,

$$\tilde{n}(\mathbf{k}) \approx \left(\frac{\hbar^2 \bar{\omega}^2}{2\pi m \omega_r^2}\right)^{3/2} N e^{-\beta \varepsilon}$$
 (Boltzmann) . (4.185)

Since  $\varepsilon$  is the kinetic energy, the *rms*-radius  $\sqrt{k^2}$  of this distribution is  $\beta \hbar^2 \langle k^2 \rangle = m$ . In comparison,

$$\tilde{n}(\mathbf{k}) = \lambda_{\rm th}^{-3} a_{\rm ho}^6 g_{3/2} \left[ e^{\beta \left( \mu - \mathbf{p}^2 / 2m \right)} \right] \qquad (\text{Bose gas above } T_{\rm c}) \ . \tag{4.186}$$

**Example 34** (*Integrated momentum distribution of a Fermi gas*): To integrate the momentum distribution of finite temperature Fermi gas by dimensions,

$$\tilde{n}(k_{z}) = \frac{1}{(2\pi)^{3}} \left(\frac{2}{\beta m \tilde{\omega}_{ho}^{2}}\right)^{3/2} \int_{-\infty}^{\infty} \int_{-\infty}^{\infty} \int_{0}^{\infty} \frac{4\pi \tilde{r}^{2} d\tilde{r}}{e^{\beta \varepsilon - \beta \mu + \tilde{r}^{2}} + 1} dk_{y} dk_{x}$$
(4.187)  
$$= \frac{1}{(2\pi)^{3}} \left(\frac{2}{\beta m \tilde{\omega}_{ho}^{2}}\right)^{3/2} 2\pi \int_{0}^{\infty} \int_{0}^{\infty} \frac{4\pi \tilde{r}^{2} d\tilde{r}}{e^{\beta \hbar^{2} k_{z}^{2} / 2m + \beta \hbar^{2} k_{\rho}^{2} / 2m - \beta \mu + \tilde{r}^{2}} + 1} k_{\rho} dk_{\rho}$$
$$= \frac{1}{\pi} \left(\frac{2}{\beta m \tilde{\omega}_{ho}^{2}}\right)^{3/2} \frac{2m}{\beta \hbar^{2}} \int_{0}^{\infty} \int_{0}^{\infty} \frac{k_{\rho} d\tilde{k}_{\rho}}{e^{\beta \hbar^{2} k_{z}^{2} / 2m - \beta \mu + \tilde{r}^{2} + \tilde{k}_{\rho}^{2}} + 1} \tilde{r}^{2} d\tilde{r}$$
$$= \frac{1}{\pi} \left(\frac{2}{\beta m \tilde{\omega}_{ho}^{2}}\right)^{3/2} \frac{2m}{\beta \hbar^{2}} \frac{1}{2} \int_{0}^{\infty} \tilde{r}^{2} \ln \frac{1}{1 + e^{-\beta \hbar^{2} k_{z}^{2} / 2m - \beta \mu - \tilde{r}^{2} - k_{\rho}^{2}}} \Big|_{0}^{\infty} d\tilde{r}$$
$$= \frac{2}{\pi \left(\beta \hbar \tilde{\omega}_{ho}\right)^{2}} \left(\frac{2}{\beta m \tilde{\omega}_{ho}^{2}}\right)^{1/2} \int_{0}^{\infty} \tilde{r}^{2} \ln \left(1 + e^{\beta \mu - \beta \hbar^{2} k_{z}^{2} / 2m - \tilde{r}^{2}}\right) d\tilde{r} .$$

## 4.4.4.3 Time-of-flight distribution

To describe time-of-flight images we substitute  $\mathbf{k} = m\mathbf{r}/\hbar t$ . We obtain the density distribution from a convolution,

$$n_{\text{ToF}}(\mathbf{x},t) = \frac{1}{(2\pi)^3} \int d^3x_0 d^3k \frac{\delta^3(\mathbf{x} - \mathbf{x}_0 - \mathbf{p}t/m)}{e^{\beta(\varepsilon(\mathbf{x}_0,\mathbf{p}) - \mu)} + 1}$$

$$= \frac{1}{(2\pi)^3} \int \frac{d^3k}{e^{\beta(\varepsilon(\mathbf{x} + \mathbf{p}t/m, \mathbf{p}) - \mu)} + 1}$$

$$= \frac{1}{(2\pi)^3} \int \frac{dk_x dk_y dk_z}{e^{\beta\Sigma_j \left[\hbar^2 k_j^2 / 2m + \frac{1}{2}m\omega_j^2 (x_j + \hbar k_j t/m)^2\right]}/Z + 1} \quad \text{where} \quad j = x, y, z \dots$$
(4.188)

We rewrite the exponent,

$$\hbar^{2}k_{j}^{2}/2m + \frac{1}{2}m\omega_{j}^{2}\left(x_{j} + \hbar k_{j}t/m\right)^{2} = \hbar^{2}k_{j}^{2}/2m(1 + \omega_{j}^{2}t^{2}) + \omega_{j}^{2}tx_{j}\hbar k_{j} + \frac{1}{2}m\omega_{j}^{2}x_{j}^{2} 
 = \left(\sqrt{\frac{\hbar^{2}k_{j}^{2}}{2m}(1 + \omega_{j}^{2}t^{2})} + \frac{\omega_{j}^{2}tx_{j}\sqrt{2m}}{2\sqrt{1 + \omega_{j}^{2}t^{2}}}\right)^{2} + \frac{m\omega_{j}^{2}x_{j}^{2}}{2(1 + \omega_{j}^{2}t^{2})} 
 = \xi_{j} + \frac{m}{2}\tilde{\omega}_{j}^{2}x_{j}^{2}.$$
(4.189)

where we defined  $\check{\omega}_i \equiv \omega_i (1+\omega_i^2 t^2)^{-1/2}$ . With the substitution  $d\xi_j = dk_j \sqrt{\frac{2\hbar^2}{m}} \xi_j \left(1+\omega_j^2 t^2\right)$  we obtain

$$n_{\text{ToF}}(\mathbf{x},t) = \frac{1}{(2\pi)^3} \left(\frac{mk_{\text{B}}T}{2\hbar^2}\right)^{3/2} \frac{1}{\prod_i (1+\omega_i^2 t^2)} \int \frac{\beta^{3/2} \left(\xi_x \xi_y \xi_z\right)^{-1/2} d\xi_x d\xi_y d\xi_z}{e^{\beta \Sigma_j \left[\xi_j + \frac{m}{2}\tilde{\omega}_j^2 x_j^2\right]}/Z + 1}$$
$$= \frac{1}{2^3 \pi^{3/2}} \frac{1}{\lambda_{\text{th}}^3} \frac{\tilde{\omega}^3}{\bar{\omega}^3} \int \frac{\beta^{3/2} \xi^{-3/2} 4\pi \xi^2 d\xi}{e^{\beta \Sigma_j \left[\xi + \frac{m}{2}\tilde{\omega}_j^2 x_j^2\right]}/Z + 1} , \qquad (4.190)$$

where  $\bar{\omega} \equiv (\omega_x \omega_y \omega_z)^{1/3}$  and  $\check{\omega} \equiv (\check{\omega}_x \check{\omega}_y \check{\omega}_z)^{1/3}$ .

$$n_{\rm ToF}(\mathbf{x},t) = \frac{1}{\lambda_{\rm th}^3} \frac{\check{\omega}^3}{\bar{\omega}^3} f_{3/2} \left( e^{\beta \mu - \frac{1}{2}\beta m \Sigma_j \check{\omega}_j^2 x_j^2} \right)$$
(4.191)

For long times-of-flight  $t \gg \omega^{-1}$ ,

$$n_{\rm ToF}(\mathbf{x},t) = \frac{1}{\lambda_{\rm th}^3} \frac{1}{\bar{\omega}^2 t^2} f_{3/2} \left( e^{\beta \left(\mu - m\mathbf{x}^2/2t^2\right)} \right) = \left(\frac{m}{\hbar t}\right)^3 \tilde{n}(m\mathbf{x}/t) .$$
(4.192)

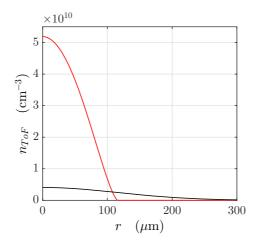


Figure 4.17: (code) Time-of-flight velocity distributions after  $T_{\text{ToF}} = 2 \text{ ms}$  of (red) a Li Fermi gas at T = 0 with vanishing initial spatial distribution [7] and (black) a thermal gas at  $T = T_{\text{F}}$ .

At low temperatures,

$$n_{\rm ToF}(\mathbf{x},t) = \left(\frac{m}{\hbar t}\right)^3 \frac{N}{K_{\rm F}^3} \frac{8}{\pi^2} \left(1 - \frac{(m\mathbf{x}/\hbar t)^2}{K_{\rm F}^2}\right)^{3/2}$$
(4.193)
$$= \left(\frac{m}{\hbar t}\right)^3 \frac{R_{\rm F}^3}{6\pi^2 \lambda} \left[1 - \left(\frac{R_{\rm F}m\mathbf{x}/\hbar t}{(48N\lambda)^{1/3}}\right)^2\right]^{3/2}$$

At high temperatures,

$$n_{\text{ToF}}(\mathbf{x},t) = \frac{1}{\lambda_{\text{th}}^3} \frac{1}{\bar{\omega}^2 t^2} f_{3/2} (e^{\beta(\mu - m\mathbf{x}^2/2t^2)})$$

$$\approx \frac{1}{\lambda_{\text{th}}^3} \frac{1}{\bar{\omega}^2 t^2} e^{\beta(\mu - m\mathbf{x}^2/2t^2)}$$

$$\approx \left(\frac{mk_{\text{B}}T}{2\pi\hbar^2}\right)^{3/2} \frac{1}{\bar{\omega}^2 t^2} N \left(\frac{\hbar\bar{\omega}}{k_{\text{B}}T}\right)^3 e^{-\beta m\mathbf{x}^2/2t^2} \approx N \frac{\bar{\omega}}{t^2} \left(\frac{m}{2\pi k_{\text{B}}T}\right)^{3/2} e^{-\beta m\mathbf{x}^2/2t^2}$$
(4.194)

A rms-width is,

$$\langle r_{\rm ToF}^2 \rangle = \int r^2 n_{\rm ToF}(\mathbf{x}, t) d^3 \mathbf{x}$$

$$= \frac{1}{\lambda_{\rm th}^3} \frac{\check{\omega}^3}{\bar{\omega}^3} \int r^2 f_{3/2} \left( e^{\beta \mu - \frac{1}{2}\beta m \Sigma_j \check{\omega}_j^2 x_j^2} \right) d^3 \mathbf{x}$$

$$= \frac{2}{m \check{\omega}_r^2 N} \int \frac{\varepsilon g(\varepsilon) d\varepsilon}{e^{\beta(\varepsilon - \mu)} + 1} = \frac{k_{\rm B} T}{m \check{\omega}_r^2} \frac{g_4(Z)}{g_3(Z)} .$$

$$(4.195)$$

This shows that the width of the flight-of-time distribution can simply be obtained from the spatial distribution by substituting  $\omega \to \omega/\sqrt{1 + \omega^2 t^2}$ . Of course this does not hold for condensed gases Bose.

Example 35 (Equipartition theorem): We find for harmonic traps,

$$E_{pot,1} = \frac{\int U(\mathbf{x}) w_{T,\mu}(\mathbf{x}, \mathbf{k}) d^3 \mathbf{x} d^3 \mathbf{k}}{\int w_{T,\mu}(\mathbf{x}, \mathbf{k}) d^3 \mathbf{x} d^3 \mathbf{k}} = \frac{1}{(2\pi)^3 N 2} \int \frac{m \omega^2 r^2 d^3 \mathbf{x} d^3 \mathbf{k}}{e^{\beta \left[\hbar^2 k^2 / 2m + m \omega^2 r^2 / 2 - \mu\right]} + 1}$$
  
$$= \frac{16}{\pi N \beta^4 \left(\hbar \omega\right)^3} \int \frac{u^4 v^2 du dv}{e^{u^2 + v^2} / Z + 1}$$
(4.196)  
$$= \frac{1}{(2\pi)^3 N 2m} \int \frac{\hbar^2 k^2 d^3 \mathbf{x} d^3 \mathbf{k}}{e^{\beta \left[\hbar^2 k^2 / 2m + m \omega^2 r^2 / 2 - \mu\right]} + 1} = \frac{\int \hbar^2 k^2 w_{T,\mu}(\mathbf{x}, \mathbf{k}) d^3 \mathbf{x} d^3 \mathbf{k}}{2m \int w_{T,\mu}(\mathbf{x}, \mathbf{k}) d^3 \mathbf{x} d^3 \mathbf{k}} = E_{kin,1}$$

This confirms the *equipartition theorem* for confined particles, which postulates,

$$E = E_{\rm kin} + E_{\rm pot} = 2E_{\rm kin}$$
 (4.197)

In flight time, however,  $E_{\rm pot}$  suddenly vanishes.

#### 4.4.4.4 Calibrating the number of atoms

Experimentally, to calibrate N, we can use either the measured value of  $\langle k^2 \rangle$  at T = 0, which gives  $\mu = E_{\rm F} = 4E/3$  and consequently,

$$N = \frac{32}{3} \left(\frac{\hbar^2 \langle k^2 \rangle}{6m\hbar\bar{\omega}}\right)^3 . \tag{4.198}$$

Or we determine the temperature  $T_g$  where the Boltzmann gas turns into a Fermi gas  $3\mu/4=3k_{\rm B}T_g,$ 

$$N = \frac{32}{3} \left(\frac{k_{\rm B} T_g}{\hbar \bar{\omega}}\right)^3 \,. \tag{4.199}$$

## 4.4.5 Density and momentum distribution for anharmonic potentials

## 4.4.5.1 Width of momentum distribution for anharmonic potentials

If the potential is non-harmonic, the widths of Fermi distributions must in general be calculated numerically. I.e. first  $\eta(\varepsilon)$  is determined by integrating for every value of  $\varepsilon$  the root  $\sqrt{\varepsilon - U(\mathbf{x})}$  over the entire volume, where  $U(\mathbf{x}) < \varepsilon$ , i.e. in the case of cylindrical symmetry,

$$\eta(\varepsilon) = \frac{(2m)^{3/2}}{2\pi\hbar^3} \int \sqrt{\varepsilon - U(r, z)} r dr dz . \qquad (4.200)$$

Second the chemical potential must also be calculated numerically from  $N = \int \eta(\epsilon) \left(e^{\beta(\varepsilon-\mu)} + 1\right)^{-1} d\varepsilon$  by minimizing the function,

$$o(Z) = \left|\beta N - \int \frac{\eta(x/\beta)dx}{e^x/Z + 1}\right| .$$
(4.201)

Finally, the *rms*-momentum width of a degenerate Fermi-gas is calculated from,

$$\frac{\langle k^2 \rangle}{k_{\rm F}^2} = \frac{E_1}{E_{\rm F}} = \frac{1}{NE_{\rm F}} \int \frac{\varepsilon \eta(\varepsilon) d\varepsilon}{e^{\beta(\varepsilon-\mu)} + 1} .$$
(4.202)

It is important to note that the temperature cannot be obtained from  $\hbar^2 \langle k^2 \rangle / 2m = 3Nk_{\rm B}T$  any more. Rather for a given  $\langle k^2 \rangle$  the parameter  $\beta$  in the integral (4.200) must be fitted to satisfy the equation.

Alternatively, we may assume a polynomial potential for which the density-ofstates can be described by  $\eta(\varepsilon) \propto \varepsilon^n$ . Then,

$$\frac{\langle k^2 \rangle}{k_{\rm F}^2} = \frac{1}{E_{\rm F}} \frac{\int \varepsilon \eta(\varepsilon) \left( e^{\beta(\varepsilon-\mu)} + 1 \right)^{-1} d\varepsilon}{\int \eta(\varepsilon) \left( e^{\beta(\varepsilon-\mu)} + 1 \right)^{-1} d\varepsilon} = \frac{T}{T_{\rm F}} \frac{(n+1)f_{n+2}(Z)}{f_{n+1}(Z)} , \qquad (4.203)$$

For a harmonic potential we recover the energy formula,

$$\frac{\langle k^2 \rangle}{k_{\rm F}^2} = \frac{3T}{T_{\rm F}} \frac{f_4(Z)}{f_3(Z)} , \qquad (4.204)$$

and for hot clouds the classical limit holds,

$$\frac{\langle k^2 \rangle}{k_{\rm F}^2} = \frac{n+1}{\beta E_{\rm F}} \,. \tag{4.205}$$

Must for a single dimension the value be divided by three?  $\hbar^2 \langle k_j^2 \rangle = 2m k_{\rm B} T f_4(Z) / f_3(Z)$ setting  $\varepsilon = \hbar^2 k^2 / m$ .

For a harmonic potential  $\eta(\varepsilon) \propto \varepsilon^2$  and for a linear potential  $\eta(\varepsilon) \propto \varepsilon^{7/2}$ . Intermediate values are possible for non isotropic traps, which are linear in some directions and harmonic in others, e.g. for a radially quadrupolar and axially harmonic trap, we expect  $\eta(\varepsilon) \propto \varepsilon^3$  and thus  $E = 4Nk_{\rm B}T$ . In general, we may have more complicated situations, where the trap becomes non-harmonic beyond a certain distance from the origin. In those cases, the density-of-states may be approximated by series,

$$\eta(\varepsilon) \propto \varepsilon^2 + \varkappa \varepsilon^3 , \qquad (4.206)$$

where  $\eta$  is a small parameter, so that,

$$\frac{\langle k^2 \rangle}{k_{\rm F}^2} = \frac{1}{E_{\rm F}} \frac{\int (\varepsilon^3 + \varkappa \varepsilon^4) (e^{\beta(\varepsilon-\mu)} + 1)^{-1} d\varepsilon}{\int (\varepsilon^2 + \varkappa \varepsilon^3) (e^{\beta(\varepsilon-\mu)} + 1)^{-1} d\varepsilon} = \frac{T}{T_{\rm F}} \frac{3f_4(Z) + 12\varkappa f_5(Z)}{f_3(Z) + 3\varkappa f_4(Z)} , \qquad (4.207)$$

which in the classical limit gives rise to energies  $E = 3..4Nk_{\rm B}T$  depending on the value of  $\varkappa$ .

Such effects must be considered when the time-of-flight method is used for temperatures measurements. For example, if we underestimate  $\eta(\varepsilon)$  by assuming a harmonic potential at all  $\varepsilon$ , although the potential is quadrupolar at large  $\varepsilon \gg k_{\rm B}T$ , we get a wrong estimate for the temperature  $T_{\rm wrng} = E/3Nk_{\rm B}$  instead of  $T_{\rm corr} = E/4Nk_{\rm B}$ .

#### 4.4.5.2 Width of the density distribution for anharmonic potentials

The result also permits to calculate the *rms* spatial width,

$$\sum_{j=1}^{3} \frac{m}{2} \omega_j^2 \langle x_j^2 \rangle = 3k_{\rm B} T \frac{f_4(Z)}{f_3(Z)} .$$
(4.208)

Let us for simplicity assume  $\omega_i = \omega_j$ . So in the classical limit,

$$\frac{\langle x_j^2 \rangle}{R_{\rm F}^2} = \frac{\langle \mathbf{x}^2 \rangle}{3R_{\rm F}^2} = \frac{E_1}{3E_{\rm F}} = \frac{1..1.3T}{T_{\rm F}} \ . \tag{4.209}$$

If the potential is non-harmonic, the widths of Fermi distributions must in general be calculated numerically. We may use the same results for the density-of-states and the chemical potential as for the momentum width calculations. Then,

$$\frac{\langle x_j^2 \rangle}{R_{\rm F}^2} = \frac{E_1}{3E_{\rm F}} = \frac{1}{3E_{\rm F}} \frac{\int \varepsilon \eta(\varepsilon) \left(e^{\beta(\varepsilon-\mu)} + 1\right)^{-1} d\varepsilon}{\int \eta(\varepsilon) \left(e^{\beta(\varepsilon-\mu)} + 1\right)^{-1} d\varepsilon} .$$
(4.210)

## 4.4.5.3 Momentum distribution for a classical gas

For high temperatures,  $T \to \infty$ , we should recover the ideal Boltzmann gas situation,  $f_{3/2} \to id$ ,

$$\tilde{n}_{T\to\infty}(\mathbf{k}) = \frac{1}{(2\pi)^3} \int \frac{4\pi\rho^2 d\rho}{e^{\beta\left[\varepsilon + m\omega_{\rm ho}^2\rho^2/2 - \mu\right]}} = \frac{1}{2\pi^2} e^{-\beta(\varepsilon-\mu)} \int e^{-\beta m\omega_{\rm ho}^2\rho^2/2} \rho^2 d\rho \quad (4.211)$$
$$= \left(\frac{1}{2\pi\beta m\omega_{\rm ho}^2}\right)^{3/2} e^{-\beta(\varepsilon-\mu)} = \lambda_{\rm th}^{-3} a_{\rm ho}^6 \ e^{\beta(\mu-\varepsilon)} \ .$$

Since the chemical potential satisfies the normalization,  $\int \tilde{n}_{T\to\infty}(\mathbf{k}) d^3\mathbf{k} = 1$ ,

$$\tilde{n}_{T\to\infty}(\mathbf{k}) = \left(\frac{1}{2\pi\beta m\omega_{\rm ho}^2}\right)^{3/2} N\left(\frac{\hbar\omega_{\rm ho}}{k_{\rm B}T}\right)^3 e^{-\beta\varepsilon} = N\sqrt{\frac{\hbar^2}{2\pi mk_{\rm B}T}}^3 e^{-\hbar^2k^2/2mk_{\rm B}T} .$$
(4.212)

This is easy to integrate by dimensions, so that,

$$\tilde{n}_{T\to\infty}(k_z) = \int_{-\infty}^{\infty} \int_{-\infty}^{\infty} \tilde{n}_{T\to\infty}(\mathbf{k}) dk_x dk_y = N \sqrt{\frac{\hbar^2}{2\pi m k_{\rm B} T}} e^{-\hbar^2 k_z^2/2m k_{\rm B} T} .$$
(4.213)

The rms-width of this distribution is,

$$\Delta k_z = \frac{\sqrt{mk_{\rm B}T}}{\hbar} \ . \tag{4.214}$$

## 4.4.6 Signatures for quantum degeneracy of a Fermi gas

Whether an atom is a *fermion* or a *boson* uniquely depends on its total spin. Halfinteger spin particles are fermions, integer spin particles are bosons. E.g. Rb atoms have in the ground state J = 1/2, I = 7/2, integer F, and are therefore bosons. Ca<sup>+</sup> ions have J = 1/2 and no hyperfine structure so that F is half-integer, and are therefore fermions. <sup>6</sup>Li has half-integer F and is a boson.

For a *composite particle* the quantum statistical nature may depend on the interaction strength of the partners. For weak interaction, e.g. Feshbach the total spins of the partners will couple to a total total spin, which determines the nature of the composite particle. A fermion pairing with a fermion or a boson pairing with a boson will be bosons. A fermion pairing with a boson will be a fermion. Composite trimers may be either bosonic or fermionic depending on the coupling scheme [43, 5, 19, 20, 27, 42].

#### 4.4.6.1 Optical density of a Fermi gas

With the local density of a Fermi gas,

$$n_{\rm loc} = \frac{k_{\rm F}^3}{3\pi^2} \tag{4.215}$$

the *optical density* is at T = 0,

$$\int \sigma n dy = \frac{8\sigma}{\pi^2} \frac{N}{R_{\rm F}^3} \int_{-R_{\rm F}}^{R_{\rm F}} \left( 1 - \frac{x^2 + y^2}{R_{\rm F}^2} - \frac{z^2}{Z_{\rm F}^2} \right)^{3/2} dy \qquad (4.216)$$
$$= \frac{8\sigma}{\pi^2} \frac{N}{R_{\rm F}^3} \left( 1 - \frac{x^2}{R_{\rm F}^2} - \frac{z^2}{Z_{\rm F}^2} \right)^{3/2} \int_{-R_{\rm F}}^{R_{\rm F}} \left( 1 - \frac{y^2}{R_{\rm F}^2 - x^2 - R_{\rm F}^2 z^2/Z_{\rm F}^2} \right)^{3/2} dy .$$

Writing  $a = R_{\rm F} / \sqrt{R_{\rm F}^2 - x^2 - R_{\rm F}^2 z^2 / Z_{\rm F}^2}$ ,

$$\int \sigma n dy = \frac{8\sigma}{\pi^2} \frac{N}{R_{\rm F}^2 a^4} \int_{-a}^{a} (1 - \tilde{y}^2)^{3/2} d\tilde{y}$$

$$= \frac{2\sigma}{\pi^2} \frac{N}{R_{\rm F}^2 a^4} \left(9a\sqrt{1 - a^2} - 2a^3\sqrt{1 - a^2} + 3\arcsin a\right) .$$
(4.217)

In the center, a = 1,

$$\int \sigma n dy = \frac{3N\sigma}{\pi R_{\rm F}^2} = \frac{9m\omega_r^2 N}{k_{\rm L}^2 E_{\rm F}} , \qquad (4.218)$$

such that for  $E_{\rm F} \simeq 1 \mu {\rm K}$  we expect  $n_{\rm loc} \simeq 4 \times 10^{12} {\rm ~cm^{-3}}$ .

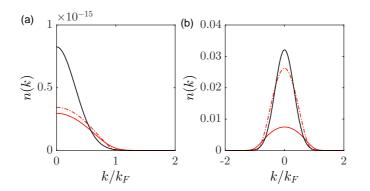


Figure 4.18: (code) (a) Radial momentum distribution and (b) distribution of momentum classes in the direction of  $k_z$  for a Fermi gas at  $T/T_{\rm F} = 0.2 \,\mu {\rm K}$  (red solid), a classical gas (black), and a Fermi gas at T = 0 (red dash-dotted).

## 4.4.6.2 'Pauli blocking' of sympathetic cooling

For a harmonic trap  $U = \mu B = m\omega^2 r^2$  the *rms*-radius of a thermal cloud,

$$r_{\rm rms} = \sqrt{\frac{2k_{\rm B}T}{m\omega_r^2}} = \sqrt{\frac{k_{\rm B}T}{\mu\partial_r^2 B}} , \qquad (4.219)$$

is independent on the atomic mass. This means that a Li and a Rb cloud in the same harmonic trap at the same temperature have the same radius. This ensures good overlap. E.g. at  $T = 10 \,\mu\text{K}$  assuming the Rb secular frequencies  $\omega_r \simeq 2\pi \times 300 \,\text{Hz}$ and  $\omega_z \simeq 2\pi \times 30 \,\text{Hz}$ , we expect  $r_{\rm rms} = 16 \,\mu\text{m}$  and  $z_{\rm rms} = 160 \,\mu\text{m}$ . However below the temperature  $0.5T_{\rm F}$ , which is  $T_{\rm F} \simeq 1 \,\mu\text{K}$  for  $N_{\rm F} = 10^4$ , the quantum pressure stops the reduction of the fermion cloud while cooling. This evtl. reduces the overlap with the boson cloud, disconnects the two clouds and stops the evaporative cooling. On the other hand, the interaction energy of the boson cloud also increases its size, when the Rb cloud approaches the critical temperature  $T_{\rm c} \simeq 0.6 \,\mu\text{K}$  for  $N_{\rm B} = 10^6$ .

The *Pauli blocking* of sympathetic cooling is a signature for the advent of quantum statistics [14, 21, 41]. It is due to a reduced mobility (or better reduced available phase space upon collisions) of the atoms and not to be confused with the prohibition of *s*-wave collisions due to the *Pauli exlusion principle*. Furthermore, elastic collisions are suppressed [13], because atoms cannot be scattered into occupied trap levels [28, 44, 23, 24].

#### 4.4.6.3 Superfluid suppression of sympathetic cooling

The fermions inside the bosonic cloud can be regarded as impurities. If they travel too slow, v < c, and if the condensed fraction is too large, the motion will be frictionless and thermalization stops. If they travel fast, quasiparticles are excited, which can be removed by evaporation. With the typical velocity of sound in the BEC  $c = \hbar\sqrt{16\pi na}/2m_{\rm B} \approx 2 \,\mathrm{mm/s}$ , or  $\frac{m}{2}c^2 \approx k_{\rm B} \times 20 \,\mathrm{nK}$ , we see that this is no real danger.

#### 4.4.6.4 Component separation

If the interspecies interaction h is stronger than the inter-bosonic interaction, the components may separate [39]. Otherwise a small fermionic cloud stays inside the BEC.

## 4.4.6.5 Excess energy modifies $2^{nd}$ moment

Independent on any model, just look deviation from Gaussian (interaction energy plays no role for the fermions). Also calculate the  $2^{nd}$  moment  $E = \int E_{kin}(k)n(k)dk$ , where n(k) is measured in time-of-flight and  $E_{kin} = \hbar^2 k^2/2m$ .

## 4.4.6.6 Modification of light scattering

The unavailability of final momentum states inhibits scattering in a similar way as the Lamb-Dicke effect. Forward scattering is suppressed, because all small momentum states are occupied. Furthermore, spontaneous emission is suppressed like in photonic band gaps. However, here it is rather an atomic momentum band gap. Could it be that because scattering is suppressed, in-situ images of fermions are hampered?

A condition for this effect to play a role is  $k_{\rm rec} \ll k_{\rm F}$ . For Li the temperature must be  $k_{\rm B}T_{\rm F} = \hbar^2 k_{\rm F}^2/2m = \hbar\bar{\omega}(6N)^{1/3} \gg \hbar^2 k_L^2/2m \approx k_{\rm B} \times 3\,\mu{\rm K}$ . I.e. we need quite large Fermi gases.

#### 4.4.6.7 Hole heating

Loss processes that remove particles from an atom trap leave holes behind in the single particle distribution if the trapped gas is a degenerate fermion system. The appearance of holes increases the temperature, because of an increase in the energy share per particle if cold particles are removed. Heating is significant if the initial temperature is well below the Fermi temperature. Heating increases the temperature to  $T > T_{\rm F}/4$  after half of the systems lifetime, regardless of the initial temperature. The *hole heating* has important consequences for the prospect of observing Cooper pairing in atom traps.

## 4.4.7 Fermi gas in reduced dimensions

In *n* dimensions with the energy  $\varepsilon = ap^s + br^t$  [36] we have to generalize the results of the last chapter,

$$N = g \frac{\Gamma\left(\frac{n}{s}+1\right) \Gamma\left(\frac{n}{t}+1\right)}{(2\hbar)^n a^{n/s} b^{n/t} \Gamma\left(\frac{n}{2}+1\right)^2} (k_{\rm B}T)^{n/s+n/t} f_{n/s+n/t}(z) .$$
(4.220)

This gives for a harmonic trap where  $\varepsilon = \frac{1}{2m}p^2 + \frac{m}{2}\omega^2r^2$  and with the spin degeneracy factor g = 1,

$$N = \left(\frac{k_{\rm B}T}{\hbar\omega}\right)^n f_n(z) . \tag{4.221}$$

The Fermi energy again follows from Sommerfeld's expansion,

$$E_{\rm F} = (n!N)^{1/n} \hbar \omega$$
 (4.222)

We now assume a 1D potential  $V = \frac{m}{2}\omega_z^2 r^2$  embedded in a 3D trap. A true 1D situation arises when the atoms occupy all low-lying axial levels with the lowest radial vibrational quantum number, i.e.  $E_{\rm F} \ll \hbar \omega_r$  which gives,

$$N \ll \frac{\omega_r}{\omega_z} \ . \tag{4.223}$$

Such quantum degenerate 1D fermion gases realize the so-called *Luttinger liquid*. One of the hallmarks of Luttinger liquids is *spin-charge separation*.

**Example 36** (*Estimations for 1D*): Let us consider a Fermi gas in a very elongated microtrap:  $\omega_r = \sqrt{\frac{87}{7}}2\pi \times 1.4 \text{ kHz}$  and  $\omega_z = \sqrt{\frac{87}{7}}2\pi \times 15 \text{ Hz}$  for Rb. With  $N_{\text{Li}} = 10^5$  the Fermi temperature is as high as  $T_{\text{F}} \simeq 5 \,\mu\text{K}$ . However we need  $N \ll 100$  to see 1D features. Assume  $\varepsilon = \frac{1}{2m}p^2 + \frac{m^2}{4}b^4r^4$ ,

$$N = \frac{1}{(\hbar b)^{n}} \frac{\Gamma\left(\frac{n}{4}+1\right)}{\Gamma\left(\frac{n}{2}+1\right)} (k_{\rm B}T)^{3n/4} f_{3n/4}(z)$$
$$E_{\rm F} \approx (\hbar b)^{4/3} \left( N \frac{\Gamma\left(\frac{n}{2}+1\right) \Gamma\left(\frac{3n}{4}+1\right)}{\Gamma\left(\frac{n}{4}+1\right)} \right)^{4/3n}$$

In 1D,

$$N = \frac{1.02}{\hbar b} (k_{\rm B}T)^{3/4} f_{3/4}(z)$$
  
$$E_{\rm F} \approx 0.87 (N\hbar b)^{4/3} .$$

#### 4.4.7.1 Fermi degeneracy

A completely analogous treatment to the Bose-gas yield for the case of fermion

$$E = \frac{3}{2} k_{\rm B} T N \left( 1 + 2^{-5/2} n \lambda_{\rm th}^3 \right) + \dots .$$
 (4.224)

Bosonic <sup>4</sup>He has a very different behavior than fermionic <sup>3</sup>He. It stays gaseous at very low temperatures and becomes a Fermi gas before becoming fluid. Fermi gases have a higher pressure then classically predicted.

Electrons in a solid are characterized by a high density and a low mass. Hence,  $n\lambda_{\rm th}^3 \approx 10^3$ . The interelectronic repulsion is canceled by atomic attraction, so that they may be considered an ideal gas. For the density-of-states we get the same formula as for bosons in a box multiplied with the factor 2 to account for the spin degree of freedom. Thus, from

$$N = \int_0^{E_{\rm F}} \rho f_{\rm FD} d\varepsilon , \qquad (4.225)$$

we derive the Fermi energy  $E_{\rm F} = \frac{\hbar^2}{8m} (3N/\pi V)^{(2/3)}$ . The free electron gas is deep in the Fermi regime, the classical statistics may only be used at temperatures above  $T > 10^5$  K. Hence the energy is temperature-independent and the heat capacity vanishes, *i.e.* the electron gas does not contribute to the heat capacity of a metal. It is only at very low temperatures of a few K, when the heat capacity of the atomic lattice drops due to the underlying bosonic statistics, that the electrons contribute.

Now, make the metallic box potential having a finite depth. An electron can then leave the metal, if it surmounts the *exit work*  $W = -V_{\min} - E_F \simeq 10 \text{ eV}$ , which is the difference between the potential depth and the Fermi energy. At high temperatures, the tail of the Fermi-Dirac distribution can leak into the unbound regime, which gives rise to *thermoionic emission*. This feature explains the existence of *contact potentials*: Metals with different W and  $E_F$  brought into contact exchange charges until their Fermi level is at same height.

## 4.4.8 Exercises

### 4.4.8.1 Ex: Li Fermi gas

Programs on Li Fermi gases.

## 4.5 Further reading

## 4.5.1 on quantum statistics

R. DeHoff, Thermodynamics in Material Science [ISBN]

H.B. Callen, *Thermodynamics* [ISBN]

C. Kittel, Introduction to Solid State Physics [ISBN]

A.R. West, Basic Solid State Chemistry [ISBN]

D. Mc Quarry, Statistical Thermodynamics [ISBN]

J. Walraven, Quantum gases [http]

G.T. Landi, Grand canonical ensemble [http]

## 4.5.2 on ideal quantum gases

V.S. Bagnato et al., Bose-Einstein Condensation in an External Potential [DOI]

D.A. Butts et al., Trapped Fermi gases [DOI]

R.J. Dodd et al., Two-gas description of dilute Bose-Einstein condensates at finite temperature [DOI]

## Chapter 5

## Appendices to 'Statistical Physics'

## 5.1 Quantities and formulas in statistical physics

## 5.1.1 Statistical formulas

Stirling's formula is,

$$\ln n! = n \ln n - n + O(\ln n) \quad \text{or} \quad n! \simeq \sqrt{2\pi n} n^n e^{-n} .$$
(5.1)

Note that  $O(\ln n) = \frac{\ln n + \ln 2\pi}{2\ln 2} + O(\frac{1}{n}).$ 

## 5.1.2 Polylogarithm

The polylogarithm (or Joncquière's function) is a function defined as,

$$Li_{\eta}(Z) \equiv \sum_{t=1}^{\infty} \frac{Z^{t}}{t^{\eta}} = \frac{1}{\Gamma(\eta)} \int_{0}^{\infty} \frac{x^{\eta-1} dx}{Z^{-1} e^{x} - 1} .$$
 (5.2)

It serves to express the Bose and Fermi functions used in quantum statistics,

$$g_{\eta}^{(\pm)}(Z) = \pm Li_{\eta}(\pm Z)$$
 . (5.3)

The upper sign holds for bosons, the lower for fermions.

## 5.1.2.1 Riemann zeta-function

The definition of the *Riemann zeta-function* is,

$$g_{\xi}(1) = \zeta(\xi) . \tag{5.4}$$

## 5.1.2.2 Bose/Fermi function

According to (5.3) the Bose-Fermi functions are given by,

$$g_{\xi}^{\pm}(Z) = \frac{1}{\Gamma(\xi)} \int_0^\infty \frac{x^{\xi-1} dx}{Z^{-1} e^x \mp 1} = \sum_{\ell=0}^\infty \frac{(\pm Z)^\ell}{\ell^{\xi}} , \qquad (5.5)$$

where the second equation represents an expansion. The derivative satisfies a useful relationship,

$$\frac{\partial g_{\xi}^{\pm}(Z)}{\partial Z} = \sum_{\ell=0}^{\infty} \frac{\partial}{\partial Z} \frac{(\pm Z)^{\ell}}{\ell^{\xi}} = \sum_{\ell=1}^{\infty} \frac{\pm (\pm Z)^{\ell-1}}{\ell^{\xi-1}} = \frac{1}{Z} \sum_{\ell=1}^{\infty} \frac{(\pm Z)^{\ell}}{\ell^{\xi-1}} = \frac{g_{\xi-1}^{\pm}(Z)}{Z} .$$
(5.6)

The relationship can also be derive via partial integration exploiting,

$$\frac{d}{dx}\frac{-Z}{Z^{-1}e^x + 1} = \frac{e^x}{(e^x/Z \mp 1)^2} .$$
(5.7)

We calculate,

$$\begin{aligned} \frac{\partial g_{\xi}^{\pm}(Z)}{\partial Z} &= \frac{1}{\Gamma(\xi)} \int_{0}^{\infty} \frac{-x^{\xi-1} \frac{\partial}{\partial Z} (Z^{-1} e^{x} \mp 1)}{(Z^{-1} e^{x} \mp 1)^{2}} dx = \frac{1}{Z^{2} \Gamma(\xi)} \int_{0}^{\infty} x^{\xi-1} \frac{e^{x}}{(Z^{-1} e^{x} \mp 1)^{2}} dx \end{aligned}$$
(5.8)  
$$&= \frac{x^{\xi-1} e^{x}}{(e^{x}/Z \mp 1)^{2}} \bigg|_{0}^{\infty} - \frac{1}{Z^{2} \Gamma(\xi)} \int_{0}^{\infty} (\xi - 1) x^{\xi-2} \frac{-Z}{Z^{-1} e^{x} \mp 1} dx \end{aligned}$$
$$&= 0 + \frac{1}{Z \Gamma(\xi - 1)} \int_{0}^{\infty} \frac{x^{\xi-2}}{Z^{-1} e^{x} \mp 1} dx = \frac{g_{\xi-1}^{\pm}(Z)}{Z} .$$

## 5.1.2.3 Sommerfeld expansion

Another useful relationship is the *Sommerfeld expansion*, which holds for Fermi functions,

$$\int_{0}^{\infty} \frac{\eta(x)dx}{e^{x-y}+1} = \int_{0}^{y} \eta(x)dx + \int_{0}^{\infty} \frac{\eta(y+x)^{\xi-1}dx}{e^{x}+1} - \int_{0}^{x} \frac{\eta(y-x)^{\xi-1}dx}{e^{x}+1} \qquad (5.9)$$
$$\approx \int_{0}^{y} \eta(x)dx + \frac{\pi^{2}}{6}\eta'(x) + \dots$$

holds for  $z \gg 1$  and yields,

$$f_{\xi}(e^{y}) \approx \frac{x^{\xi}}{\Gamma(\xi+1)} \left( 1 + \frac{\pi^{2}\xi(\xi-1)}{6x^{2}} + \frac{7\pi^{4}\xi(\xi-1)(\xi-2)(\xi-3)}{360x^{4}} + \dots \right) .$$
(5.10)

For small z both functions converge towards,

$$c_{\xi}(z) = \frac{1}{\Gamma(\xi)} \int_0^\infty \frac{x^{\xi-1} dx}{z^{-1} e^x} = c_{\xi-1}(z) = z .$$
 (5.11)

## 5.2 Special topic: Microcanonical ensembles

The *microcanonical ensemble* is used to represents the possible microstates of a mechanical system whose total energy E is exactly specified. The system is assumed to be isolated in the sense that it cannot exchange energy or particles with its environment, so that the energy of the system does not change with time. The primary macroscopic variables of the microcanonical ensemble are the total number of particles N in the system, the system's volume V, as well as the total energy E in the system.

In the microcanonical ensemble an equal probability  $\rho_{\rm mc}(E)$  is assigned to every microstate whose energy falls within a range centered at E. All other microstates are given a probability of zero. Since the probabilities must add up to 1, the probability is the inverse of the number of microstates W within the range of energy,

$$\rho_{\rm mc} = W^{-1} \ . \tag{5.12}$$

The range of energy  $\Delta E$  is then reduced in width until it is infinitesimally narrow, still centered at E. The microcanonical ensemble is obtained in the limit of this process. For a given mechanical system (fixed N, V) and a given range of energy, the uniform distribution of probability  $\rho_{\rm mc}$  over microstates maximizes the ensemble average  $-\langle \ln \rho_{\rm mc} \rangle$ .

## 5.2.1 Density of states

We consider an isolated system with N particles and energy E in a volume V. By definition, such a system exchanges neither particles nor energy with the surroundings. The assumption, that thermal equilibrium implies that the distribution function  $\rho_{\rm mc}(q,p)$  of the system is a function of its energy <sup>1</sup>,

$$\rho_{\rm mc}(r,p) = \rho(H(r,p)) \quad , \quad \frac{d}{dt}\rho_{\rm mc}(r,p) = \frac{\partial\rho}{\partial H}\dot{E} \equiv 0 , \qquad (5.13)$$

leads to to a constant  $\rho_{\rm mc}(r, p)$ , which is manifestly consistent with the ergodic hypothesis and the postulate of a priori equal probabilities, i.e. a uniform distribution of microstates.

Now, we consider a small but finite energy shell  $[E, E + \Delta E]$  close to the energy surface. The microcanonical ensemble is then defined by,

$$\rho_{\rm mc}(r,p) = \frac{1}{W(E,V,N)} f(\frac{H(r,p)-E}{\Delta E}) \quad \text{with} \quad f(x) = \theta(\frac{1}{2} - |x|) \ . \tag{5.14}$$

In this expression,

$$W(E, V, N) = \int_{2|H(r,p)-E|<\Delta E} d^{3N} r d^{3N} p$$

$$\stackrel{\Delta E \to 0}{\longrightarrow} \int \delta(E - H(r,p)) \Delta E d^{3N} r d^{3N} p \equiv \eta(E) \Delta E$$
(5.15)

is the phase space volume occupied by the microcanonical ensemble, that is, the volume of the shell bounded by the two energy surfaces with energies E and  $E + \Delta E$ . The dependence on the spatial volume V comes from the limits of the integration over  $dr_i$ ,

$$\eta(E) \equiv \int \delta(E - H(r, p)) d^{3N} r d^{3N} p . \qquad (5.16)$$

<sup>&</sup>lt;sup>1</sup>See e.g. Lecture by C. Gros.

## 5.2.2 Entropy

The expectation value of a classical observable O(q, p) can be obtained by averaging over the probability density  $\rho(q, p)$  of the microcanonical ensemble,

$$\langle O \rangle = \int \rho_{\rm mc}(r,p) O(r,p) d^{3N} r d^{3N} p = \frac{1}{W(E,V,N)} \int_{2|H(r,p)-E| < \Delta E} O(r,p) d^{3N} r d^{3N} p \ .$$
(5.17)

The entropy can, however, not be obtained as an average of a classical observable. It is instead a function of the overall number of available states.

The entropy is, according to **Boltzmann's postulate**, proportional to the logarithm of the number of available states included in the phase space volume W,

$$S = k_{\rm B} \ln \frac{W(E, V, N)}{W_0(N)} .$$
 (5.18)

Note that the normalization constant  $W_0(N)$  introduced above cancels the dimensions of W(E, V, N). Also, the number of particles N being one of the fundamental thermodynamic variables, the functional dependence of  $W_0(N)$  on N is important. Let us now discuss the ramification of this postulate.

## 5.2.2.1 Incompleteness of classical statistics

Importantly,  $W_0(N)$  cannot correctly be derived within classical statistics. In quantum statistics we will derive later,

$$W_0(N) = h^{3N} N! {.} {(5.19)}$$

We consider this value also for classical statistics, noting that the factor  $h^{3N}$  defines the reference measure in phase space and that N! is the counting factor for states obtained by permuting particles supposed to be indistinguishable. Even though one may be in a range of temperature and density where the motion of molecules can be treated to a very good approximation by classical mechanics, one cannot go so far as to disregard the essential indistinguishability of the molecules; one cannot observe and label individual atomic particles as though they were macroscopic billiard balls.

We will discuss later the Gibbs paradox, which arises when one regards the constituent particles as distinguishable. In this case there would be no factor N! in  $W_0(N)$ .

### 5.2.2.2 Entropy as an expectation value

We rewrite the definition (5.18) of the entropy as,

$$S = -k_{\rm B} \int_{2|H(r,p)-E| < \Delta E} \rho_{\rm mc}(r,p) \ln[W_0(N)\rho_{\rm mc}(r,p)] d^{3N} r d^{3N} p , \qquad (5.20)$$

where we have used that  $\rho_{\rm mc}(q,p) = W(E,V,N)^{-1}$  within the energy shell and that

$$\int \rho_{\rm mc}(r,p) d^{3N} r d^{3N} p = \frac{1}{W(E,V,N)} \int_{2|H(r,p)-E|<\Delta E} d^{3N} r d^{3N} p = 1 .$$
 (5.21)

We hence have  $^{2}$ ,

$$S = -k_{\rm B} \ln \langle W_0(N)\rho(r,p) \rangle . \qquad (5.22)$$

#### 5.2.2.3 Thermodynamic consistency of the entropy definition

Since we have introduced the entropy definition in an ad-hoc way, we need to convince ourselves that it describes the thermodynamic entropy as a state function. The entropy must therefore fulfill the requirements of (1) additivity, (2) consistency with the definition of the temperature, (3) consistency with the second law of thermodynamics, and (4) adiabatic invariance.

(1) Additivity, Gibbs' paradox. The classical Hamiltonian  $H(r, p) = H_{kin}(p) + H_{int}(r)$  is the sum of the kinetic energy and of the particle-particle interaction. The condition,

$$E < H_{\rm kin}(p) + H_{\rm int}(r) < E + \Delta E \tag{5.23}$$

limiting the available phase space volume W(E, V, N) on the energy shell, as defined by (5.15) could then be fulfilled by a range of combinations of  $H_{\rm kin}(p)$  and  $H_{\rm int}(r)$ .

The law of large numbers, which we will discuss in Sec. 5.2.5, implies however that both the kinetic and the interaction energies take well defined values for large particle numbers N.

The interaction between particles involves only pairs of particles, with the remaining  $N-2 \simeq N$  particles moving freely within the available volume V. This consideration suggest together with an equivalent argument for the kinetic energy that the phase space volume of the energy shell scales like

$$\int_{E < H(r,p) < E + \Delta E} d^{3N} r d^{3N} p = W(E, V, N) \sim V^N w^N(E/N, V/N) .$$
 (5.24)

We will verify this relation in Sec. 5.2.5 for the classical ideal gas. This assumption may not hold in the presence of long range interactions.

Using scaling relation (5.24) for the volume of the energy shell and the assumption that  $W_0(N) = h^{3N}N!$  we then find that the entropy defined by (5.18) is extensive,

$$S = k_{\rm B} \ln \frac{V^N w^N(E, V, N)}{h^{3N} N!} = k_{\rm B} N \left( \ln \frac{V}{N} \frac{w}{h^3} + 1 \right) \equiv k_{\rm B} N s(E/N, V/N) ,$$
(5.25)

where we have used the Stirling formula (5.1). The extensivity of the entropy result in (5.25) from the fact that  $V^N/N! \simeq (V/N)^N$ . Without the factor N! in  $W_0(N)$ , which is however not justifiable within classical statistics, the entropy would not be extensive. This is the *Gibbs paradox*.

<sup>&</sup>lt;sup>2</sup>The entropy coincides hence with Shannon's information-theoretical definition of the entropy, apart from the factors  $k_{\rm B}$  and  $W_0(N)$ .

Two subsystems with particle numbers  $N_1$  and  $N_2$  have identical thermodynamic properties, if their intensive variables are the same, via temperature T, pressure P, particle density N/V, and energy density E/N [see illustration in Fig. 5.1(a)]. It then follows directly from (5.25) that,

$$S(E, V, N) = k_{\rm B}(N_1 + N_2)s(E/N, V/N) = S(E_1, V_1, N_1) + S(E_2, V_2, N_2) .$$
(5.26)

That is, in the case of *identical thermodynamic states the entropy is additive*.

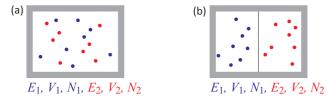


Figure 5.1: (a) Two subsystems sharing the same volume. (b) Two subsystems in thermal contact.

Two systems defined by  $E_1, V_1, N_1$  and respectively  $E_2, V_2, N_2$  in thermal contact may allow energy such that the total energy  $E = E_1 + E_2$  is constant [see illustration in Fig. 5.1(b)]. For the argument of the entropy we have then,

$$\frac{W(E,V,N)}{W_0(N)} = \sum_{E_1} \frac{W(E_1,V_1,N_1)}{W_0(N_1)} \frac{W(E-E_1,V_2,N_2)}{W_0(N_2)} .$$
(5.27)

The law of large numbers tells us that the right-hand-side is sharply peaked at its maximum value  $E_1 = E_{\text{max}}$  and that the width of the peak has a width scaling with  $\sqrt{E_{\text{max}}}$ . We hence have,

$$S(E_{\max}) < S(E, N, V) < k_{\rm B} \ln \sqrt{E_{\max}} + S(E_{\max})$$
, (5.28)

where the first inequality is due to the fact that a single term is smaller than the sum of positive terms. The second inequality in (5.28) results when when one replaces the sum on the r.h.s. of (5.27) by the product of the width  $\sqrt{E_{\text{max}}}$ of the peak and its height. We have defined in (5.28)

$$S(E_{\max}) = k_{\rm B} \ln \frac{W(E_{\max}, V_1, N_1)}{W_0(N_1)} \frac{W(E - E_{\max}, V_2, N_2)}{\Gamma_0(N_2)} , \qquad (5.29)$$

from which follows that the entropy for two systems in thermal contact is additive  $S(E, V, N) = S(E_1, V_1, N_1) + S(E_2, V_2, N_2)$ . Note that the entropy  $S(E_{\max})$  is extensive and that the term  $\sim \ln(E_{\max})$  in (5.28) is hence negligible in the thermodynamic limit  $N \to \infty$ .

(2) Consistency with the definition of the temperature. Two systems with entropies  $S_1 = S(E_1, V_1, N_1)$  and  $S_2 = S(E_2, V_2, N_2)$  in thermal contact may exchange energy in the form of heat, with the total entropy,

$$0 = dS = \frac{\partial S_1}{\partial E_1} dE_1 + \frac{\partial S_2}{\partial E_2} dE_1 \quad , \quad dE_1 = -dE_2 , \quad (5.30)$$

becoming stationary at equilibrium. Note that the total energy  $E_1 + E_2$  is constant. The equilibrium condition (5.30) implies that there exists a quantity T, denoted temperature, such that

$$\frac{\partial S_1}{\partial E_1} = \frac{1}{T} = \frac{\partial S_2}{\partial E_2} . \tag{5.31}$$

The possibility to define the temperature, as above, is hence a direct consequence of the conservation of the total energy. From the microcanonical definition of the entropy one only needs that the entropy is a function only of the internal energy, via the volume  $\Gamma(E, V, N)$  of the energy shell, and not of the underlying microscopic equation of motion.

(3) Consistency with the second law of thermodynamics. The statistical entropy defined by (5.18) need to satisfy the second law of thermodynamics saying that, 'if an isolated system undergoes a process between two states at equilibrium, the entropy of the final state cannot be smaller than that of the initial state.'

Both the energy E and the number of particle N stay constant during a *free* expansion, defined by the absence of external heat transfer,

$$\delta Q = 0 . \tag{5.32}$$

According to (5.24), the phase space volume W(E, V, N) of the energy shell increases when the volume increases from  $V_i$  to  $V_f$ . Since according to (5.18) the entropy increases with the phase space volume, while the normalization factor  $W_0(N)$  remains constant, we have <sup>3</sup>,

$$S(E, V_{\rm f}, N) > S(E, V_{\rm i}, N)$$
 . (5.33)

(4) Thickness of the energy shell. The definition of the entropy (5.18) involves the volume in state space W(E, V, N) of a shell of width  $\Delta E$  centered around the energy E. It seems therefore that the entropy  $S = S_{\Delta E}(E, V, N)$  depends on an unspecified parameter  $\Delta E$ . The question then arises whether the entropy then not uniquely specified.

For small  $\Delta E$  we may use the approximation

$$W(E, V, N) \simeq \eta(E) \Delta E$$
, (5.34)

where  $\eta(E)$  is the density of states, as defined previously in (5.16). In order to decide whether a given  $\Delta E$  is small or large, we compare it to some *reference* energy  $\Delta E_0$ . One may take e.g.  $\Delta E_0 \sim k_{\rm B}T$ , which corresponds in order of magnitude to the thermal energy of an individual particle.

The entropy involves the logarithm of W(E, V, N),

$$\ln \frac{W(E, V, N)}{W_0} = \ln \frac{\eta(E)\Delta E\Delta E_0}{W_0\Delta E_0} = \underbrace{\ln \frac{\eta(E)\Delta E_0}{W_0}}_{\propto N} + \ln(\Delta E/\Delta E_0) , \quad (5.35)$$

<sup>&</sup>lt;sup>3</sup>Dynamical constraints (viz bouncing from the wall) are mitigated when the volume is increased. The second law is *equivalent* to saying that the entropy rises when dynamical constraints are eliminated.

where we have taken care that the arguments of the logarithms are dimensionless. The key insight resulting from this representation is that the exact value of both  $\Delta E$  and  $\Delta E_0$  is irrelevant in the *thermodynamic limit*  $N \to \infty$  as long as <sup>4</sup>,

$$|\ln(\Delta E/\Delta E_0)| \ll N . \tag{5.36}$$

We may also consider the limit of large  $\Delta E$  to the extend that we may substitute the phase space volume W(E, V, N) of the energy shell by the phase space volume of the sphere,

$$\Phi(E) \equiv \sum_{E} W(E) = \int_{0}^{E} \eta(E) dE . \qquad (5.37)$$

Now, the volume and surface of a phase space sphere with radius R of dimension 3N scale respectively like  $R^{3N}$  and  $R^{3N-1}$  (see Eq. (5.48) below). This scaling leads to,

$$\ln \Phi(E) \sim \ln R^{3N} = 3N \ln R \tag{5.38}$$

$$\ln W(E, V, N) \sim \ln R^{3N-1} \Delta = (3N-1) \ln R + \ln \Delta \sim 3N \ln R \sim 3N \ln R .$$
(5.39)

Hence,

$$\ln W(E, V, N) \simeq \ln \Phi(E) , \qquad (5.40)$$

where we have disregarded the normalization factor  $W_0$ , did not perform here an analysis of the units involved, and neglected in particular the reference energy  $\Delta_0$ .

## 5.2.3 Calculating with the microcanonical ensemble

In order to perform calculations in statistical physics one proceeds through the following steps:

- 1. Formulation of the Hamilton function  $H(r,p) = H(r_1, ..., r_{3N}, p_1, ..., p_{3N}, z)$ , where z is some external parameter, e.g. volume V. H(r,p) specifies the microscopic interactions.
- 2. Determination of the phase space W(E, V, N) and calculation of the density of states,

$$\rho(E, V, N) = \int d^{3N}r \int d^{3N}p \delta(E - H(r, p)) .$$
 (5.41)

3. Calculation of the entropy from the volume  $\Phi(E)$  of the energy sphere via

$$S(E, V, N) = k_{\rm B} \ln \frac{\Phi(E)}{W_0}$$
 (5.42)

<sup>&</sup>lt;sup>4</sup>In quantum statistics this condition is ensured by energy quantization.

#### 5.2. SPECIAL TOPIC: MICROCANONICAL ENSEMBLES

4. Calculation of P, T, and  $\mu$ ,

$$\frac{1}{T} = \left(\frac{\partial S}{\partial E}\right)_{V,N} \quad , \quad -\frac{\mu}{T} = \left(\frac{\partial S}{\partial N}\right)_{E,V} \quad , \quad \frac{P}{T} = \left(\frac{\partial S}{\partial V}\right)_{E,N} \quad . \tag{5.43}$$

5. Calculation of the internal energy,

$$E = \langle H \rangle = E(S, V, N) . \tag{5.44}$$

6. Calculation of other thermodynamic potentials and their derivatives by application of the Legendre transformation,

$$F(T, V, N) = E - TS$$

$$H(S, P, N) = E + PVG(T, P, N) = E + PV - TS .$$
(5.45)

7. One can calculate other quantities than the thermodynamic potentials, for instance, probability distribution functions of certain properties of the system, e.g., momenta/velocity distribution functions. If the phase space density of a system of N particles is given by,

$$\rho_{\rm mc}(r,p) = \rho_{\rm mc}(\mathbf{r}_1,...,\mathbf{r}_N,\mathbf{p}_1,...,\mathbf{p}_N) , \qquad (5.46)$$

then the probability of finding particle i with momentum  $\mathbf{p}$  is,

$$\rho_{i,\mathrm{mc}(\mathbf{p})} = \langle \delta(\mathbf{p} - \mathbf{p}_i) \rangle$$

$$= \int d^3 q_1 ... d^3 q_N d^3 p_1 ... d^3 p_N \rho_{\mathrm{mc}}(\mathbf{r}_1, ..., \mathbf{r}_N, \mathbf{p}_1, ..., \mathbf{p}_i, ..., \mathbf{p}_N) \delta(\mathbf{p} - \mathbf{p}_i) .$$
(5.47)

Example 37 (Hyperspheres): Let us calculate for later purposes the volume,

$$\Omega_n(R) = \int_{\sum_{i=1}^n x_i^2 < R^2} d^n x = R^n \Omega_n(1)$$
(5.48)

of a hypersphere of n dimensions and radius R. We notice that the volume  $\Omega_n(1)$  of the sphere with unity radius enters the determinant of the Jacobian when transforming *Euclidean to spherical coordinates* via,

$$d^{n}x = dx_{1}...dx_{n} = \Omega_{n}(1)nR^{n-1}dR .$$
(5.49)

This transformation is valid if the integrand depends exclusively on the radius  $R. \label{eq:R}$ 

In order to evaluate (5.48) we make use of the fact that we can rewrite the *Gaussian integral*,

$$\int_{\mathbb{R}^3} e^{-(x_1^2 + \dots + x_N^2)} dx_1 \dots dx_n = \pi^{n/2}$$
(5.50)

as

$$\pi^{n/2} = \int_0^\infty e^{-R^2} \Omega_n(1) n R^{n-1} dR$$

$$= n \Omega_n(1) \int_0^\infty e^{-y} y^{(n-1)/2} \frac{dy}{2\sqrt{y}} = \frac{n}{2} \Omega_n(1) \int_0^\infty e^{-y} y^{n/2-1} dy ,$$
(5.51)

where we have used  $\sum_{i} x_{i}^{2} = R^{2} \equiv y$  and 2RdR = dy. With the definition,

$$\Gamma(z) = \int_0^\infty x^{z-1} e^{-x} dx , \qquad (5.52)$$

of the  $\Gamma$ -function, comparing (5.50) and (5.50) we obtain,

$$\Omega_n(1) = \frac{\pi^{n/2}}{(n/2)\Gamma(n/2)} .$$
(5.53)

Note that we evaluated the volume of a hypersphere for formally dimensionless variables  $x_i$ .

## 5.2.4 Classical ideal gas

We consider now the steps given in the last section in order to analyze an ideal gas of N particles in a volume V, defined by the Hamilton function,

$$H(r,p) = \sum_{i=1}^{N} \frac{\mathbf{p}_{i}^{2}}{2m} , \qquad (5.54)$$

where m is the mass of the particles.

We will make use of (5.40), namely that the volume W(E, V, N) of the energy shell  $E < H < E + \Delta E$  can be replaced by the volume of the energy sphere,

$$\Phi(E) = \iint_{\sum_{i=1}^{N} p_i^2 \le 2mE} d^{3N} r d^{3N} p = V^N \int_{\sum_{i=1}^{N} p_i^2 \le 2mE} d^{3N} r = V^N W_{3N}(\sqrt{2mE}) ,$$
(5.55)

when it comes to calculating the entropy in the thermodynamic limit. We have identified the last integral in (5.55) as the volume of a 3N-dimensional sphere with radius  $\sqrt{2mE}$ . Using (5.48) and (5.51),

$$W_{3N}(\sqrt{2mE}) = \sqrt{2mE}^{3N} W_{3N}(1)$$
 with  $W_{3N}(1) = \frac{\pi^{3N/2}}{(3N/2)\Gamma(3N/2)}$ , (5.56)

we obtain,

$$\Phi(E) = V^N W_{3N}(1) \sqrt{2mE}^{3N} .$$
(5.57)

#### 5.2.4.1 Entropy

Using (5.57) we find,

$$S(E, V, N) = k_{\rm B} \ln \frac{\Phi(E)}{h^{3N} N!} = k_{\rm B} \ln \frac{V^N W_{3N}(1) \sqrt{2mE}^{3N}}{h^{3N} N!}$$
(5.58)

for the entropy of a classical gas. It is easy to check, that the argument of the logarithm is dimensionless as it should be.

For large  $N \gg 1$ , one may use the Stirling formula (5.1), to expand the  $\Gamma$ -function for integer argument as,

$$\ln \Gamma(N) = \ln(N-1)! \simeq (N-1)\ln(N-1) - (N-1) \simeq N\ln N - N , \qquad (5.59)$$

in order to simplify the expression for S(E, V, N). Using (8.19) we perform the following algebraic transformations to  $W_{3N}(1)$ ,

$$\ln W_{3N}(1) = \ln \frac{\pi^{3N/2}}{(3N/2)\Gamma(3N/2)} = \frac{3N}{2}\ln \pi - \left[\frac{3N}{2}\ln \frac{3N}{2} - \frac{3N}{2}\right]$$
(5.60)  
=  $N\left[\left(\frac{2\pi}{3N}\right)^{3/2} + \frac{3}{2} + O\left(\frac{\ln N}{N}\right)\right].$ 

We insert this expression in Eq. (5.58) and obtain,

$$S = k_{\rm B} N \left[ \ln \frac{B(2mE)^{3/2}}{h^3} + \ln \left( \frac{2\pi}{3N} \right) + \frac{3}{2} - \underbrace{(\ln N - 1)}_{\ln N!/N} \right] .$$
(5.61)

Rewriting (5.61) as,

$$S = BN \left\{ \ln \left[ \left( \frac{4\pi mE}{3h^2 N} \frac{V}{N} \right)^{3/2} \right] + \frac{5}{2} \right\}$$
(5.62)

we obtain the *Sackur-Tetrode equation*.

Now we can differentiate the Sackur-Tetrode equation to obtain the *caloric equation of state* (??) for the ideal gas,

$$\frac{1}{T} = \left(\frac{\partial S}{\partial E}\right)_{V,N} = Nk_{\rm B}\frac{3}{2}\frac{1}{E} \quad , \quad E = \frac{3}{2}Nk_{\rm B}T \; , \tag{5.63}$$

as well as the *thermal equation of state* for the ideal gas,

$$\frac{P}{T} = \left(\frac{\partial S}{\partial V}\right)_{E,T} = \frac{k_{\rm B}N}{V} \quad , \qquad PV = Nk_{\rm B}T \; . \tag{5.64}$$

**Example 38** ('Classical' Sackur-Tetrode equation): Note that, if we hadn't considered the factor N! when working out the entropy, then one would obtain,

$$S_{\text{classical}} = k_{\text{B}} N \left\{ \ln \left[ \left( \frac{4\pi mE}{3h^2 N} V \right)^{3/2} \right] + \frac{3}{2} \right\} , \qquad (5.65)$$

With this definition, the entropy is non-additive, i.e.,

$$S(E, V, N) \neq Ns(\frac{E}{N}, \frac{V}{N})$$
, (5.66)

as mentioned previously. This was realized by  $Gibbs \ paradox$ , who introduced the factor N! and attributed it to the fact that the particles are indistinguishable.

## 5.2.5 Quantum statistics

The quantum mechanics the microcanonical density operator and partition function are given by,

$$\hat{\rho}_{\rm mc} = \frac{1}{\Xi_{\rm mc}} \sum_{k} |\psi_k\rangle f(\frac{E-\varepsilon_k}{\Delta E}) \langle\psi_k| 
\Xi_{\rm mc} = \sum_{k} f(\frac{E-\varepsilon_k}{\Delta E}) \quad \text{with} \quad f(x) = \theta(\frac{1}{2} - |x|)$$
(5.67)

### 5.2.5.1 Applicability

Because of its connection with the elementary assumptions of equilibrium statistical mechanics (particularly the postulate of a priori equal probabilities), the microcanonical ensemble is an important conceptual building block in the theory and is sometimes considered to be the fundamental distribution of equilibrium statistical mechanics. It is also useful in some numerical applications, such as molecular dynamics. On the other hand, most nontrivial systems are mathematically cumbersome to describe in the microcanonical ensemble, and there are also ambiguities regarding the definitions of entropy and temperature. For these reasons, other ensembles are often preferred for theoretical calculations.

The applicability of the microcanonical ensemble to real-world systems depends on the importance of energy fluctuations, which may result from interactions between the system and its environment as well as uncontrolled factors in preparing the system. Generally, fluctuations are negligible if a system is macroscopically large, or if it is manufactured with precisely known energy and thereafter maintained in near isolation from its environment. In such cases the microcanonical ensemble is applicable. Otherwise, different ensembles are more appropriate, such as the canonical ensemble (fluctuating energy) or the grand canonical ensemble (fluctuating energy and particle number).

### 5.2.5.2 Phase transitions and thermodynamic analogies

Under their strict definition, phase transitions correspond to non-analytic behavior in the thermodynamic potential or its derivatives. Using this definition, phase transitions in the microcanonical ensemble can occur in systems of any size. This contrasts with the canonical and grand canonical ensembles, for which phase transitions can occur only in the thermodynamic limit– i.e. in systems with infinitely many degrees of freedom. Roughly speaking, the reservoirs defining the canonical or grand canonical ensembles introduce fluctuations that 'smooth out' any non-analytic behavior in the free energy of finite systems. This smoothing effect is usually negligible in macroscopic systems, which are sufficiently large that the free energy can approximate non-analytic behavior exceedingly well. However, the technical difference in ensembles may be important in the theoretical analysis of small systems.

The volume entropy  $S_{\text{vol}}$  and associated temperature  $T_{\text{vol}}$  form a close analogy to thermodynamic entropy and temperature. It is possible to show exactly that,

$$dE = T_{\rm vol} dS_{\rm vol} - \langle P \rangle dV , \qquad (5.68)$$

where  $\langle P \rangle$  is the ensemble average pressure, as expected for the first law of thermodynamics. A similar equation can be found for the surface entropy and its associated temperature  $T_{sur}$ , however the 'pressure' in this equation is a complicated quantity unrelated to the average pressure.

The microcanonical  $T_{\rm vol}$  and  $T_{\rm sur}$  are not entirely satisfactory in their analogy to temperature. Outside of the thermodynamic limit, a number of artefacts occur.

• Nontrivial result of combining two systems: Two systems, each described by an independent microcanonical ensemble, can be brought into thermal contact and be allowed to equilibriate into a combined system also described by a microcanonical ensemble. Unfortunately, the energy flow between the two systems cannot be predicted based on the initial T's. Even when the initial T's are equal, there may be energy transferred. Moreover, the T of the combination is different from the initial values. This contradicts the intuition that temperature should be an intensive quantity, and that two equal-temperature systems should be unaffected by being brought into thermal contact.

- Strange behavior for few-particle systems: Many results, such as the microcanonical equipartition theorem acquire a one- or two-degree of freedom offset when written in terms of  $T_{\rm sur}$ . For a small systems this offset is significant, and so if we make  $S_{\rm sur}$  the analogue of entropy, several exceptions need to be made for systems with only one or two degrees of freedom.
- Spurious negative temperatures: A negative  $T_{\rm sur}$  occurs whenever the density of states decreases with energy. In some systems the density of states is not monotonic in energy, and so  $T_{\rm sur}$  can change sign multiple times as the energy is increased. The preferred solution to these problems is to avoid using the microcanonical ensemble. In many realistic cases a system is thermostatted to a heat bath so that the energy is not precisely known. Then, a more accurate description is the canonical ensemble or grand canonical ensemble, both of which have complete correspondence to thermodynamics.

## 5.2.6 Exercises

## 5.2.6.1 Ex: Ideal gas in a uniform gravitational field in the microcanonical description

Calculate the microcanonical phase space volume, the velocity distribution, and the kinetic temperature explicitly for an ideal gas in a uniform gravitational field.

## Bibliography

- V. S. Bagnato, G. P. Lafyatis, A. G. Martin, E. L. Raab, R. N. Ahmad-Bitar, and D. E. Pritchard, *Continuous stopping and trapping of neutral atoms*, Phys. Rev. Lett. 58 (1987), 2194.
- [2] V. S. Bagnato, D. E. Pritchard, and D. Kleppner, Bose-Einstein condensation in an external potential, Phys. Rev. A 35 (1987), 4354, DOI.
- [3] Vanderlei S. Bagnato, Simple calculation of the spatial evolution of atoms in a trap during occurance of Bose-Einstein condensation, Phys. Rev. A 54 (1996), 1726, DOI.
- [4] Satyendra N. Bose, Plancks Gesetz und Lichtquantenhypothese, Z. Phys. 26 (1924), 178.
- [5] T. Bourdel, J. Cubizolles, L. Khaykovich, K. M. F. Magalhaes, S. J. J. M. F. Kokkelmans, G. V. Shlyapnikov, and C. Salomon, *Measurement of the interaction energy near a Feshbach resonance in a <sup>6</sup>li Fermi gas*, Phys. Rev. Lett. **91** (2003), 020402, .
- [6] I. N. Bronstein and K. A. Semandjajew, *Taschenbuch der mathematik*, Thun und Franfurt, Main, 1978, ISBN.
- [7] D. A. Butts and D. S. Rokhsar, *Trapped Fermi gases*, Phys. Rev. A 55 (1997), 4346, DOI.
- [8] E. A. Cornell, Very cold indeed: The nanokelvin physics of Bose-Einstein condensation, J. Res. Natl. Inst. Stand. Tech. 101 (1996), 419.
- [9] Ph. W. Courteille, V. S. Bagnato, and V. I. Yukalov, Bose-Einstein condensation of trapped atomic gases, Laser Phys. 11 (2001), 659–800.
- [10] F. J. P. Cuevas, Aspects of hybrid confinement for a Bose-Einstein condensate: Global pressure and compressibility, Ph.D. thesis, Universidade de São Paulo, 2013, .
- [11] S. R. de Groot, G. J. Hooyman, and C. A. Ten Deldam, Proc. R. Soc. Lond. A 203 (1950), 266.
- [12] R. DeHoff, Thermodynamics in material science, Taylor Francis, 2006, ISBN.
- [13] B. DeMarco and D. S. Jin, Onset of fermi-degeneracy in a trapped atomic gas, Science 285 (1999), 1703, DOI.
- [14] B. DeMarco, S. B. Papp, and D. S. Jin, Pauli blocking of collisions in a quantum degenerate atomic Fermi gas, Phys. Rev. Lett. 86 (2001), 5409, DOI.

- [15] R. J. Dodd, M. Edwards, and C. W. Clark, Two-gas description of dilute Bose-Einstein condensates at finite temperature, J. Phys. B: At. Mol. Opt. Phys. 32 (1999), 4107, DOI.
- [16] A. Einstein, Quantentheorie des einatomigen idealen gases, S. B. Kgl. Preuss. Akad. Wiss. 35 (1924).
- [17] J. R. Ensher, D. S. Jin, M. R. Matthews, C. E. Wieman, and E. A. Cornell, Bose-Einstein condensation in a dilute gas: Measurement of energy and ground-state occupation, Phys. Rev. Lett. 77 (1996), 4984, .
- [18] DOIV. S. Bagnato and D. Kleppner, Bose-Einstein condensation in lowdimensional traps, Phys. Rev. A 44 (1991), 7439, .
- [19] S. Giovanazzi, A. Görlitz, and T. Pfau, Tuning the dipolar interaction in quantum gases, Phys. Rev. Lett. 89 (2002), 130401, .
- [20] B. Goss-Levi, Ultra-cold fermionic atoms team up as molecules: Can they form cooper pairs as well, Phys. Today (2004), .
- [21] M. Greiner, C. A. Regal, C. Ticknor, J. L. Bohn, and D. S. Jin, Detection of spatial correlations in an ultracold gas of fermions, Phys. Rev. Lett. 92 (2004), 150405, .
- [22] S. Grossmann and M. Holthaus, On Bose-Einstein condensation in harmonic traps, Phys. Lett. A 208 (1995), 188, .
- [23] S. Gupta, Z. Hadzibabic, M. W. Zwierlein, B. J. Verhaar, and W. Ketterle, Radio-frequency spectroscopy of ultracold fermions, Sciencexpress (2003), 1, .
- [24] Z. Hadzibabic, S. Gupta, C. A. Stan, C. H. Schunck, M. W. Zwierlein, K. Dieckmann, and W. Ketterle, *Fiftyfold improvement in the number of quantum degenerate fermionic atoms*, Phys. Rev. Lett. **91** (2003), 160401, .
- [25] D. J. Han, R. H. Wynar, Ph. W. Courteille, and D. J. Heinzen, Bose-Einstein condensation of large numbers of atoms in a magnetic time-averaged orbiting potential trap, Phys. Rev. A 57 (1998), R4114.
- [26] C. Herzog and M. Olshanii, Trapped bose gas: The canonical versus grand canonical statistics, Phys. Rev. A 55 (1997), 3254, .
- [27] Tin-Lun Ho and E. J. Mueller, High temperature expansion applied to fermions near Feshbach resonance, Phys. Rev. Lett. 92 (2004), 160404, .
- [28] M. Houbiers, H. T. C. Stoof, W. I. McAlexander, and R. G. Hulet, *Elastic and inelastic collisions of li-6 atoms in magnetic and optical traps*, Phys. Rev. A 57 (1998), R1497, .
- [29] K. Huang, *Statistical mechanics*, John Wiley and Sons, 1987, ISBN.
- [30] E. T. Jaynes, The gibbs paradox, (1992), 1–22, .

- [31] W. Ketterle and N. J. Van Druten, Evaporative cooling of trapped atoms, Adv. At. Mol. Opt. Phys. 37 (1996), 181, .
- [32] K. Kirsten and D. J. Toms, Bose-Einstein condensation of atomic gases in a general harmonic-oscillator confining potential trap, Phys. Rev. A 54 (1996), 4188.
- [33] L. D. Landau, Butterworth-Heinemann, 1937, ISBN.
- [34] G. T. Landi, 2019,  $\odot$ Lecture notes.
- [35] Leybold, Fundamentals of vacuum technology, vol. 00.200.02, Part No. 199 90, Leybold, 2016, .
- [36] Mingzhe Li, Zijun Yan, Jincan Chen, Lixuan Chen, and Chuanhong Chen, Thermodynamic properties of an ideal Fermi gas in an external potential with  $U = br^t$ in any dimensional space, Phys. Rev. A **58** (1998), 1445, .
- [37] F. London, On the Bose-Einstein condensation, Nature 54 (1938), 947.
- [38] R. Napolitano, J. De Luca, V. S. Bagnato, and G. C. Marques, Effect of finite numbers in the Bose-Einstein condensation of a trapped gas, Phys. Rev. A 55 (1997), R3954, .
- [39] N. Nygaard and K. Mølmer, Component separation in harmonically trapped boson-fermion mixtures, Phys. Rev. A 59 (1999), 2974, .
- [40] K. M. OHara, S. R. Granade, M. E. Gehm, T. A. Savard, S. Bali, C. Freed, and J. E. Thomas, Ultrastable co<sub>2</sub> laser trapping of lithium fermions, Phys. Rev. Lett. 82 (1999), 4204.
- [41] K. M. OHara, S. L. Hemmer, M. E. Gehm, S. R. Granade, and J. E. Thomas, Observation of a strongly interacting degenerate Fermi gas of atoms, Science 298 (2002), 2179, .
- [42] D. S. Petrov, Three-boson problem near a narrow Feshbach resonance, Phys. Rev. Lett. 93 (2004), 143201, .
- [43] C. A. Regal, C. Ticknor, J. L. Bohn, and D. S. Jin, Tuning p-wave interactions in an ultracold Fermi gas of atoms, Phys. Rev. Lett. 90 (2003), 053201, .
- [44] A. G. Truscott, K. E. Strecker, W., I. McAlexander, Guthrie, B. Partridge, and R. G. Hulet, Observation of Fermi pressure in a gas of trapped atoms, Science 291 (2001), 2570, .
- [45] J. Walraven, Quantum gases, unpublished, Amsterdam, 2019,  $\odot$ .
- [46] Ziyun Yan, Bose-Einstein condensation of a trapped gas in n dimensions, Phys. Rev. A 59 (1999), 4657, .
- [47] J. Yarwood, *High vacuum technique*, Chapman and Hall, 4th edition, 1967, ISBN.

# Index

activity coefficient, 85, 90 activity of a component, 85 adiabatic process, 34 adiabaticity coefficient, 35 affinity reaction, 103 Avogadro Amedeo, 2 Berti Gasparo, 74 black-body radiation, 154 Boltzmann Ludwig, 119 Boltzmann distribution, 125, 133 Boltzmann gas, 168 Bose Satyendranath, 136 Bose function, 152 Bose-Einstein distribution, 145 boson, 177 Boyle Robert, 4 Brown Robert, 2 Brownian, 2 canonical ensemble, 29, 149 Carnot Nicolas Léonard Sadi, 42 Carnot cycle, 42 Celsius Anders. 4 chemical potential, 60 chemical reaction, 102 Clément Nicolas, 40 Clapeyron Benoît Paul Émile, 70 Clausius Rudolf Julius Emanuel, 70 Clausius-Clapevron equation, 70, 76 composite particle, 177 compressibility, 30 contact potential, 180

Dalton John. 2. 85 Dalton's law, 85 Debye Peter Joseph William, 128 Debye law, 128 Debye length, 110 Debye model, 128 Debye temperature, 128 Debye-Hückel equation, 111 Debye-Hückel length, 111 degenerate Fermi gas, 167 density-of-states, 140 Desormes Charles-Bernard, 40 detailed balance, 134 Diesel Rudolf Christian Carl, 38 Diesel cycle, 38, 52 Dieterici Conrad, 56 dissipation, 24 Duhem Pierre Maurice Marie, 78 Dulong Pierre Louis, 126 Dulong-Petit law, 126 Ehrenfest classification, 107 energy, 28 ensemble equivalence, 147 enthalpy, 28 entropy, 23, 25 equation of state caloric, 193 thermal, 193 equipartition theorem, 6, 174 exit work, 180 extensive variable, 21 Fahrenheit Daniel Gabriel, 4 Fermi energy, 167 Fermi function, 152 Fermi gas model, 154

## INDEX

Fermi-Dirac distribution, 145 fermion, 177 fugacity, 87, 152 gas constant universal, 5 Gay-Lussac Louis Joseph, 4 Gibbs, 193 Josiah Willard, 119 Gibbs free energy, 29 Gibbs paradox, 136, 187 Gibbs-Duhem equation, 61, 78 grand canonical ensemble, 150 heat capacity, 8, 30, 161 heat engine, 42heat exchange, 20 heat pump, 42Helmholtz free energy, 29 hole heating, 179 intensive variable, 20 internal energy, 23 isentropic, 35 Ising model, 125 isobaric process, 36 isochoric process, 36 isothermal, 36 Johnson noise, 6 Joule James Prescott, 12 Joule-Thomson effect, 45, 57 Kelvin William Thomson, 4 lambda point, 161 Landau classification, 107 Landau grand canonical potential, 61 latent heat, 8, 70 Lavoisier Antoine-Laurent, 102 Legendre transform, 28 liquid-vapor transition, 108 Luttinger liquid, 179

Mariotte

Edme, 4 Maxwell relation, 27 Maxwell-Boltzmann distribution, 129 mechanical work, 20 microcanonical ensemble, 63, 133, 184 molal property partial, 79 Montgolfier Joseph Michel and Jacques Etienne, 2optical density, 177 osmosis, 89 osmotic pressure, 90 Otto Nikolaus August, 38 Otto cycle, 38, 52 partial pressure, 85 partition function, 124 Pauli blocking, 178 Pauli exlusion principle, 178 Petit Alexis Thérèse, 126 phase diagram, 1 phase transition, 65 Ehrenfest classification, 107 Landau classification, 107 phonon, 127 phonons, 128 plasma, 110 Poisson equation, 110 process variable, 20 quantization of phase space, 133 quantum statistics, 134 real gas, 44 refrigeration, 42 release energy, 161 reservoir, 62 Riemann zeta-function, 153, 183 Ruechardt Eduardt, 41 Sackur-Tetrode equation, 193

Sackur-Tetrode formula, 37, 165

solid-liquid transition, 108 solution, 81 ideal, 86 real, 86 solutions regular, 88 Sommerfeld expansion, 184 specific heat, 8 spin-charge separation, 179 state equation, 20 state functions, 19 Stirling James, 183 Stirling's formula, 123, 183 stress coefficient, 30 sublimation pump, 91 temperature absolute zero, 26 thermal de Broglie wavelength, 152 thermal expansion coefficient, 30 thermodynamic ensembles, 63 thermodynamic limit, 142 thermodynamic potential, 29 thermodynamic potentials, 27 thermoionic emission, 180 thermometer, 3 Thomson William, 45 triple point, 72 univariant reacting systems, 102 van't Hoff, 91

## Watt

James, 2